



# **\*dedolight**

# Dedolight - a story of dedication and success

The first Dedolight was built in 1984 with the original concept evolving out of my experiences as a Director of Photography since 1963.

The revolutionary optical principle of the dual lens concept, for which we have received several patents, proved so successful, that by 1990 the Dedolight had established itself as a well known standard in the international film community, earning the Technical Achievement Award from the Oscar Committee of the Academy of Motion Picture Arts and Sciences.

For many years we built only one version and size, and still, it became the single best selling lighting instrument for professional motion picture, television, still photography, and architectural uses worldwide.

By the year 2000, we introduced larger sizes of lights in both daylight and tungsten... the Series 400. These lights, while incorporating both a patented triple zoom focus, and our new patented double aspheric technology, also allow new technological advances to further enhance light output, focusing range, light distribution and color distribution while maintaining the classic Dedolight character.

# Four of the highest awards in the industry

After receiving the first award from the Oscar Committee in 1990 for the classic Dedolight, the Dedolight design team was presented with the Cinec Award in 2002, and a Scientific and Engineering Award from the Oscar Committee of the Academy of Motion Picture Arts and Sciences in 2003 for the Series 400 lights.

2003, a landmark year, also brought the Dedolight team recognition from the Academy of Television Arts and Sciences, with an esteemed Emmy Award.

This year also saw the introduction of a new generation of the classic Dedolight when we developed a way to incorporate both the qualities of the new generation "double aspheric system" and the added focusing motion into the classic Dedolight.

From the beginning, we have never stopped trying to improve our Dedolights, and have relentlessly pursued innovative optical principles and concepts designed to further improve our professional lighting instruments, and it doesn't end here - it continues to be a dayto-day ingredient of our continued dedication and enthusiasm.

Alebo Wijer

# TWO FACES OF LIGHT



## The two faces of light

Since many lighting situations demand both direct light as well as gentle wrap around soft light, we also build light sources which are dual purpose and may be converted from powerful direct light to a soft light source... the Dedopar. Dual purpose instruments demand some element of compromise, this led to our philosophy of building totally dedicated lighting instruments:

- Precise focusing instruments with a distinctly defined beam character yet very smooth and even light distribution within the beam
- Dedicated single purpose soft light sources, that are best suited for the task without compromise
- Now offering the image creator both faces of light

Dedolight

... dedicated to the art of lighting

-4-

# TABLE OF CONTENTS

## Table of Contents

Introduction		3
The many uses of Dedolight Feature Films and TV Drama Commercials Special Effects Documentary Mobile crews Architectural Photography Product and Portrait Photography Museum Lighting Scientific and Industrial		6 7 7 8 8 8 9 10 10
Dedolight Technology		11
		17 26 27
Series 200	*	30
Power Supplies 2 Battery Belts and Packs 2 Camera Light 2 Lamps 2 Accessories 2 Filters 2 Reflectors/Diffusers 2 Imaging 2	212 213 213 213 213 213 214 214 214 214 214 214 214 214 214 214	<ol> <li>33</li> <li>38</li> <li>41</li> <li>43</li> <li>44</li> <li>45</li> <li>46</li> <li>47</li> <li>48</li> <li>53</li> </ol>
Dedocool	*	55
Equipment Cases	*	56
Dedolight Kits 🛛 🕌 💥 🕅	K	60
Soft Box Options		88
Photometrics		90
index by Product Code		96
Photo Credits		97



⋇



Catalog #4/2005

**Dedolight** and **aspherics**<sup>2</sup> are registered trademarks of Dedotec Optronische und Mechanische Systeme GmbH.

All other trademarks are the property of their respective companies. We reserve the right to change, in whole or in part, prices, product specifications, products offered, terms and conditions of sale, and policies without notice. A complete copy of the Dedolight warranty is available upon request.

©2005 Dedo Weigert Film GmbH. All Rights Reserved.

-5-

米

## Feature Films and TV Drama

General lighting in feature films has been a fantastic success for Dedolight. Although a number of feature films were lit exclusively with Dedolight, they are generally used to augment other conventional and fluorescent light sources.



Jürgen Jürges, DoP (Far away - so close, Funny Games, Venus Trap)

"For me, the system offers a wonderful opportunity to light distant, hard to reach parts of the set with great precision and without flattening the rest (remainder). I won't shoot without them."

This was one of the first compliments we received for our clean beam concept and no stray light.



Tom Stern, DoP (Mystic River, Million Dollar Baby)

"Every rose in 'American Beauty' was lit with a Dedolight. We would have been lost without it."

The larger Series 400 lights have also established their role in general lighting for feature films. When creating highly defined lighting effects, these lights offer unequaled qualities.



Julio Macat, ASC (Home Alone I-III, The Nutty Professor, Wedding Crashers)

"We were trying to create several hot spots on a table in a conference room with a very low ceiling that would up light and light the actors. I was really impressed by the amount of light the Dedolights put out and the quality was...wonderful."

Many top directors of photography have made both the classic and Series 400 Dedolight a standard part of their tools.



Dante Spinotti, AIC, ASC (Heat, The Insider, Red Dragon, Pinocchio)

"The fact that I could easily control the light with the dimmer and the beam with the barn doors...made that light priceless."



Russell Carpenter, ASC (Titanic, Charlie's Angels I - II, True Lies)

"The Dedolight 400D is the missing link in my lighting arsenal."

The special character of the Dedolight escapes technical definition, but refers to the subtle uniqueness of the light created by these instruments.



Steven Poster, ASC (Stuart Little I-II, Donnie Darko, Daddy Day Care)

"On 'Donnie Darko' I used it to simulate a projector in a movie theatre."



"It cuts like a rapier in a swath of soft light."

Duncan Brown, DoP (You Rang My Lord, Tales from Hollywood, The Maitlands)



Roy Wagner, ASC (CSI: Crime Scene Investigation, Drop Zone)

"It's like working with an instrument...like a musical instrument. It's a wonderful painter's brush that's not just one type of brush. It's a multi valuable tool."

# Special Effects

Special effects for many top feature films were lit with Dedolight. Some exclusively, others with special requirements such as a high speed sequence in 'Armageddon'.



Doug Trumbull (2001 A Space Odyssey, Blade Runner, Close Encounters of the Third Kind)

"For the 'Back to the Future' OMNIMAX ride, Dedolights were the answer. We developed an entirely natural look by breaking our key down into many individual beams. I'll never shoot without them."

Several Dedolights may be used to create the impression of

rays emanating from a single hidden source. The use of parallel

fact that the sun is placed directly outside the studio window.

beams creates the impression of a far away light source. Conventional single sources would noticeably give away the

## Commercials

When shooting commercials great care is taken to make products, cosmetics or food look the most attractive. Here, both classic and Series 400 Dedolights have become a standard for lighting defined and at the same time subtle effects.

The Imager projection attachment provides unsurpassed precision for highlights, reflexes and incredibly small accents.

The Series 400 lights are also used to light women's closeups, with no added diffusion - a compliment to the silky smooth light distribution within the beam.



Stuart Harris, Commercials

"The quality of this light really has to be seen to be believed. An essential part of my lighting equipment especially for glamour."



Dave Hardberger, Special FX (Lord of the Rings I & III, League of Extraordinary Gentlemen)

"They're extremely controllable, they have the intensity and they're also really small so you can hide them behind a lot of things and still do a camera move. I'm very happy with them, very good!"



Nigel Stone, Special FX (Harry Potter I-IV, Phantom of the Opera, Charlie and the Chocolate Factory)

"I have been an admirer of Dedolight since they were first available in the UK and I would not like to go into a VFX shoot without being able to call on them."



## **Special Effects**



Peter Parks Gordon E. Sawyer Award (A.M.P.A.S.) for lifetime achievement (Solar Crisis, Superman, Bugs!, The Fountain)

"I can truthfully say that without the Dedocools, the optical advances that I pioneered in both 2-D and 3-D would not have been possible."

# Mobile Crews

In many countries, the light weight Dedolight soft case kits have become the standard for mobile crews. Dedolight systems offer many choices, from basic interview to subtle artistic lighting even under extreme time constraints.



Jonathan Harrison (Cameraman)

"The control, versatility, dependability and light output of the Dedolight are still unsurpassed. The only downside is that it's addictive."

## Documentary

Dedolights have also found their place in documentary applications. Versatile, compact, rugged, lightweight multi-fixture packages with several power options allow a highly differentiated way of lighting. Super quick set ups under short time constraints as well as wonderful nuances of subtle lighting have left the Dedolight mark on these applications.

Duri Mayer (Icewalk-Adventure North Pole, Sturmflut)

"In 'Project Icesail', three Dedolights were affixed to the masthead of a sailing ship, mounted in March and derigged in September. The two 150W Dedolights still functioned on the very last day and we never had to change a bulb. Compliments!"



Tom Zannes (Descent Into the Black Hole, Marathon of the Sands, National Geographic)

"We found formations that were in distant hard to reach areas of the cave that we couldn't put light in with a normal unit. We had to shoot everything with batteries so we had to be very efficient. The Dedolight really increased our capabilities in the cave."

# Architectural Photography

Several photographers have used Dedolights to light large churches and cathedrals as Dedolights are easily hidden within the shot and allow differentiated lighting which creates a sense of depth, structure and mood beyond the pure portrayal.

Michel Escourbiac's photographic works are published in books about cathedrals.

"For all of this work, I have used Dedolights. I need very focusable, pointed light sources. Fortunately, Dedolights are powerful over a long distance and I have used them at distances up to 70 m (200 ft.) to bring out the materials, the colors, the gold..." **Michel Escourbiac** 



-8-

# Product and Portrait Photography

Dedolights are often used in portrait photography to create a "Hollywood" style of portrait lighting. Direct, soft, gentle and moody styles may be achieved.

Dedolights are indispensable for product photography. The classic Dedolight as well as the Series 400, in conjunction with the imager (projection attachment) allow the creation of the finest, most precise, highly tuned accents, which cannot easily be recreated in Photoshop. On a high class product shot you may easily find twelve to fifteen Dedolights to highlight details, create subtle reflexes and convey the feeling of structures and plasticity. Some photographers go beyond the classic product approach and use the creative potential of the Dedolight to make lights a visible part of the image composition.



Marek Czarnecki (Awarded the British OSKAR statuette in the category of Advertising and Illustrative photography)

"The creative possibilities of the Dedolights have changed my approach to photography. I have discovered a new world of images and the creative tools that I now possess have become a challenge for my future work."





Charles Masters

"The control of the light cannot be compared to other systems"



Ahmet Ertug

"I used Dedolights to obtain a superb result in achieving a very controlled mood of mysticism."



Illuminating the delicate shapes of a sculpture or lighting an oil painting, one could easily choose the traditional approach of cross lighting with conventional sources thus losing the charm of the surfaces structure. Dedolight allows an unbalanced lighting approach, making the structures of a painting visible, whilst giving subtle modeling to the surface and totally evening out differences of exposure when used with the new Dedolight graduated grey filters.

## Product and Portrait Photography

Car photography is usually done with huge soft light sources. It's a remarkable exception when some of the most successful car photography is done with a multitude of Dedolights, painting details and reflexes one by one.



Taly Noy (East Side Studios, England, Car Photography)

"This lighting system offers almost surgical precision to the professional photographer, eliminating time wasting trials and imbalance of light, whatever the subject."



# **Museum Lighting**


Dedolights illuminate paintings, sculptures and other art objects in many museums around the world. The unprecedented qualities of Dedolights provide precision lighting in many variations. Defined illumination guides the visitors' attention with a choice of levels from subtle enhancement of detail or noticeable and distinct accent to dramatic presentation. No other lighting instruments offer UV values as low as Dedolights (with UV filter option) which aids the conservators' task in preserving valuable and delicate objects. See architectural catalog.



# Scientific and Industrial Lighting

Dedocool lights provide extremely high light intensities for use with high speed film and video but without the soaring heat normally associated with high intensity lighting instruments. Also used for motion analysis, special effects in films and many other scientific fields.





-11-

## Low Voltage Lamps

## Using low voltage lamps:

- Produce up to 40 lumens per watt (versus 20-25 lumens per watt of high voltage halogen lamps), further contributing to the enhanced light output
- Provide tremendous savings in operating cost due to their very low price and long life
- Much less susceptible to premature lamp failure due to shock and vibration, allowing their use in rough applications where line voltage lamps may fail instantly

## Adding to the economic benefits:

- The Dedolight DLH4 light heads may be used in rain, snow and although not recommended, have been demonstrated while totally immersed in water
- These lights may be used with our wide choice of AC power supplies and batteries



## The Lenses

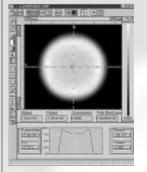
Four years of optical research and development led us to further improvements in professional lighting. The resulting patent introduces a relation computed double aspheric system. This development offers solutions to two problems.

# aspherics<sup>2</sup>

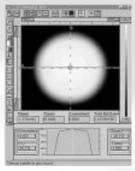


Traditional studio lights show light distribution with hot spots or in some focusing positions "hot shoulders" (brighter rims with darker centers).

The Dedolight double aspheric system offers edge to edge, perfectly even and smooth light distribution in all focus positions.

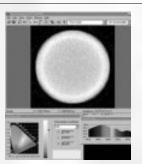


Light distribution of a traditional source



Discharge lamps do not have homogenous color properties, which often lead to bluish rims in some focus positions.


Our patented double aspheric system provides significant improvement in the color distribution across the entire lit field.



Color distribution of a traditional source



Light distribution of a



Color distribution of a double aspheric Dedolight

## The Mechanics

An additional patent introduced the added movement of the second lens in relation to the lamp and reflector all being controlled by one focusing knob. This technology was first used in the Dedolight Series 400 as a triple zoom focus.

- 20:1 variation of intensity from spot to flood Series 400
- 25:1 variation of intensity from spot to flood Aspherics<sup>2</sup>

## Motion 1

From flood to super flood Lamp and mirror move closer to the second lens

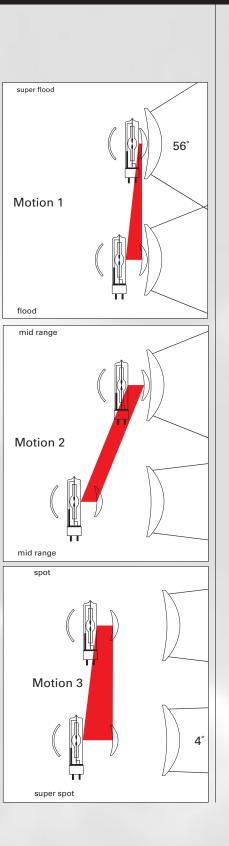
## Motion 2

Mid range Lamp, mirror and second lens move in equidistant unison


## Motion 3

Spot to super spot Second lens stops while the lamp and mirror continue their travel

No traditional Fresnel even comes close.



-14-



## **UV** Radiation

UV radiation is produced by many light sources. UV-C, the shortest wavelength, is the most hazardous type of radiation, and although natural sunlight contains a great deal of UV-C, this is fortunately filtered out by the ozone layer. Using artificial daylight sources like metal halogen (HMI), we're also subject to dangerous levels of this type of UV. No metal halogen light source should ever be used for direct lighting of people or sensitive objects without some form of protection.

A degree of protection may be provided by additives to the glass during manufacture or by utilizing special UV absorbing glass. This type of filtering may produce a color shift and loss of light, and still won't entirely cut out UV.

We have been successful in developing a filter coating which effectively cuts UV-A, UV-B and UV-C radiation below 405nm. This coating is deposited on the inner side of the front lens and does not affect the visible light, color rendition or transmission. The UV emission of our daylight sources (DLH400D and DLH200D) is approximately 1/20th (5%) of the UV emission of comparable light sources.

On our 400/575W and 200W daylight soft lights we utilize a doted quartz glass tube which effectively lowers UV values giving significant advantages over similar light sources. Our Series 200 lamps are manufactured with a UV stop envelope which does not lower UV values beyond our coating, but may be regarded as a backup safety.

The UV content from halogen light sources is regarded as less harmful to people lighting but will still affect sensitive objects such as textiles, paintings and photographs. We offer an optional UV protection which is commonly used in museum lighting. Our special dichroic filter technology offers the lowest UV values in the professional lighting world.



## The Imager Projection Attachment

Building highly perfected optics for Dedolight light heads, allowed us to design imaging attachments with matching optics for unprecedented precision, quality of image and light/shadow shapes.

- High light efficiency due to matched optics
- Perfect contrast rendition
- Very low distortion
- No color fringing (as displayed by practically every traditional profiler)
- No halation which on other instruments often impairs the shadow edge rendition or affects overall contrast
- Interchangeable lenses from wide angle to telephoto and zoom

- For the Series 400 we've designed several unique projection lenses which provide extreme light transmission and remarkable qualities
- Wide variety of accessories:
  - Framing shutters
  - Iris
  - Gobo holder (steel and glass)
  - Slide projection with heat reducing filter and forced air cooling
  - Optional image plane adjustment to correct focus shifts in off axis projections
  - Gobo rotator

Note: Dedolight heads and Imager projection attachments are designed with a matching optical system to optimize light output and distribution. Our Imagers are occasionally used on light heads of other manufacturers. Although possible, efficiency will be drastically reduced.

# DEDOLIGHT SERIES 400



## The Dedolight 400 Series

When the larger Series 400 lights were designed, we borrowed the dual lens concept from the small classic Dedolight. This alone did not prove good enough for the high standards set for this series. We wanted the focusing range that had set apart the classic Dedolight system from other lights. We also wanted a distinct clean beam with no stray light for lighting with utmost precision. Within the beam, we also wanted to eliminate hot spots that are typical of other lights. At the same time, it was important to eliminate the color distribution problems that usually plague HMI light sources.

It took four years of intensive optical research to solve these problems. The seemingly endless series of computer simulations and prototypes resulted not only in several new patents protecting this new level of technology, but also provides the discerning professional with three outstanding precision tools. The new triple zoom focus and relation computed double aspheric system is common to the:

- Dedolight DLH400D 575/400 watt daylight HMI version
- Dedolight DLH650 650 watt halogen light
- Dedolight DLH436 400 watt low voltage halogen light

In the professional community, these innovations found enthusiastic response and received the 2003 Scientific and Engineering Award from the Oscar committee and the Emmy statuette from the Academy of Television Arts and Sciences.

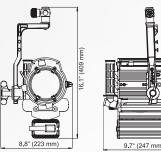


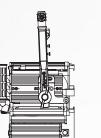
# **DLH400D Daylight Light Head**

A fixture for single ended 400 watt HMI metal halogen lamps. Can be operated at 575 watts with the same lamp when used in conjunction with the Dedolight DEB400D electronic ballast. Matches optical design of the DP400 projection attachment for flawless performance.

## Technical Data: DLH400D

Focus Angle:	50° - 4.5°
Focus Intensity:	1:17
Focus Scale:	Indicates current angle of beam
Weight:	4400 g (9.7 lb.)
Lamp:	DL400HRB 400W single ended, Hot
	Restrike
Cable length:	7m (23')
Mounting:	16mm (5/8") receptacle and
	28mm (1-1/8") stud
Safety:	Safety switch prevents operation when
	access door is open
UV:	Extremely low UV emission
ON/OFF:	On/Off pushbuttons located on both
	head and ballast for ease of operation





# **DEB400D Flicker Free Ballast**

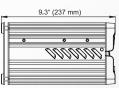
Utilizing the latest technology, the DEB400D electronic flicker free ballast was designed to power the Dedolight 400D, the Dedopar and the Dedolight 400S. Light weight yet rugged, small yet powerful with every conceivable feature you would want.

- Dimmable
- Boost position for added light output (575 watt)
- ٠ Active power factor correction •
- Auto start mode on request

#### Technical Data: DEB400D

Weight:	3400 g (7.5 lb.)
Wattage:	400W/575W
Input voltage:	Automatic sensing 90 - 260VAC
Mounting:	May be attached to light stand using
	DEB400H mounting bracket (not included)
Safety:	Over voltage, overload, overheat and short
	circuit protection
Indicators:	Three LED status indicators (ready, lamp,
	heat)
Dimming range:	40%





-18-

業

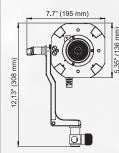



# **DLH400S Daylight Soft Light**

A dedicated 400/575W soft light. Works with an amazing variety of soft boxes: Dedoflex, Photoflex and Chimera. Two times the light output when compared to any soft box mounted to a Fresnel fixture. Perfectly even light distribution. Works with the proven Dedolight DEB400D ballast (same ballast as for DLH400D focusing daylight fixture). Integrated speed ring for Dedoflex medium and Octodome. For compatibility with soft boxes/domes of other manufacturers see page 88.

## Technical Data: DLH400S

Weight:	1575 g (3.4 lb.)
Lamp:	DL400HR 400W single ended, Hot
	Restrike
Cable Length:	7 m (23')
Mounting:	16 mm (5/8") receptacle and
	28 mm (1-1/8") stud
Safety:	Auto cut-off when protective tube
	missing or damaged
UV:	Protective quartz glass tube with UV-cu
	function







# **DSBOCT Dedoflex Octodome**

The Dedoflex Octodome features a huge diffuser area ( $\emptyset$  150 cm, 5') producing a beautiful, wrap around, soft light. Works with both the DLH400S daylight and the DLH1000SPLUS tungsten halogen soft light.

The Dedoflex Octodome is extremely flat - only 40.5 cm (16") deep making it ideal for confined spaces.

The light output has to be seen to be believed and the light quality is absolutely stunning!

## DSCOCT - Octodome Kit

Comes in a sturdy soft case which holds either or both soft light heads, ballast, cables and a lighting stand.

See page 65 for detail.

## Technical Data:

DSBOCT

Size:

Weight:

Assembled: 150 cm x 150 cm x 40,5 cm (5' x 5' x 1.3') Collapsed: 85 cm x 20 cm x 10 cm (2.7' x 7.8" x 3.9") 1500 g (3.3 lb.)







# **DLH1000S Tungsten Soft Light**

A dedicated single function halogen soft light, exclusively for use with many styles and sizes of soft boxes.

The lamp, which is placed in the focal center of the soft box produces a perfectly lit surface. In comparison to a soft box attachment mounted to a Fresnel fixture, it provides double the light efficiency with no hot spots. Readily available halogen lamps from 500 - 1000W may be used in this light fixture. The DLH1000S can be a stand alone light or a companion to the classic tungsten Dedolight and Series 400 focusing halogen heads.

A protective quartz glass tube is easily removable for quick lamp change. Many styles and sizes of soft boxes may be used with the integrated speed ring.

Adapts in seconds and without tools to an amazing variety of soft boxes by the function of the innovative variable size speed ring. The diameter is changed by extending the rod receptacles for the soft box in four steps:

130mm (5 1/8"), 150mm (6"), 170mm (6 2/3") or 190mm (7 1/2").

## Technical Data: DLH1000S

Weight:	800 g (1.8 lb.)
Lamp:	See lamp table
Cable length:	7 m (23')
Mounting:	16 mm (5/8") two axis receptacle
Safety:	Protective glass tube
ON/OFF:	Switch on light head
Fuse:	230V - 6.3 A, 120V - 10 A
Socket:	GX9.5

Lamp Choices for Dedolight DLH1000S Tungsten soft light

ANSI	V	W	К	Average Lifetime(h)	lumen
FEL	120	1000	3200	300	27500
EHG	120	750	3000	2000	15000
EHF	120	750	3200	300	20000
EHD	120	500	2900	2000	10000
EHC	120	500	3150	500	12700
FEP	240	1000	3200	300	25000
FEP	230	1000	3200	300	25000
HX800	230	800	3200	250	20000
HX800	240	800	3200	250	20000
GKV	230	600	3200	250	14000
GKV	240	600	3200	250	14000



# **DLH1000SPLUS Tungsten Soft Light**

The DLH1000SPLUS is a 1000W halogen soft light similar to the DLH1000S but fitted with a larger mounting yoke which allows the use of larger soft boxes. Features eight receptacles to accept the Dedoflex octodome.

This light is ideal for drama productions or large sets requiring a broad soft source.

The DLH1000SPLUS can be used as the tungsten companion to the DLH400S daylight version.

When a smaller size or packaging is required, please see  $\mathsf{DLH1000S}.$ 

1200 g (2.6 lb.)

## Technical Data:

## DLH1000SPLUS

Weight: Lamp: Cable length: Mounting: Safety: ON/OFF: Fuse: Socket:

see lamp table 7 m (23') 16 mm (5/8") two axis receptacle Protective glass tube Switch on light head 230V - 6.3 A, 120V - 10 A GX9.5

## **Dedoflex Soft Boxes**

All Dedolight soft lights are dedicated, single purpose lights (with the exception of the Dedopar system).

Our soft lights place the actual light source in the focal center of the soft box, optimizing output and providing even light distribution on the diffuser with no hot spots.

	DSBSXS	Dedoflex Mini Softbox silver, 30 x 30 cm (12 x 12"), depth 23 cm (9")
	DSBSS	Dedoflex Silver Dome, small 41 x 56 cm (16 x 22 "), depth 33 cm (13")
	DSBWS	Dedoflex White Dome, small 41 x 56 cm (16 x 22 "), depth 33 cm (13")
t	DSBSM	Dedoflex Silver Dome, medium 61 x 81 cm (24 x 32"), depth 43 cm (17")
5	DSBWM	Dedoflex White Dome, medium 61 x 81 cm (24 x 32"), depth 43 cm (17")
ו 5	ACGRIDS	Grid small (fits small silver dome, limits angle to 40°)
	ACGRIDM	Grid medium (fits medium silver dome, limits angle to 40°)
n	DSBOCT	Octodome 150 cm (5') diameter, only 40.5 cm (16") deep Weight: 1500 g (3.3 lb.)

	DSH1x150	DLH1X300	DLH4x140	DLH1000S	DLH1000S+	DLH200S	DLH400S	PARSOFT
gen	•	٠	•	•	•	•		
ight						•	•	•

mini	•	•						
small silver	•	•	•	•	•	•	٠	
small white		•		٠	•	•	•	
medium silver	•	•	•	•	•	•	•	•
medium white		•		•	•	•	•	٠
octodome					•		•	•

Halo

Dayli

米



# **Dedopar Daylight**

The Dedopar is a 575/400W PAR light head which operates with the Dedolight DEB400D electronic ballast.

The light head is fitted with push buttons so that it can be started from the light head as well as from the ballast (similar to the operation of the Dedolight DLH400D light head).

The Dedopar can be used in two different configurations.

# I. As a PAR light

The PAR light version shows high light efficiency due to good reflector design and a focusing control. The light head without a diffusion lens will give you high light output, but you will experience fairly useable light distribution only in one focusing position for any given distance. As with other par lights, the beam can be modified with the use of three interchangeable lenses.

# II. Direct/soft

The front part (reflector) of the Dedopar can be replaced with the direct/soft attachment. This attachment is fitted with a quartz glass tube which serves as a very efficient UV-cut filter. A safety switch is included, which will shut down the light if the protective glass filter tube is missing or damaged.

The removable speed ring accepts Dedoflex small and medium silver and white domes and many Chimera and Photoflex soft boxes. An eight hole speed ring for the Dedoflex Octodome is also available.

The Dedopar can be configured in one single carrying case, which houses the standard DEB400D Dedolight ballast, the Dedopar light with a reflector, the direct/soft attachment, a barn door and various spread lenses.

# series 400






# Technical Data: Dedopar

Weight:	DPAR - 2900 g (6.4 lb.)
	DPAR-0 - 2000 g (4.4 lb.)
Lamp:	DL400HR 400W single ended, Hot
	Restrike
Cable length:	7m (23')
Mounting:	16mm (5/8") receptacle and
	28mm (1-1/8") stud
Safety:	Auto cut-off when protective tube is
	missing or damaged
UV:	Protective quartz glass tube with UV Cut
	function
ON/OFF:	On/Off pushbuttons located on both
	head and ballast for ease of operation

# Components

DPAR	Dedopar light head, including reflector
DPAR-S	Direct/soft attachment
DPAR-O	Dedopar light head, without reflector
	(if use is intended only with direct/soft attachment)
DLSR1-8	Dedolight speed ring (Ø 150 mm) for
	silver/white Dedoflex domes and
	Octodome
DPARBD	Barn door
DPARD1/2/3	Spread lenses (flood, spot, medium)
DEB400D	Electronic ballast (same as for Dedolight DLH400D)
DPOW 400D	Light head to ballast power cable
DCPAR	Transport case for Dedopar direct/soft
	attachment, lens set, barndoor
	and softbox
DL400HR	400W/575W Dedolight lamp (clear)







# **DLH650 Tungsten Light Head**

A mains operated light which can be used with a choice of 650W, 500W or 300W halogen lamps in 117V or 230V versions.

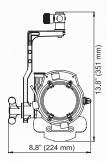
# DLH650PO Pole Operated Tungsten Light Head

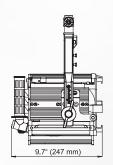
For hanging application in studios. Pan, tilt and focus are operated by pole.

All other features are identical with DLH650.

## Technical Data: DLH650P0


Focus Angle:	56° - 8°
Focus Intensity:	1:13
Focus Scale:	Indicates current angle of beam.
Weight:	4700 g (7.5 lb.)
Wattage:	300W, 500W, 650W
Voltage:	100V, 120V, 230V, 240V
Cable length:	5m, (16.4')
Mounting:	16mm (5/8") receptacle and 28 mm
	(1-1/8") stud
Tilt control:	Tilt pivot at center-of-gravity provides
	excellent balance
	Permanent friction and positive locking





Technical Data: DLH650

Focus Angle: 56° - 8° Focus Intensity: 1:13 Indicates current angle of beam. Focus Scale: Weight: 3400 g (7.5 lb.) 300W, 500W, 650W Wattage: Voltage: 100V, 120V, 230V, 240V Cable length: 5m, (16.4') Mounting: 16mm (5/8") receptacle and 28 mm (1-1/8") stud Tilt pivot at center-of-gravity provides Tilt control: excellent balance Permanent friction and positive locking



-24-





# DT36-1 Power Supply/Control Unit DLH436 Tungsten Light Head

The DT36-1 Power Supply/Control Unit powers one Dedolight DLH436 light head. Input voltage may be precisely set from 100 - 255VAC (in 5V steps) to precisely match local prevailing AC power. Three color temperatures may also be selected (3200K, 3400K or 3600K).

6200 g (13.7 lb.)

Input voltage control indicator Switchable output for color

temperature/intensity

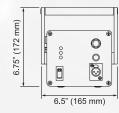
Fused input and output

100 - 255VAC

A low voltage fixture for 400W/36V halogen lamps. Unique light character. Total light output exceeds anything remotely close to the 436 in fixture size and operating characteristics. Needs to be operated with DT36-1 power supply/control unit.

## Technical Data: DLH36

Focus Angle:	56° - 5.5°
Focus Intensity:	1:16
Focus Scale:	Indicates current angle of beam
Weight:	3400 g (7.5 lb.)
Wattage:	400W
Voltage:	36V
Cable length:	8 m (26.2')
Mounting:	16 mm (5/8") receptacle and 28mm
	(1-1/8") stud
Tilt control:	Tilt pivot at center-of-gravity provides
	excellent balance
	Permanent friction and positive locking



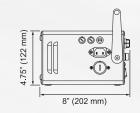
Technical Data: DT36-1

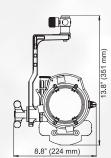
Output voltage: 1 x 36VAC


Weight:

Controls:

Input voltage:









-25-

# SERIES 400 ACCESSORIES



DBD400 - Barn door clips to hold gel filters.

DFH400 - Gel filter holder Constructed out of two metal frames which slide inside each other. Accepts any type of heat resistant gel filter. Size: 12.8 x 12.8 cm (5 x 5") Weight: 22 g (0.7 oz)

DGRADF400 - Graduated neutral gray glass filter with dichroic coating. Soft edge transition from clear glass to neutral gray, available in three densities. NDO3 (one stop), NDO6 (two stops), NDO9 (three stops). Great help in smoothening light distribution when lighting from an angle.

DLS400 - Light shield ring Prevents stray light from exiting light head when no filter accessory is used.



業



Each large leaf has two Weight: 150 g (5.3 oz)

# Weight: 96 g (3.4 oz.)

Weight: 43 g (1.5 oz.)

DTCF400 - Tungsten **Conversion Filter** Weight: 86 g (3 oz.)

DDCF400 - Daylight Conversion Filter Weight: 99 g (3.5 oz.)

DLSWI1000 - Inverter Allows powering the DEB 400D electronic ballast from a car battery or other 12 V DC source Weight: 6.5 kg (14.3 lb.) Size: 35 x 20.5 x 11 cm (13.8 x 8.1 x 4.3")

#### **Scrims**

DSCFS400 - Full scrim, single Light reduction of 25 % (1/2 stop)

DSCFD400 - Full scrim, double Light reduction 50 % (1 stop)

DSCS1/2-400 - Half scrim, single Covers only 1/2 of light exit. Reduces light for half angle of beam. 360° rotatable.

DSCD1/2-400 - Half scrim, double

DSCG400 - Graduated Scrim

DSCK400 - Scrim Kit Includes DSCF400, DSCD400, DSCS1/2-400, DSCD1/2-400

## Pouches

DSCP400 Pouch for scrims and filter holders.

#### DSCG400P

Pouch for scrims, filter holders and precut gel filters.

## Mounting

#### DEB400H

Mounting bracket for mounting DEB400D electronic ballast to lighting stand. Weight: 138 g (4.9 oz.)


## **DST400**

Dedolight stackable stand. Height: collapsed 110 cm (3.6'), max. 385 cm (12.6') Weight: 2.3 kg (5 lb.)

#### **DST400S**

Dedolight stackable stand. Small version fits Octodome soft case. Height: collapsed 87 cm (2.9'), max 250 cm (8.2') Weight: 1.3 kg (2.9 lb.)













# SERIES 400 IMAGER



•

.

# THE DEDOLIGHT SERIES 400 IMAGER

A modular optical system of unprecedented quality and versatility.

The Series 400 Imager has become a successful tool for demanding precision lighting. Not only ideal for special effects from large, high precision projections, but also perfect all the way down to tiny accents.

Whenever light and shadow patterns, or gobo projections with razor sharp edges are needed, the Series 400 Imager allows for perfect contrast, high resolution and high light efficiency. A unique image plane adjustment provides edgeto-edge sharp images even for off axis use.

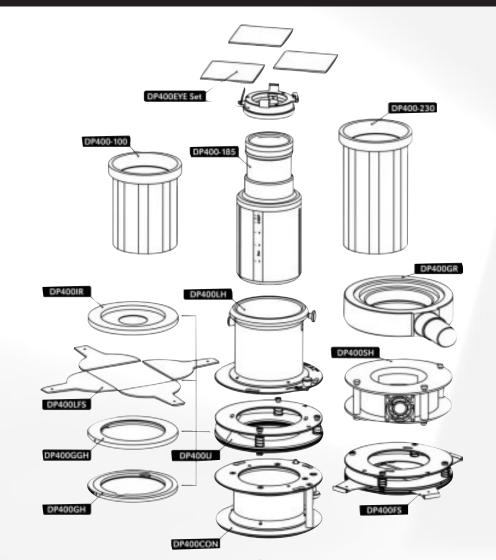
Whatever your creativity calls for, the Imager does it all without color fringing, distortion, or fuzzy resolution, all which often plague other systems.

- High precision image projection
  - Precise light and shadow shapes
  - Extremely sharp high resolution
- No color fringing, no halation
- Perfect contrast rendition





# SERIES 400 IMAGER



## The Imager 400

The DP400 projection attachment is a modular system enabling quick change and versatility. Two basic configurations are available, and due to the sophisticated modular system, additional components may be easily added according to the users application.

DP400KU - Imager set with universal receptacle Set consisting of: DP400CON DP400LH DP400185 DP400U

DP400KFS - Imager set with framing shutter assembly As described above, but with DP400FS, framing shutter module with four non removable, built-in framing shutter leaves in place of the DP400U, universal receptacle.

## **Set Components**

DP400CON - Condenser The standard back part of the projection attachment includes a two lens condenser system, one of which is an aspherical lens. An image plane adjustment control is provided so that projections from an off angle position may be focus corrected. Safety cable attachment point is also provided Weight: 704 g (1.5 lb.)

DP400U - Universal receptacle Accepts following optional

- accessories: •DP400GGH - Glass gobo holder
- •DP400GH Steel gobo holder
- •DP400LFS Loose shutter leaves (set of four) •DP400IR - Iris
- (18 leaves) Weight: 350 g (12.4 oz.)

DP400LFS - Framing shutter

loose leaf set Consisting of four framing



# SERIES 400 IMAGER

shutter leaves, which can be used on their own or together with a gobo holder to limit the image projection to a desired size. PLEASE NOTE:

If you want to use the framing shutter leaves only, we recommend the use of the DP400FS accessory which is a module with non-removable, built-in shutter leaves. Easier and smoother to use as leaves move on two layers without touching each other

Weight: 60 g (2.1 oz.)

**DP400FS** - Framing Shutter Assembly

The four non removable, built-in shutter leaves move in two planes allowing movement of one shutter leaf without moving other shutter leaves Weight: 155 g (5.4 oz.)

DP400FSF

Similar to DP400FS but with extra slot for gel filters (gel filter holder included) Weight: 410 g (14.5 oz.)

#### DP400FH

Extra filter holder for DP400FSF Weight: 22 g (0.7 oz.)

#### DP400IR - Iris

With 18 leaves Weight: 200 g (7 oz.)

**DP400GH** - Gobo holder Holds a single steel gobo, Size A, Ø 100 mm, image max. Ø 75 mm Weight: 85 g (3 oz.)

DP400GGH - Glass gobo holder To hold glass gobos, Size A, Ø 100 mm, image max. Ø 75 mm Weight: 100 g (3.5 oz.) **DP400EYE** - Eye filter set Complete with three polycarbonate filters. Eye filters soften shadow edge - not a diffusion filter Weight: 96 g (3.4 oz.)

**DP400LH** - Projection lens holder Weight: 378 g (13.3 oz.)

#### DP400-100

100 mm, f 1.6, high transmission projection lens six element, super high transmission construction, high resolution, low distortion Weight 1130 g (2.5 lb.)

#### DP400-185

185 mm, f 3.5, projection lens with barrel with focus scales on both sides of the barrel (marking in meters as well as in feet) Weight: 784 g (1.7 lb.)

#### DP400-230

230 mm, f 2.0, high transmission projection lens Weight: 2450 g (5.4 lb.)

**DP400SH** - Slide holder attachment For slides 6 x 6cm (2 1/4" x 2 1/4"). Attachment includes a high quality heatreflecting filter, fan and power supply. Lifetime of slide depends on type of Dedolight and lamp used.

When light source with maximum intensity is used, discoloration of slide may become noticeable after approx. 50 hrs. Weight: 634 g (1.4 oz.)

**DP400SHA** - Slide holder attachment Similar to DP400SH but with image plane adjustment (any direction) to maintain sharp focus for off axis projections up to approximately 45° or more (depends on focal length used) Weight: 580 g (1.3 lb.)

**DP4002GR** - Gobo rotator Gobo rotator for two steel gobos, rotation, concentric working in opposite directions. Including multispeed power supply 3 - 12V Weight: 740 g (1.6 lb.)

**DP4002GR+** - Gobo rotator Similar to DP4002GR but with built in fan and heat reflecting filter for use with two gel-printed effect gobos. With second power supply for fan 24 V Weight: 780 g (1.7 lb.)

**DP400G** - Standard steel gobo

More than 300 different shadow patterns available. Size A, Ø 100 mm, image max. Ø 75 mm

DP400GC - Custom-made steel gobo According to customer's artwork

**DP400GG** - Glass gobo Available in multicolor or single color, black and white. Custom-made glass gobos also available

For more information on gobos see page 50





## Four light sources in a family of two

- Precision focusing
- Smooth soft light
- Daylight
- Tungsten

Many lighting situations demand both focusing and soft light sources at the same time. At Dedolight, we feel strongly about designing and recommending totally dedicated light sources.

The focusing Dedolight 200D with patented double Aspherics<sup>2</sup> technology and zoom focus movement provides outstanding capabilities. The Dedolight 200S is a dedicated soft light and offers unique qualities for this type of light source.

Our light sources are capable of both daylight and tungsten operation. The 200D offers two methods of converting from daylight to tungsten. Drop in a dichroic tungsten conversion filter... quick, but loss in intensity. Install a tungsten balanced lamp... no loss in light output.

The 200S soft light converts from daylight to tungsten by changing the lamp. How is this possible?

The special tungsten ceramic lamp developed for the Dedolight system is driven by the same ballast as the daylight lamp. These tungsten lamps are high performance, have a high color rendition index (CRI 95), and use the same working voltage and flicker free frequency as our daylight lamps.

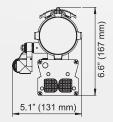


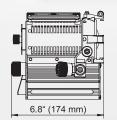
# **DLH200D Daylight/Tungsten Light Head**

The 200D employs our patented double Asperics<sup>2</sup> optical system in combination with a zoom focus system. Clearly defined "clean beam", no stray light. It can be converted to tungsten by change of lamp or with DTCF dichroic tungsten conversion filter. Versatility: All projection attachments and accessories in the Dedolight 100/150 classic series are compatible with the DLH200D.

## Technical Data: DLH200D

Focus Angle:	48° - 4.5°
Focus Intensity:	1:14
Weight:	1.300 g (2.8 lb)
Lamp:	DL200DHRB Daylight, DL200THRB
	Tungsten
Dimming:	200W - 100W
	(no noticable change of color)
Safety:	IP23 - rainproof
UV:	Double UV Protection, LOWEST UV
	CONTENT OF ANY COMPARABLE LIGHT
	SOURCE. Suitable for delicate artwork.
Cable:	7 m (23')
Mounting:	16 mm (5/8") receptacle





# **DLH200S Daylight/Tungsten** Soft Light

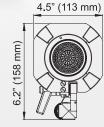
Single function light head exclusively for use with four different types of soft boxes. Since the actual light source is placed in the focal center of the soft box, the light output is approximately two times the light output in comparison to a soft box mounted on the front of a Fresnel light.

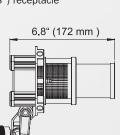
A hot spot is normally encountered when using a soft box on a Fresnel light. The light distribution of the DLH400S with all the mentioned soft boxes is perfectly even and homogenous.

For compatibility with soft boxes/domes from Dedoflex and other manufacturers see page 88

## Technical Data: DLH200S

Weight:	1.500 g (3.3 lb)
Lamp:	DL200DHR Daylight,
	DL200THR Tungsten
Dimming:	200W - 100W, no noticeable
	change in color
UV:	Double UV protection
Cable:	7 m (23')
Mounting:	16 mm (5/8") receptacle







-31-



## **DEB200D Flicker Free Ballast**

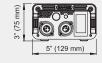
Utilizing the latest technology, the DEB200D electronic flicker free ballast was designed to power the Dedolight 200D and the Dedolight 200S. Light weight yet rugged, small yet powerful with every conceivable feature you would want. Four different versions allow powering the light from mains or from battery.


- Dimmable from 200W to 100W •
- Over-voltage, overload, overheat and short circuit . protection. Rainproof according to IP 23 when in horizontal position.

## DEB200D

Powered from mains. Dimension: 23.8 x 12.8 x 7.2 cm (9.4 x 5 x 2.8") Weight: 1.900 g (4.2 lb) Input Voltage: Automatic sensing 90 - 260VAC

# 業





#### DEB200BAT

Battery operated electronic ballast for use with external batteries (BIGPACK1 and **BIGPACK2**) Input: 19-36VDC Dimension: same as DEB200D Weight: 2.000 g (4.4 lb)

#### DEB200BATAB

Same as above. Fitted with two gold mount plates to simultaneously accept two Anton Bauer batteries Dimension: 23.8 x 12.8 x 9.2 cm (9.4 x 5 x 3.6") Weight: 2.200 g (4.8 lb)





## DEB200BATPAG

(not shown) Same as DEB200BATAB but fitted with two mounting plates for PAG batteries

#### **BIGPACK1**

NiMH Battery Pack (see page 42 for picture) Two separate outputs: Internal overnight charger: Dimension:

14.4V(26Ah) & 28.8V(13Ah) Input 84 - 240V / 50-60Hz 13.5 cm x 27.5 cm x 18 cm (5.3" x 10.8" x 7.1") 8 kg (17.6 lb.)

14.4V(16Ah) & 28.8V(8Ah) Input 84 - 240V / 50-60Hz

13.5 cm x 27.5 cm x 18 cm

(5.3" x 10.8" x 7.1")

Weight:

#### BIGPACK2

NiCd Battery Pack (see page 42 for picture) Two separate outputs: Internal overnight charger: Dimension:

Optional external four hour

Inverter to power a DEB200D from a car battery or other 12 V DC source Dimension: 20.5 x 12.5 x 10 cm

Weight: DEXTCHG

charger Dimension: 189 x 132 x 82 mm (7.4 x 5.2 x 3.2") Weight: 650 g (1.4 lb.)


DLSWI300

(8.1 x 4.9 x 3.9") Weight: 3.6 kg (7.9 lb.) 8 kg (17.6 lb.)





-32-



## **The Classic Series**

Don't let looks deceive you!

These lights look very similar to the original Dedolight, but are based on a totally new concept. The Aspherics<sup>2</sup> logo may be the only difference you discover on the outside! On the inside however, it employs a revolutionary new technology originally developed for the award winning Dedolight Series 400.

Using two perfectly matched aspheric lenses for each of the many focusing positions, it has become possible to improve light output, enhance smoothness of the lit field, and increase barn door control all the way from flood to spot. The added zoom motion of the second lens further increases the focusing range.

The result of this new technology is to take the unique quality of the Dedolight one step further. Compared to its predecessor (when used with the new 150W dimming power supply) the output in flood is doubled, and in spot, three times brighter. Following our new philosophy of "the two faces of light," you will also find in this range, dedicated soft lights. Designed for one purpose only, these soft lights provide optimum and compromise free performance.

### **Technical Advantages**

- Higher light output
- Smoother field of light
- Cleaner spot
- Improved full flood
- Better barn door control
- Improved character of light

### **Technical Specifications**

- Two relation computed aspheric lenses
- Larger reflector
- Added relative motion of second lens (zoom focus)
- Shield/baffle integrated in new movement to provide cleaner beam

-33-







# **DLHM4-300 Tungsten Light Head**

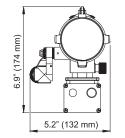
The self contained Dedolight DLHM4-300 works with an integrated electronic power supply combining:

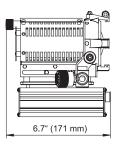
- New Dedolight Aspherics<sup>2</sup> optics
- Drastically improved light output
- 24V/150W integrated electronic power supply
- Dimmable

Available in four different input voltages (four versions): 240V (DLHM4-300 E+), 230 V (DLHM 4-300 E), 120V (DLHM4-300U), 100V (DLHM4-300J)

## Technical Data: DLHM4-300

Focus angle: Focus intensity: Weight: Max wattage: Cable length: ON/OFF: Mounting: Operating position: 48° - 4.5° 1 : 20 1020 g (2.2 lb.) 150W 5 m (16.4') In line switch To any 16 mm (5/8") stud Any except upside down





# **DLH4 Tungsten Light Head**

The fourth generation DLH4 light head is the single best selling professional, precision light source in the world. This new generation incorporates the award winning Aspherics<sup>2</sup> lens combination and zoom focus.

The many power options and unprecedented range of accessories make it a uniquely versatile instrument.

- New Dedolight Aspherics<sup>2</sup> Optics
- Drastically improved light output

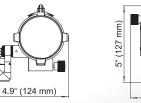
## Technical Data: DLH4

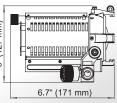
Focus angle: Focus intensity: Weight: Max wattage: Cable length:

Operating position:

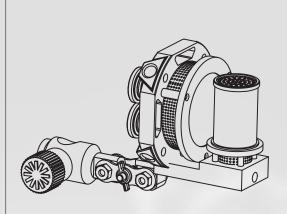
Mounting:

48° - 4.5° 1 : 20 558 g (1.2 lb.) 100W (12V), 150W (24V) See power options diagram on opposite page To any 16 mm (5/8") stud Any





-34-



## DLH1X150 Tungsten Soft Light

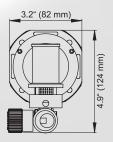
Don't let the small size and low wattage deceive you! Because of its extra reflector and the light output of the low voltage lamp, it performs well as an interview soft key or fill light.

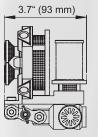
This soft light is designed to work with the DT24-1 in line dimmable electronic power supply (not included). When used with a 12 volt lamp it will also work with battery power. See power options on right.

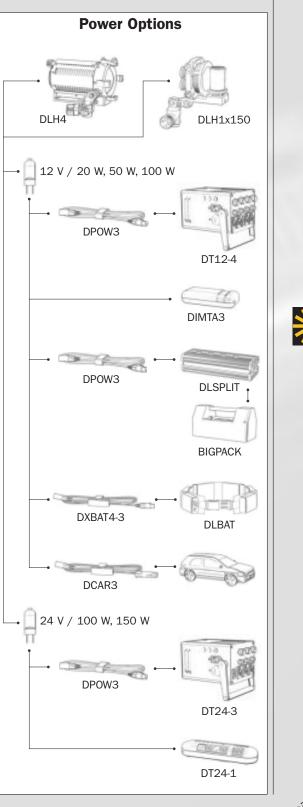
The DLH1X150 works with its own 30 x 30 cm (12" x 12") soft box and accepts small and medium size silver Dedoflex domes should a larger diffuser surface be desired.

## Technical Data: DLH1x150

Weight: Max. wattage: Mounting: 600 g (1.3 lb.) 150 W To any 16mm (5/8") stud







-35-





# DLH4x150S Tungsten Soft Light

A dedicated soft light for feature films or television series.

This soft light contains four 150W lamps with reflectors in one unit, providing light output just shy of a soft box mounted to the front of a 2K Fresnel. Used with small, medium or large soft boxes, the light level at a given distance remains unchanged even though the size of the diffuser surface changes drastically.

The illumination of the diffuser is perfectly even whether one lamp or all lamps are in operation. This light weight head does not require heavy mounting accessories.

Requires DT4x150, DT24-3 or DT12-4 power supply.

## Technical Data: DLH4 x 150

Weight: Lamp: Cable length: Mounting: 800 g (1.8 lb.) Four 24V 150W DL150 1.7 m (5.6') To any 16 mm (5/8") stud



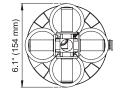
## DT4x150 Power Supply

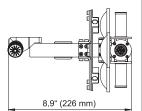
The DLH4X150S is powered from the DT4X150 control unit\* which allows individual dimming of each lamp. Any desired color temperature below 3400°K can be chosen. Four different intensity levels can be set for each color temperature by activating one, two, three or four of the lamps. An infinite variation of intensity and warm tone effects can be achieved.

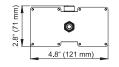
 \* Available in four different input voltages (four versions): 240V (DT4x150E +), 230 V (DT4x150E), 120V (DT4x150U), 100V (DT4x150J)

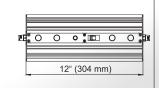
## Technical Data: DT4 x 150

Weight: Output voltage: Controls: 2.2 kg (4.9 lb.) 4 x 24V Each output is individually dimmable



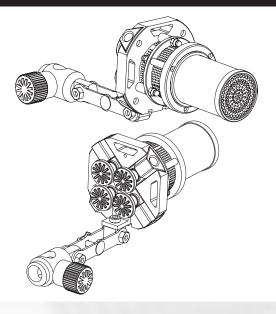






-36-

# CLASSIC SERIES



# Alternative Power Options for DLH4 x 150S

 $\mathsf{DLH4X150S}$  may also be used with the following power options:

- DT24-3 Three lamps at 150W/24V Three calibrated steps of control for each lamp
- DT12-4 Four lamps at 100W/12V Three calibrated steps of control for each lamp

BIGPACK battery and DLSPLIT dimming splitter box with four lamps at 50W/12V

These power options require a **DPOW4X** multi conductor cable between light head and power source.

# DLH1 X 300 Tungsten Softlight



Small size AC powered 300 watt soft light. The smallest travel soft light. Works with its own 30 cm x 30 cm (12" x 12") soft box and will also accept the small or medium Dedoflex silver domes.

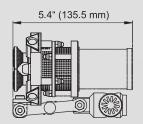
Will adapt to different input voltages by lamp change and is ideally suited as an interview soft key or fill light.

Technical Data:

DLH1x300

Weight: Max wattage: Mounting: 1.38 kg (3 lb.) 300 W To any 16 mm (5/8") stud





-37-

### **Power Supplies**

Dedolight low voltage heads using 12V or 24V lamps can be powered from many power sources such as camera batteries, car batteries (directly or via cigarette lighter adapter), battery belts, or any other 12V or 24V AC or DC power source.

#### AC current options with 12V lamps:

- DT12-4 Power Supply/Control Unit Offers four outputs, adaptable to power inputs from 100V to 255VAC, with precise output control in calibrated steps.
- DLHDIM Uses an in line electronic transformer for countries with 220V-240VAC power and incorporates a dimmer for continuous dimming.

#### AC current options with 24V lamps:

- DT24-1 In line dimmable electronic power supply
- DT24-3 Power Supply/Control Unit Allows powering from 100V to 255VAC, with precise output control in calibrated steps.

#### Options for battery operation:

- Battery adapter cable (DXBAT4-3)
- Car cigarette lighter adapter (DCAR3)

A detailed description of these power options follows.



### **DT12-4** Power Supply

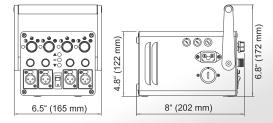
The DT12-4 Power Supply/Control Unit can simultaneously power four classic Dedolight heads equipped with 20W, 50W, 100W or mixed wattage lamps. Its AC power input can be set for every AC power in the world from 100 - 255VAC in 24 steps. Each light output can be individually and independently switched in four distinct steps, each increasing color temperature and output:

1. Off	
2. Low	3000K
3. Medium	3200K (10.7V at lamp)
4. High	3400K (12.2V at lamp)

The DT12-4 also incorporates an input voltage indicator, enabling the user to determine correct input voltage at a glance and to control color temperature precisely.

#### Technical Data: DT12-4

Weight: Input voltage: Output voltage: Controls:  $\begin{array}{l} 5.5 \text{ kg} \mbox{ (12.1 lb.)} \\ 100 - 255 \text{VAC} \mbox{ (switchable)} \\ 4 \ x \ 10 - 12 \text{VAC} \\ \mbox{ Illuminated master power switch} \\ \mbox{ Fused input and outputs} \\ \mbox{ Switchable input and outputs} \end{array}$ 





-38-





### **DT24-3** Power Supply

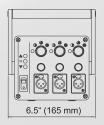
The DT24-3 Power Supply/Control unit can simultaneously power three classic Dedolight heads equipped with 150W lamps at a nominal voltage of 24VAC. Its AC power input can be set for every AC power in the world from 100 -255V in 24 steps. Each light output can be individually and independently switched in four distinct steps, each increasing color temperature and output.

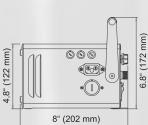
1. Off	
2. Low	3000K
3. Medium	3200K (22V at lamp)
4. High	3400K (24V at lamp)

The DT24-3 also incorporates an input voltage indicator, enabling the user to determine correct input voltage at a glance and to control color temperature precisely.

#### Technical Data: DT24-3

Weight: Input voltage: Output voltage: Controls: 5.15 kg (11.4 lb.) 100 - 255VAC (switchable) 3 x 17.4 - 24.5VAC Illuminated master power switch Fused input and outputs Switchable input and outputs





### Cables

A complete range of cables are available to meet any power interface need that might arise: 100 - 255VAC, 12V or 24VDC, camera batteries, automotive batteries, cigarette lighters, in line dimmable electronic power supplies.

#### DP0W3

Light head cable

Connects DLH4 light head to DT12-4 or DT24-3 power supply. May also be used as an extension cable. Length: 8 m (26.2')

#### DXBAT4-3

Battery cable - 4-pin XLR Connects DLH4 light head to any 12V battery with 4-pin XLR connector. Length: 1.2 m (3.9')

#### DCAR3

Length: 2.5 m (8.2')

Cigarette lighter adapter For powering a Dedolight DLH4 light head with 12V lamp from automobile cigarette lighter. The DCAR3 adapter consists of a cable with cigarette lighter plug, micro fuse, in-line on/off switch and mating connector.



-39-





## **DT24-1 Power Supply**

Technical Data: DT24-1

After several years of development work, we are proud to introduce this new in line dimmable electronic power supply. The DT24-1 power supply provides 24 V at 150 W which results in 80 % more light output in comparision to the 12 V/100 W power supply.

# **DIMTA3** Power Supply

In line dimmable electronic power supply. 12V lamps can be used up to 100W. Maximum color temperature is 3200°K. Maximum light output is equivalent to medium position on the DT12-4 power supply.

### Technical Data: DIMTA3

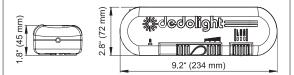
Weight: Input:

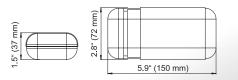
Output: Controls: 710 g (1.5 lb.)
Three versions for worldwide use
DT24-1E (230/240VAC input)
DT24-1U (120VAC input)
DT24-1J (100VAC input)
OV - 24V/150W max.
Variable function switch for:

~ 3400K (maximum output)
~ 3200K
Continuous dimming from maximum to minimum

Weight: Input voltage: Output voltage: 498 g (1.1 lb.) 220 - 240VAC 0V - 11VAC/100W max.







-40-



	Catalog No.	DLBAT54	BLBAT84-1	DLBAT84-2	BLBAT84-13
Cell type		NiCd	NiCd	NiMH	NiMH
Voltage (V)		12	12	12	12
Current (Ah)		5	8	8	13
Weight	(kg)	2.0	3.0	2.0	3.0
Weight (lb)		4.4	6.6	4.4	6.6
Time utes)	100 watt lamp	35	50	50	90
Run Time (minutes)	50 watt lamp	70	100	100	180

### **12V Battery Belts**

Our battery belts feature two different types of cells.

- NiCd (nickel cadmium) cells with high reliability, long lifetime, and good performance in cold weather conditions. Lower capacity than NiMH cells of the same size.
- NiMH (nickel metal hydride) cells with higher capacity. Longer run time for comparable size.

Our battery belts are available in different capacities and in 12 different versions. All have built-in, overnight (12-14 hour) chargers that work with inputs from 84-240V at 50-60 cycle.

Options:

- Incorporated electronic discharge guard (add suffix "E")
- With electronic discharge guard and built-in dimmer (add suffix "ED")

**DLBAT54** - NiCd cell 12V / 5Ah battery belt with 4-pin XLR connector Weight: 2.0 kg (4.4 lbs)

**DLBAT84-1** - NiCd cell 12V / 8 Ah battery belt with 4-pin XLR connector Weight: 3.0 kg (6.6 lbs)

**DLBAT84-2** - NiMH cell Same size and weight as DLBAT54 NiCad but with higher capacity Weight: 2.0 kg (4.4 lbs) DLBAT84-13 - NiMH cell

Same size and weight as DLBAT84 NiCad but with higher capacity Weight: 3000 g (6.6 lbs)

Use the DXBAT4-3 cable to connect battery belts to Dedolight DLH4 light head. Use the DLOBA<sup>2</sup>-XLR cable to connect battery belts to DLOBA<sup>2</sup> on-board light head.

When using the DLOBA<sup>2</sup> on-board light, set the battery belt dimmer to maximum for full light head control and to prevent possible damage to the electronics.

米

# -41-





## **BIGPACK Battery Pack**

The BIGPACK will power four classic 12V Dedolights in conjunction with the Dedolight splitter box (DLSPLIT) and may also be used to power the Series 200 lights. Includes internal overnight charger.

**BIGPACK1** 

14.4V(26Ah) & 28.8V(13Ah)

13.5 cm x 27.5 cm x 18 cm

14.4V(16Ah) & 28.8V(8Ah)

13.5 cm x 27.5 cm x 18 cm

84 - 240V / 50-60Hz

(5.3" x 10.8" x 7.1")

8 kg (17.6 lb.)

84 - 240V / 50 - 60Hz

(5.3" x 10.8" x 7.1")

8 kg (17.6 lb.)

**BIGPACK2** 

NiCd

NiMH

#### Technical Data:

Battery: Two separate outputs: Input voltage : Dimension:

Weight:

#### Technical Data:

Battery: Two separate outputs: Input voltage: Dimension:



### DEXTCHG

Weight:

Optional external four hour charger Dimension: 189 x 132 x 82 mm (7.4 x 5.2 x 3.2") Weight: 650 g (1.4 lb.)



### **DLSPLIT Splitter Box**

Dedolight splitter box to power four classic 12V Dedolights. Use four 50 W or two 100 W lights. May be powered from 14.4V output of BIGPACK1 or 2. Each output is individually and continuously dimmable.

#### Technical Data:

#### DLSPLIT

Input voltage: Output: DImension:

Weight:

12 - 20 VDC regulated to 12V - 200 W max. 22 cm x 6 cm x 8.5 cm (8.7" x 2.4" x 3.3") 836 g (1.8 lb.)

BIGPACK run time examples

	4x 50W / 2x 100W	2x 50W / 1x100W
NiCd (230Wh)	69 min	138 min
NiMH (374Wh)	112 min	224 min

-42-

# ON BOARD LIGHTING



## DLOBA<sup>2</sup> On Board Tungsten Light Head

The Dedolight DLOBA<sup>2</sup> incorporates a modified double aspheric optical system. The wide focusing range covers a 70° angle for even edge-to-edge lighting with the widest zoom lenses, yet allows a narrow beam of 6° for far reach (1:11).

The DLOBA<sup>2</sup> may be mounted directly to a film or video camera by the screw and shoe mount that is provided. The software driven miniature electronics regulate lamp voltage to 12V DC and may be used with batteries up to 21V DC.

- Higher light output with less energy consumption
- Soft start to protect recorder operation from start peaks
- Short circuit protection
- LED "power available" indicator
- Defective or missing lamp indicator
- Flip up diffuser for close-up interviews
- Flip down dichroic daylight conversion filter
- Full electronic dimming with no energy loss
- Low voltage switch off to protect batteries from deep discharge

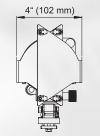
#### Cables:

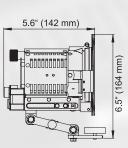
DLOBA<sup>2</sup>-AB for Anton/Bauer output on gold mount plate DLOBA<sup>2</sup>-PAG to connect to output on PAG system DLOBA<sup>2</sup>-XLR cable with 4-pin XLR connector for battery belts, battery blocks, etc.

Technical Data:

DLOBA<sup>2</sup>

Focus angle: Focus intensity: Weight: Max wattage: Input voltage: Mounting: 70° - 6° 1 : 10 558 g (1.2 lb.) 100 Watt 10V - 21V Camera shoe





### **DT12DC** Power Supply

The DT12DC allows powering the DLOBA<sup>2</sup> on board tungsten light head from mains.

Technical Data:

DT12DC

Size: Input: Output:

Safety:

Weight:


970 g (2.1 lb.) 196 mm x 88 mm x 51 mm (7.7" x 3.4" x 2") 90 - 260VAC 12VDC 130W Over voltage and overload protection



米

-43-

# CLASSIC LAMPS



### Lamps

The lamps used in the Dedolight system offer four distinct advantages.

- The small size of the filament contributes to the effectiveness of the optical system.
- Dedolight lamps cost only a fraction of lamps used in standard line voltage lights with similar output.
- The long lifetime (especially of the 12V system) adds further to the savings in operating costs. The savings surpass the original purchase price of the entire Dedolight light head several times.
- The high durability of the lamps allow Dedolights to be used in tough environments. High shock and vibration resistance allows the use of Dedolights under conditions which would be practically impossible for fixtures operating on standard voltages.

# 米

### DEDOLIGHT LAMPS

for standard film, TV and photographic work

LAMP	V	W		ime Hours In Dedolight <sup>2</sup>
DL100	12	100	50	1300
DL50	12	50	50	800
DL20	12	20	3000	3000
DL150	24	150	50	1000
DL100-24	24	100	300	800

 Manufacturers average rating
 Average maximum lifetime in Dedolight excluding boost position on DT-12 and DT-24 power supplies and 3400° position on DT24-1

### DEDOLIGHT LAMPS

for older DLOB On-Board lights when powered by 13.2V or 14.4V battery

LAMP	V	W	LIFET RATED <sup>1</sup>	IME HOURS IN DEDOLIGHT <sup>2</sup>
DL90-14	12-14	90	2000	100 - 300
DL50-14	12-14	50	2000	100 - 300
DL35-14	12-14	35	2000	100 - 300
DL20-14	12-14	20	3000	100 - 300

<sup>1</sup> Manufacturers average rating

2 Average maximum lifetime in Dedolight excluding boost position on DT-12 and DT-24 transformers.

New DLOBA<sup>2</sup> On-board dedolight with electronic voltage regulation will work with DL100 and DL50 lamps resulting in higher output.

# CLASSIC ACCESSORIES



**DBD** - Standard barn door A standard, 360° rotatable barn door with four hinged leaves. Weight: 100 g (3.5 oz.)

DBD8 - Eight leaf barn door

Each large leaf has two clips

for attachment of gel filters.

Use of gels (blue, ND, dark

colors) with this barn door (instead of filter holder) extends

the gel life when used on Aspherics<sup>2</sup> light heads.

Weight: 119 g (4.2 oz.)

**DBD2** - Super barn door A unique patented system

which allows individual rotation of each main leaf to create

trapezoidal shapes when light-

ing rectangular objects from off-axis angle. A barn door de-

signed for precision work. Leaves are 80 mm (3-1/8") -

25.4 mm (1") longer than

Both smaller leaves are fitted

Prevents stray light from exiting light head when no filter

standard to provide better

with four helper leaves to ensure that no unwanted light

Weight: 169 g (6 oz.)

DPLS - Light shield

accessory is used.

Weight: 19 g (0.6 oz.)

shadow definition.

escapes.

with gel-clips. (not shown) New barn door. Small leaves have two helper leaves to eliminate unwanted light exit.

**DSCF** - Full scrim, single Full size scrim, light reduction of 43% (3/4 stop).

**DSCD** - Full scrim, double Full size scrim, light reduction of 55% (~1.2 stops).

**DSC1/2** - Half scrim, double Reduces light for approximately half angle of light output. 360° rotatable.

**DSCG** - Graduated scrim Allows lighting with a gentle blend of three intensities. 360° rotatable.

**DSCK** - Scrim kit Includes DSCF, DSCD, DSC1/2 and DSCG

**DSCP** - Scrim pouch Textile pouch accepts several scrims, with strap to hang on stands and "belt" to store clothespins.

**DSCGP** - Gobo and scrim pouch

### DGRADF03, DGRADF06,

DGRADF09 - Graduated, neutral gray glass filters with dichroic coating. Soft edge transition from clear glass to neutral gray, available in three densities. NDO3 (one stop), NDO6 (two stops), NDO9 (three stops). Great help in smoothing light distribution when lighting from an angle.



DSCF



DSCD

-



DSC1/2



DSCG





洣









**DFH** - Gel filter holder Accepts any type of heat resistant gel filter. Size: 7,6 x 7,6 cm (3 x 3") Weight: 20 g (0.7 oz.)

#### -45-

# CLASSIC ACCESSORIES



Gel size	7.6×7.6 cm 3"×3"	19 x 22 cm 7.5* x 8.7*	12 x 12 cm 4,7" x 4,7"	28 x 30 cm 11" x 11.8"
DGB	12*	12	-	12
DGMB	8/4	8/4	-	4/2
DGMD	4	4	4	4
DGND	4*	4	-	4
DGW	4	4	4	4
DGCOL	4*	4	-	2
Use in / with	DFH filter holder Classic Dedolight	DBD-8 New classic barn door	DifH400 Series 400 filter holder	DBD400 Series 400 barn door

### **Gel Filters**

Sets of individually marked, pre-cut gel filters

**DGB** - Full blue Converts 3200K to daylight

**DGMB** - Mixed blue Full blue (B)

Half blue (½) Quarter blue (¼) Eighth blue (1'8)

DGMD - Mixed diffusion Frost Light White diffusion Silk Powder frost

DGND - Neutral density ND03 (03) ND06 (06) ND09 (09) **DGW** - Warm tone effect Dark bastard amber (03) Pale amber gold (09) Deep straw (15) Medium amber (20) Golden amber (21)

DGCOL - Color effect Canary (312) Light red (26) Salmon pink (31) Deep pink (43) Deep lavender (58) Sky blue (68) Italian blue (370) Chroma green (389) Kelly green (94) The figures in this table show the quantity of pre-cut gel filters that are included in each package.

DGMB gel packages contain double the quantity of full blue and half the quantity of half blue, quarter blue and eighth blue.

\* Not recommended for use in the classic Dedolights DLH1-DLH3 with 150W lamp or Dedolight DLH4 with Aspherics<sup>2</sup>.

The DLH4 series of Aspherics<sup>2</sup> light heads provide significantly higher light output which goes along with increased heat output from the front lens. The classic Dedolight in generations DLH1 through DLH3 utilized a gel filter holder (DFH) directly on the light head.

Some gel filters (blues, ND and darker colors) absorb too much of this added light output and will not provide sufficient gel lifetime. When using these types of gel filters on the DLH4 and DLHM4-300 light heads, use the larger size gels attached by the clips of the new DBD8 barn door or attach to a standard barn door by other means.

Note: Order codes for different gel sizes.

To fit the DFH filter holder (classic Dedolight): no suffix (example, # DGMD)


To fit the DBD8 (new classic barn door): add suffix "8" (example, # DGMD8)

To fit the Series 400 filter holder: add suffix "400" (example, # DGMD400)

To fit the Series 400 barn door: add suffix "4008" (example, # DGMD4008)



# CLASSIC ACCESSORIES



### **Glass Filters**

These high-heat resistant glass filters are mounted in a round metal frame (76 mm/3" Ø) fitted with a plastic handle for safe removal when hot. Filters can be inserted directly into the filter slot of the Dedolight head.

DFCOL2 - Color effect filters The following versions are available: Red (DFCOL2R) Red magenta (DFCOL2RM) Full orange (DFCOL2FO) Yellow orange (DFCOL2O) Yellow (DFCOL2Y) Light green (DFCOL2LG) Full green (DFCOL2FG) Turquoise (DFCOL2T) Light blue (DFCOL2LB) Medium blue (DFCOL2MB) Purple (DFCOL2P)

DCF - Daylight conversion filter This blue glass filter converts 3200K to approximately 5000K, and 3400K to approximately 5500K. Transmission is approximately 25%. Light loss, 2 stops **DDCF** - Dichroic daylight conversion filter Daylight conversion filter for DLH4 and DLHM4-300. Light loss, 1 Stop

### DTCF - Tungsten conver-

sion filter This orange dichroic glass filter converts the light of the DLH200D from daylight to tungsten (when HMI-Lamp is used), from 5600K to approximately 3200K. Light loss, 1 stop

### **Reflectors/Diffusers**

Collapsible textile reflectors and diffuser disks are available in three versions.

#### DFT30 - Translucent

Most commonly used with the DLTFH holder as a soft diffuser for enlarging the light source area but can also be used as a soft reflector. Shadows become gentler with subtle transitions.

#### DFSW30 - Silver/White

Offers a choice of using silver side for higher reflection or white side for a more softly diffused reflection.

#### DFGW30 - Gold/White

Soft gold side offers a gentler warm tone reflection, pleasing for skin tones. White side for soft fill light.

Size: 30 cm (12"), collapsed (in pouch) 10cm (4") Weight: 35 g (1.2 oz)  $\ensuremath{\mathsf{S}}$ 

**DLTFH** - Dedoflex holder This holder accepts the 30 cm (12") Dedoflex diffusers and reflectors and is mounted between the stand and the light head. Weight: 22 g (0.8 oz)





-47-



### The Imager

Dedolight projection attachments are used to produce defined light and shadow patterns with absolute precision and infinite variations. They fit the front accessory slot of the new DLH200D daylight/tungsten focusing light head and all classic Dedolights (except the DLOBA<sup>2</sup> on-board light). Our projection attachments have been used on Fresnel lights of other manufacturers, but unfortunately, with a sacrifice in light efficiency.

Because the Dedolight and its projection attachment are a uniquely matched optical system, effective output is greater than offered by other fixtures with much higher wattage.

Dedolight projection attachments produce a clean shadow, high resolution and sharpness, as well as unrivaled contrast between black shadow and clean light with absolutely no color fringing. Use of interchangeable lenses controls size and intensity allowing working ranges from table top close ups to longer distances.

### Imager Lenses

The Dedolight projection attachment employs interchangeable lenses with different focal lengths to produce various angles and image sizes similar to the way lenses are used on a camera.

60 mm or 85 mm lenses for projecting a larger image. The 85 mm lens can project an image with a diameter of 135 cm (53") at a distance of 2 m (6-1/2'). The 185 mm lens can project an image with the same diameter (135 cm/53") at a distance of 5 m (16').

Note: Refer to "Photometrics" on page 99 for additional projection data. These projection lenses are specifically designed for the Dedolight system. They are high quality lenses with metal barrels designed to withstand high heat.

DPL60M - 60 mm lens, f2.4

General purpose, wide angle lens. Weight: 150 g (5.3 oz.)

**DPL85M** - 85 mm lens, f2.8

Standard projection lens. Supplied as standard part of DP1 and DP2. Weight: 153 g (5.4 oz.)  $\,$ 

DPL185M - 185 mm lens, f 3.5

Has the longest focal length of the Dedolight projection lenses. Weight: 516 g (1.1 lb.)

DPLZ120M - 70 - 120 mm zoom lens, f3.5

Variable focal length lens allowing precision adjustment of image size. Weight: 516 g (1.1 lb.)

DPLZ150M - 85 - 150 mm zoom lens, f3.5

Variable focal length lens allowing precision adjustment of image size. Weight: 516 g (1.1 lb.)

**DPX** - Extension tube

Works like a macro extension tube on a camera. Mounts between the projection attachment and projection lens. Extends the projection attachment 60 - 100mm. For projecting light and shadow shapes at short distance and for very small effects.

Weight: 105 g (3.7 oz.)



米



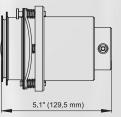
# DP 1 Imager Projection Attachment

The DP1 Imager offers the greatest versatility with a spring loaded accessory slot to accept a wide range of imaging accessories.

**DP1** - Universal projection attachment Supplied with an 85mm metal-mounted lens (DPL85M) and soft storage pouch. Weight: 437 g (15.4 oz.)

**DP10** - Universal projection attachment Same as DP1 except without lens. Weight: 284 g (10 oz.)





# **DPFS** - Framing shutter blades

Supplied in a set of four. You can insert 3, 4 or even 5 of these framing shutter blades to form triangles, squares, rectangles, trapezoids and other shapes. **Weight:** 28 g (1 oz.)

#### DPIR - Iris

A full-metal iris allowing the creation of almost perfectly round images in varying sizes. The standard Dedolight iris features a continuous movement of 18 leaves. **Weight:** 48 g (1.7 oz.)

**DPGH** - gobo holder A two part holder for round, standard M size metal gobos (shadow patterns). Weight: 22 g (0.8 oz.)

**DPGGH** - Glass gobo holder A two part holder for round, standard M size (66mm) glass gobos. Will hold 1.75 - 5.25mm thick gobo. Weight: 26 g (0.9 oz.)


#### DPSH - Slide holder

Accepts any mounted 35mm transparency. Warning: Use only in conjunction with the Dedolight heat filter (DHF). Weight: 45 g (1.6 oz.)

#### DHF - Heat filter

This glass filter with heat reflective coating, round metal frame and plastic safety handle reduces heat reaching the lighted subject. Note: Some temporary loss of effectiveness when used for considerable duration.





Note: The DPSH slide holder even when used with DFH heat filter limits the light output to maximum 100 Watt and will not sustain slide life for long periods. If more light output and longer lifetime are desired, use new DP3 imager, with forced air cooling which also offers image plane adjustment to keep edge to edge sharp focus even for off axis projection.



-49-



Hundreds of standard gobo patterns are available (request separate gobo catalogs). These stock image patterns include trees, foliage, clouds, windows, venetian blinds, church widows, floral patterns, snowflakes, sky elements, abstract patterns, city symbols and a wide range of graphic patterns.

**DPG** - Standard gobos Standard 'M' size, steel.

 Overall size:
 66 mm (2.5")

 Image size:
 50 mm (2")

Image size: 50 mm (2") **DPGC** - Custom gobos


We also supply custom made gobos. These are popular for the projection of company logos, product names, store signs, etc.

**DPGG** - Glass gobos High Resolution Glass gobos Combine with subtle color effects. Throw projected image out of sharp focus to add more depth to the image composition and achieve a "film look" to your video images.

Hint: Gobo projections add a choice of moods to the setup.

#### **DPGSET** gobo set (6 gobos)

Gobo sets are available in 'M' size for the classic series DP1 and DP3. They are also available in 'A' size (large) for the DP400 Imager of the Series 400 (DPGSET400). Gobo sets are a selection of useful patterns which are projected on a background to bring mood to the image and create a feeling of depth.







### **DP2 Imager Projection Attachment**

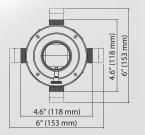
All optical qualities are identical to those of the universal imager (DP1).

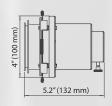
The DP2 does not accept other accessories such as an iris, gobo holder or slide holder but is compatible with the DPEYESET eye attachment.

- The four shutter blades are built-in and cannot be lost.
- A thin separator disc keeps the four blades from touching each other, eliminating the risk of accidentally moving one blade while manipulating another.
- The DP2 projection attachment was designed especially for gaffers and others who may need to change the shape of the projected light frequently.

**DP2** - Single function projection attachment Supplied with an 85mm metal mounted lens (DPL85M) and storage pouch. Weight: 494 g (1.1 lb.)

**DP20** - Single function projection attachment Same as DP2 but without lens. Weight: 340 g (12 oz.)





### **DP3 Imager Projection Attachment**

Slide and gobo projection imager with forced air cooling and adjustable image plane. All optical qualities and projection characteristics are identical to those of the universal imager (DP1), including the use of interchangeable lenses for controlling image size and working at different distances. The DP3 features a built in multispeed fan with in line power supply and a high efficiency cooled heat reflecting filter. Allows the use of 35 mm transparencies for prolonged periods even with 150 Watts Aspherics<sup>2</sup> light heads or the 200D daylight/tungsten focusing light head.

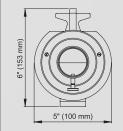
The image plane adjustment allows edge to edge focus even for off axis projections with combined vertical and horizontal correction.

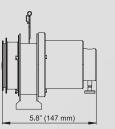
Either 35 mm transparencies or M size gobos can be inserted.

DP3 - Slide and gobo projection attachment

Supplied with an 85mm metal mounted lens (DPL85M) and storage pouch. Includes multispeed 12V power supply for fan. Weight: 815 g (1.8 lb.)


**DP30** - Single function projection attachment Same as DP3 but without lens. Weight: 661 g (1.5 lb.)







-51-



The effect of these three filters can be fine tuned by the focusing range of the projection lens.

An additional variation is achieved by focusing the Dedolight head itself.

The eye attachment consists of a filter holder which fits all of our projection lenses. It can accept one, two or three filters simultaneously, providing five different variations for softening the shadow edge.

The images on this page show only two of many possible uses for the eye attachment and its filters.

Weight: 99 g (3.5 oz.)

### **DPEYESET - Eye Attachment**

As long time users of Dedolight equipment know, our system never stops growing. Many of the developmental ideas for the Dedolight evolved from discussions with directors of photography, lighting designers and gaffers. We welcome your suggestions and challenges.

The novel idea for the eye attachment came from Director of Photography, Julio Macat.

Before shooting feature films like "Home Alone," he had worked on many music videos. He loves to highlight the actors' eyes. In the past, he used Dedolights with barn doors for this effect. We suggested using the Dedolight projection attachment but found that, even when unfocusing the lens, the effect was too harsh. Traditional diffusion materials or various camera filters did not improve the effect.

This gave us the idea of developing special filters for creating soft-edged effects. The purpose being to soften the shadow edge in various degrees without causing a lot of stray light. These new filters are different from traditional diffusion filters.

#### We now offer three filters:



The weakest filter (#1) just takes the edge off a shadow border. Using the strongest filter (#3) or a combination, one can create a transition so gentle and flowing that the effect is no longer obvious. What remains is a beautifully glowing effect. We have called this filter set "Julio's Eyes" because of its history.

This innovation has become a unique and very helpful tool when shooting commercials, product photography, tabletops and many other subjects.







**DPEYEP** - DPEYE Pouch Pouch for DP400EYE eye filter attachment and three filters.



-52-

# CLASSIC MOUNTING

The wide range of mounting accessories are an important part of the Dedolight system. In feature films and documentaries, gaffers often need to mount Dedolight heads in concealed positions so that the camera's view is neither obscured nor restricted by lighting stands or obtrusive mounting devices. Compact size is a significant benefit of the Dedolight system.

The Dedolight stand fitting uses an industry standard 16mm (5/8") mounting socket and can be rotated 360°, allowing the head to be suspended upside down.

**DST** - Dedolight stand Collapsed: 48 cm (19") Maximum extension: 213 cm (7') Weight: 955 g (2.1 lb.)

#### **DSTFX** - Dedolight flexible stand extension Compatible with DV6B vacuum

Compatible with DV6B vacuum mount, CLAMP1 Dedolight clamp, or any 16mm (5/8") stud. It can be bent in any direction, even S-shaped or curled. A wonderful tool in difficult locations. Length: 51 cm (20") Weight: 150 g (5.3 oz.)

#### **DSTX** - Extension Dedolight stand extension.

**DH2** - Dedolight holder Made of special elastic aircraft aluminium, the Dedolight holder not only tapes to flat surfaces but cut-outs in the plate allow it to be attached to table legs and small or large pipes. Just use the supplied mounting chains or gaffer tape, nails or screws. The base plate's attached two way articulating arm is made of heavy duty spring steel. Weight: 142 g (5 oz.) **CLAMP1** - Dedolight clamp The Dedolight clamp attaches securely to stands, pipes, shelves, etc. up to 4.8 cm (1-7/8") diameter. It is fitted with a 16mm (5/8") stud that pivots and locks in two positions. Weight: 147 g (5.2 oz.)

**DV6B** - Vacuum mount 152mm (6") diameter vacuum cup creates a powerful suction, enabling you to mount the Dedolight head securely to windows, doors or other flat, nonporous surfaces. Comes complete with a locking swivel joint. The swivel joint has a 16mm (5/8") stud for easy mounting of light fixtures up to 15 kg (33 lbs.). Weight: 666 g (1.47 lb.)

DWS - Screw mount 16mm (5/8") stud with wood screw and plate. Stud length: 20 cm (7.8"). Weight: 140 g (4.9 oz.)

**DLUMT** - Universal mount Allows the attachment of standard Dedolight heads (DLH4) to cameras by 1/4" screw or shoe mount. Weight: 62 g (2.2 oz.)

**DLCLAMP** - Camera clamp Allows the attachment of a DLOB4 light head to a camera carrying handle. May also be used with DLUMT to attach standard Dedolight heads. Weight: 122 g (4.3 oz.)

**DLSA** - Stand adapter Allows attachment of onboard light head (DLOBA<sup>2</sup>) to light stands with 16mm (5/8") stud. Weight: 57 g (2 oz.)



CLAMP1



DV6B



DWS






DLCLAMP

DLSA

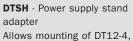






# CLASSIC MOUNTING





Allows mounting of DT12-4, DT5 and DT24-3 power supply/control unit to light stands with 16mm (5/8") studs. Weight: 343 g (12.1 oz.)

#### DLHAND - Handle

Handle with ribbed rubber grip and 16mm (5/8") stud for hand-held use of Dedolight heads. Weight: 177 g (6.2 oz.)

#### THE NOGA/DEDOLIGHT SYSTEM

A high quality mounting system for light heads, french flags, scrims and nets. Especially useful for product shots and table top work.

ARTICULATING MOUNTING ARM Three different sizes: **Mini** - M6 internal threads on both ends 140 mm (5.5") full length, Weight: 185 g (6.5 oz.) **Standard** - M6 internal threads on both ends 240 mm (9.5") full length, Weight: 215 g (7.6 oz.) **Maxi** - M6 internal thread on top end, M8 internal thread on bottom end 280 mm (11") full length, Weight: 700 g (1.5 lb.)

#### **BOTTOM END ACCESSORIES**

BASE L - Baseplate with M6 thread, Ø 120 mm (4.7"), 882 g (2 lb.)
BASE H - Baseplate with M6 thread, Ø 120 mm (4.7"), 1543 g (3.3 lb.)

**STUD T** - M6 thread, 16 mm (5/8") Stud

**ADAPTER** - M6 thread, 16 mm (5/8") receptacle AD6010 - Adapter, M6 thread to 1/4" thread AD6030 - Adapter, M6 thread to 3/8" thread AD6060 - Adapter, M6 thread to M6 thread AD6080 - Adapter, M6 thread to M8 thread AD8030 - Adapter, M8 thread to 3/8" thread

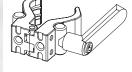
**CLAMP C** - High precision clamp with two 1/4" threads. Fits diameters from 13 mm (0.51") to 20 mm (0.78")

#### **TOP END ACCESSORIES**

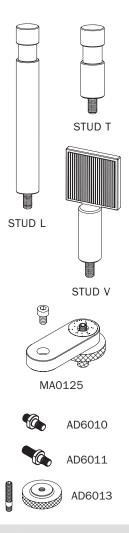
AD6010 - Adapter, M6 thread to 1/4" thread AD6030 - Adapter, M6 thread to 3/8" thread AD6060- Adapter, M6 thread to M6 thread AD6013 - Adapter, M6 thread to 1/4" MA0125 - Mounting plate with M6 thread (Noga Arm) and 1/4" thread with lockking nut (e.g. for MINI-DV cameras) Weight: 100 g (3.5 oz.)

**STUD S** - 16 mm (5/8") stud with M6 thread, 48 mm (2") **STUD L** - 16 mm (5/8") stud with M6 thread, 120 mm (4.7") **STUD V** - Velcro holder with M6 thread





CLAMP C




-54-

裟

STUD T

ADAPTER

# DEDOCOOL





#### **COOLH Dedocool Tungsten Light Head**

The first light designed expressly to meet the special requirements of ultra high speed film making and videography. The Dedocool utilizes a low wattage, low voltage lamp working in combination with a unique optical system and a special reflector which concentrates an intense amount of light over a highly concentrated area. Two carefully matched heat reflecting filters and transmitting mirror, route the heat through two forced air ventilators and out the back of the head.

Over short periods of time, heating of the subject is negligible. Even after prolonged shooting sessions, ambient close range temperature could best be described as "warm."

### Technical Data: COOLH

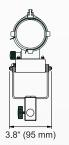
Weight: Lamp:

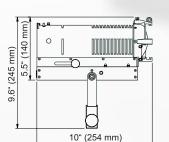
Cable length:

Input voltage:

Mounting:

1.84 kg (4 lbs) 24 V 250 W (ELC) Osram HLX 64653 or equivalent 690 cm (22' 8") Standard 16 mm (5/8") receptacle 21 - 27 VAC (from COOLT3)





#### **COOLT3 Transformer Control Unit**

This Power Supply/Control Unit can simultaneously power two Dedocool tungsten light heads.

Its AC power input can be set for every AC power in the world from 110V to 240V in 6 steps.

Each light (output) can be individually and independently switched in four distinct steps, each increasing color temperature and output:

1. Set up position	-	approx. 3000 K - 21 V
2. Operating position	-	approx. 3200 K - 24 V
3. Boost position	-	approx. 3300 K - 27 V

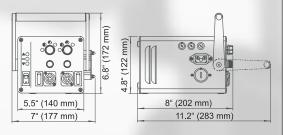
oost position	-	approx. 3300 K - 27 V	

The COOLT3 incorporates an input voltage indicator, enabling the user to determine correct input voltage at a glance and to control color temperature precisely.

#### Technical Data: COOLT3

Weight: Input voltage: Output voltage: Safety:

4.56 kg (10.2 lbs) 110V - 240VAC (switchable, 6 steps) 2 x 21 - 27 VAC (in three steps) Red LED indicator for each output indicating cool down period. Fused input and outputs



-55-



We offer heavy duty transport cases and lighter weight carrying cases to safely transport and store Dedolight equipment. Both types of cases feature custom interiors to secure your Dedolight system, no matter what its configuration is. Transport cases are molded in shock resistant, high density polyethylene to withstand long distance travel and unpredictable handling.

DCHD - Dedolight heavy duty transport case High impact, polyethylene molded case. Will hold all equipment supplied with K12 and K24 lighting kits. Weight: 6 kg (13.2 lb.) Size: 57 x 43 x 26 cm (22.5 x 17 x 10.25")

**DCHDM4** - Dedolight heavy duty transport case High impact, polyethylene molded case. Will hold all equipment supplied with KAC and KA1 lighting kits. Weight: 5.3 kg (11.7 lb.) Size: 57 x 43 x 22 cm (22.5 x 17 x 8.75")

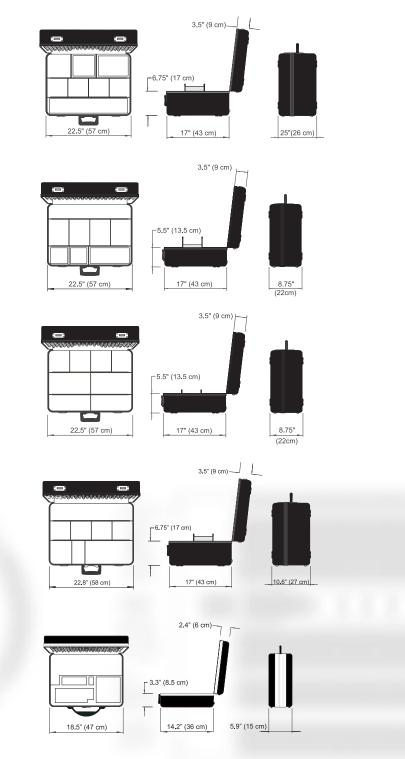
DCHDX - Dedolight heavy duty transport case High impact, polyethylene molded case. Will hold all equipment supplied with KX accessory kit. Weight: 5.3 kg (11.7 lb.) Size: 57 x 43 x 22 cm (22.5 x 17 x 8.75")

DCHDKA1 - Dedolight heavy duty transport case High impact, polyethylene molded case. Will hold all equipment supplied with KA1 lighting kits. Weight: 5.3 kg (11.7 lb.) Size: 57 x 43 x 22 cm (22.5 x 17 x 8.75")



### DCBAT - Dedolight

transport case Molded carrying case. Will hold all equipment supplied with KBAT and KOB lighting kits. Weight: 2.8 kg (6.2 lb.) Size: 46 x 34 x 15 cm (18 x 13.4 x 5.9")



-56-

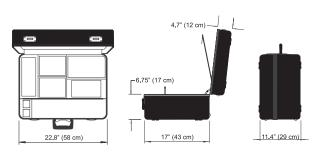
DCHD200-3 - Dedolight heavy duty transport case High impact, polyethylene molded case. Will hold all equipment supplied in K200-3 sundance kit Weight: 6.6 kg (14.6 lb.) Size: 58 x 43 x 29 cm (22.8 x 17 x 11.4")

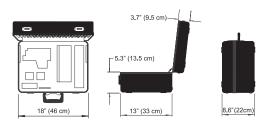
DCHD200-1 - Dedolight heavy duty transport case High impact, polyethylene molded case. Will hold all equipment supplied in K200-1 sundance kit Weight: 2.8 kg (6.2 lb.) Size: 46 x 33 x 22 cm (18 x 13 x 8.6")

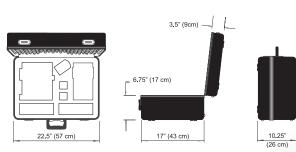
DCHD400 - Dedolight heavy duty transport case High impact, polyethylene molded case for DLH400D or DLH436 light head and ballast/control unit Weight: 5.0 kg (9.7 lb.) Size: 57 x 43 x 26 cm (22.5 x 17 x 10.3")

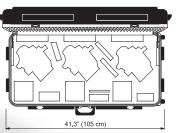
DCHD3x4 - Dedolight heavy duty transport case High impact, polyethylene molded case for three DLH400D or three DLH436 light heads and ballasts/ control units (with wheels) Weight: 12.5 kg (27.6 lb.) Size: 105 x 53 x 31 cm (41.3 x 21 x 12.3")

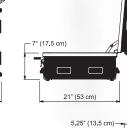
DCHD3x6 - Dedolight heavy duty transport case High impact, polyethylene molded case for three DLH650 light heads and accessories (with wheels) Weight: 12.5 kg (27.6 lb.) Size: 105 x 53 x 31 cm (41.3 x 21 x 12.3")



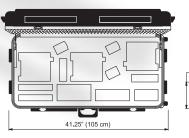


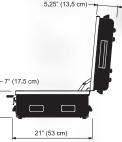






5.25" (13.5 cm) -





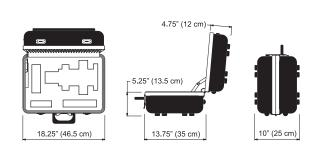


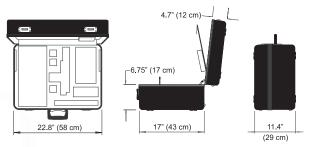
12.25" (31 cm)

-57-

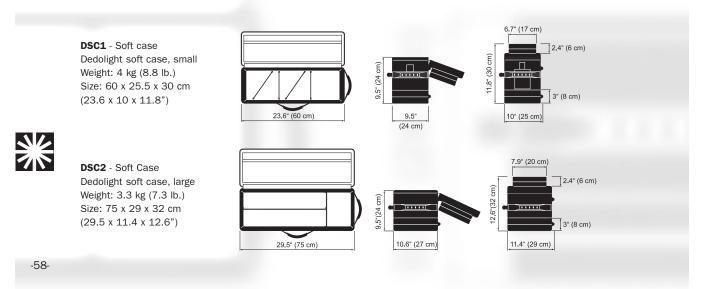
DCDP400 - Dedolight heavy duty transport case High impact, polyethylene molded case for DP400 imager in standard configurations and additional space for accessories Weight: 4.2 kg (9.3 lb.) Size: 46.5 x 35 x 25 cm (18.3 x 13.8 x 10")

**DCPAR** - Dedolight heavy duty transport case High impact, polyethylene molded case for Dedopar light head with direct/soft attachment and accessories Weight: 6.0 kg (13.2 lb.) Size: 58 x 43 x 29 cm (22.8 x 17 x 11.4")





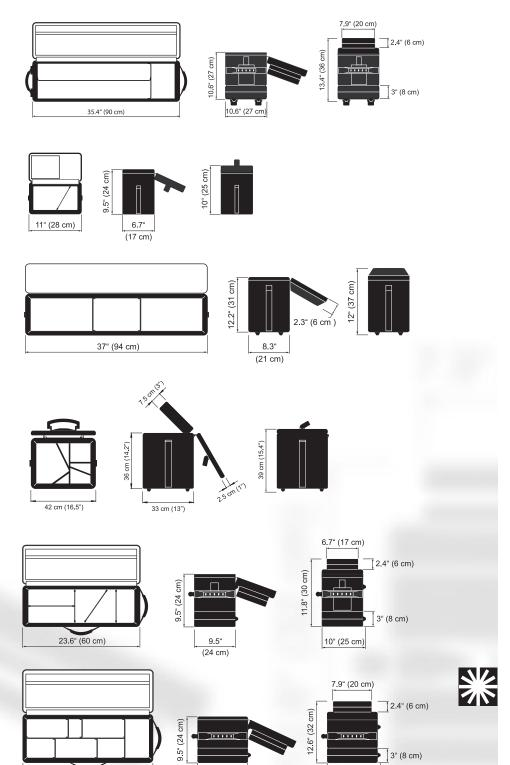
Dedolight soft cases are extremely robust and offer excellent protection of the equipment even when used as checked baggage during airline transport (one of the ultimate tests of ruggedness).



DSCXLW - Soft case Dedolight extra large soft case with dividers and wheels. Will hold "interviewer" kit and extra equipment Weight: 5.8 kg (12.8 lb.) Size: 90 x 27 x 36 cm (35.4 x 10.6 x 13.4")

**DSCM** - Soft case Dedolight soft case for a single classic series light head, power supplies and imager. Weight: 786 g (1.7 lb.) Size: 28 x 17 x 25 cm (11 x 6.7 x 10")

DSCOCT - Soft case Dedolight soft case for Octodome Kit Weight: 2.6 kg (5.7 lb.) Size : 94 x 21 x 37 cm (37 x 8.3 x 12")



10.6" (27 cm)

29.5" (75 cm)

DSC400 - Soft case Soft case for DLH400D and DEB400 electronic ballast Weight: 4.2 kg (9.3") Size: 42 x 33 x 39 cm (16.5 x 13 x 15.4")

DSC1-200 - Soft Case Dedolight soft case for S200-2 sundance kit Weight: 4 kg (8.8 lb.) Size: 60 x 25.5 x 30 cm (23.6 x 10 x 11.8")

**DSC2-200** - Soft Case Dedolight soft case for S200-3 sundance kit Weight: 3.3 kg (7.3 lb.) Size: 75 x 29 x 32 cm (29.5 x 11.4 x 12.6")

-59-

11.4" (29 cm)

# DEDOLIGHT KITS

### Soft Case Kits

- · Mainly intended for mobile crews
- Compact, sturdy, lightweight, versatile

The soft case kits offer half the weight and less than half the size of most traditional travel kits from other manufacturers.

Light output is comparable to much larger traditional instruments but offer a higher degree of control, efficiency and versatility with significantly lower power consumption.

Each kit contains a soft light source for soft key lighting and several high precision focusing dimmable Dedolights.

Interior and exterior applications require the need for versatility of powering from mains as well as from a battery. The DLH4 light head and the DLH1X150S soft light can be powered from mains with the appropriate DT24-1 dimmable power supply. The attachment of an adapter cable will allow them to operate with a battery belt, on board battery or the cigarette lighter of a car.

The DLHM4-300 lights are even more compact, quicker to set up and contain a built-in dimmable power supply. This fixture is designed for mains power only.

The DT24-1 in line dimmable power supplies are available in three mains powered versions.

E - (Europe) 230/240 VAC U - (USA) 117 VAC

J - (Japan) 100 VAC

The DLHM4-300 dimmable light heads are available in four mains powered versions:

E - (Europe) 230 VAC E+ - (Australia) 240 VAC U - (USA) 117 VAC J - (Japan) 100 VAC

Mains powered soft lights may be used with lamps of the required voltage. Depending on your desire to accomplish more refined and elaborate lighting setups, each kit is offered in three versions. Basic, standard and master kits. Most standard and master kits include one Imager projection attachment which can be used for highly defined light shapes or for gobo projections on otherwise dull backgrounds.

Dedolight soft cases are extremely robust and offer excellent protection of the equipment even if used as checked baggage during airline transport (one of the ultimate tests of ruggedness).

### **Hard Case Kits**

- Designed for all lighting applications
- Compact, sturdy, lightweight, versatile

These portable kits are compact, sturdy, lightweight and versatile. Smaller in size and weight than most traditional lighting kits.

Light output is comparable to much larger traditional instruments but offer a higher degree of control, efficiency and versatility with significantly lower power consumption.

Interior and exterior applications require the need for versatility of powering from mains as well as from a battery. The K12 and K24 kits supply power to three (150W) or four (100W) DLH4 light heads from a single master power supply. Input voltage is switchable from 100-255 VAC in five volt steps for world wide use. A voltage indicator allows the precise setting of the power supply to match actual voltage levels in different locations and compensate for voltage drops in long supply lines. This guarantees exact color temperature in calibrated steps.

Our hard transport cases are heavy duty, yet lightweight to safely transport and store all Dedolight equipment. They feature custom interiors and are moulded of shock resistant, high density polyethylene to withstand long distance travel and unpredictable handling.

		kit code	K400DB	K400DS	S400D	K436	K3x650B	K3x650S	K3x400DB	K3x400DS
code	description								 	
DLH400D	Light head HMI 400/575W		1	1	1				3	3
DLH650	Light head 650W Tungsten						3	3		
DLH436	Light head 400W 36V					1				
DEB400D	Electronic Ballast		1	1	1				3	3
DPOW400D	Light head Cable		1	1	1				3	3
DEB400H	Ballast Holder			1	1					3
035	Super Clamp			1	1					3
DT36-1	Power supply 36V					1				
DPOW436	Light head Cable					1				
									_	-
DFH400	Filter holder		1	1	1	1	3	3	3	3
DBD400	Barn door		1	1	1	1	3	3	3	3
DLS400	Light shield ring		1	1	1	1	3	3	3	3
DGRADF400-06	Graduated Glass Filter			1				2		2
DSCK400	Scrim Kit		1	1	1	1	3	3	3	3
DSCP400	Scrim Pouch		1	1	1	1	3	3	3	
DL400HRB	Lamp 400W Day		1	1	1				3	3
DL650T27							5	5		
36DL400LL						2				
DST400	Stand							3		3
DSCST	Stand bag							1		1
DCHD 400	Hard Case 400/436		1	1		1				
DSC400	Soft Case 400			-	1	-				
DCHD3X6	Hard Case 3x650	-					1	1		
DCHD3X4	Hard Case 3X400								1	1

# SERIES 400 KITS

⋇



貒

-61-

# HARD CASE/SOFT CASE DAYLIGHT





#### K400DB Basic 400/575W HMI Kit

- DLH400D
- DEB400D 1 1

1

1

1

1

1

1

1

1 1

1

1

1

1

1

1 1

1

1

Electronic Ballast 400/575W HMI Light head cable

Light shield ring

Scrim kit

Scrim pouch

Light head 400/575W HMI

- DPOW400D DFH400
  - Filter holder Barn door
- **DBD400**
- DLS400
- DSCK400 1
- 1 DSCP400 1
  - DL400HRB HMI lamp 400W blackened

DCHD400 Hard case

Weight: 14.9 kg (32.9 lb.) Size: 57 x 43 x 26 cm (22.5 x 17 x 10")

### K400DS Standard 400/575W HMI Kit

DLH400D Light head 400/575W HMI DEB400D DPOW400D DFH400 DBD400 DLS400 DEB400H 035 DGRADF400-06

Electronic Ballast 400/575W HMI Light head cable Filter holder Barn door Light shield ring **Ballast mounting bracket** Super clamp Graduated glass filter Scrim kit Scrim pouch HMI lamp 400W blackened Hard case

Weight: 15.3 kg (33.6 lb.) Size: 57 x 43 x 24 cm (22.5 x 17 x 10")

DSCK400

DSCP400

DCHD400

DL400HRB

### S400D Standard 400/575W HMI Kit

DLH400D Light head 400/575W HMI 1 DEB400D Electronic Ballast 400/575W HMI 1 Light head cable DPOW400D 1 1 DFH400 Filter holder DBD400 Barn door 1 1 DLS400 Light shield ring 1 DEB400H Ballast mounting bracket 1 035 Super clamp DSCK400 1 Scrim kit DSCP400 1 Scrim pouch HMI lamp 400W blackened DL400HRB 1 DSC400 1 Soft case

Weight: 13.2 kg (29.1 lb.) Size: 42 x 33 x 40.5 cm (16.5 x 13 x 16")





-62-



# HARD CASE DAYLIGHT

-63-

 $\gg$ 

# HARD CASE DAYLIGHT





#### K3x400DB Basic 400/575W HMI Kit

3	DLH400D	

DEB400D

Light head 400/575W HMI Electronic Ballast 400/575W HMI

Light head cable

Light shield ring

Filter holder

Barn door

Scrim kit

- DPOW400D
- DFH400
- DBD400
- DLS400
- DSCK400
- DSCP400
- 3 3
  - DL400HRB DCHD3x4

Scrim pouch HMI lamp 400W blackened Hard case

Weight: 39.8 kg (87.4 lb.) Size: 105 x 53 x 31 cm (41.3 x 21 x 12.3")

### K3x400DS Standard 400/575W HMI Kit

DLH400D Light head 400/575W HMI 3 Electronic Ballast 400/575W HMI DEB400D 3 3 DPOW400D DEB400H 3 3 035 3 DFH400 Filter holder 3 DBD400 Barn door 3 DLS400 2 DGRADF400-06 3 DSCK400 Scrim kit 3 DSCP400 3 **DST400** Stand DSCST Stand bag 1 3 DL400HRB DCHD3x4 Hard case 1

Light head cable Ballast mounting bracket Super clamp Light shield ring Graduated glass filter Scrim pouch HMI lamp 400W blackened

Weight: 47.8 kg (105.4 lb.) Size: 105 x 53 x 31 cm (41.3 x 21 x 12.3")





# SOFT CASE OCTODOME

### DSOCTD Octodome Daylight Kit

- 1 DLH400S 1 DL400HR
- 1 DEB400D 1 DPOW400D
- 1 DEB400H
- 1 035
- 1 DSBOCT
- 1 DSB001 1 DST400S
- 1 DSCOCT
- Ballast mounting bracket Super clamp Octodome Stand Soft case

Light head cable

Soft light head 400/575W HMI

Electronic Ballast 400/575W HMI

HMI lamp 400/575W clear

Weight: 12.5 kg (27.3 lb.) Size: 94 x 34 x 20 cm (37 x 13.4 x 7.9")

### DSOCTT Octodome Tungsten Kit

- 1DLH1000SPLUS1000W Halogen soft light head<br/>with 7m cable1DSB0CTOctodome1DST400SStand
- 1 DSCOTC Soft case

### Lamp for DLH1000SPLUS not included

Weight: 8.5 kg (18.6 lb.) Size: 94 x 34 x 20 cm (37 x 13.4 x 7.9")





#### DSOCTDT Octodome Daylight/Tungsten Kit

1	DLH400S	Soft light head 400/575W HMI					
1	DL400HR	HMI lamp 400/575W clear					
1	DLH1000SPLUS	Halogen soft light head					
		with 7m cable					
1	DEB400D	Electronic Ballast 400/575W HMI					
1	DPOW400D	Light head cable					
1	DEB400H	Ballast mounting bracket					
1	035	Super clamp					
1	DSBOCT	Octodome					
1	DST400S	Stand					
1	DSCOCT	Soft case					
Lam	Lamp for DLH1000SPLUS not included						

Lamp for DLH1000SPLUS not included Weight: 13.8 kg (30 lb.) Size: 94 x 34 x 20 cm (37 x 13.4 x 7.9")

-65-

# hard case imager 400





### KDP400KU Imager Kit

1 1	DP400CON DP400U	
1 1	DP400LH DP400-185	

DP400GH

DCDP400

1 1

Condenser Universal receptacle for gobo holder, shutter leaves or iris Lens holder barrel Lens 185 mm Gobo holder Hard case

Weight: 5.9 kg (13 lb.) Size: 46.5 x 35 x 25 cm (18.3 x 13.8 x 10")

### KDP400KFS Imager Kit

- 1 DP400CON
- 1 DP400FS
- DP400LH

DP400-185

1

1 1

Framing shutter module with built-in shutter leaves Lens holder barrel Lens 185 mm Hard case

Condenser

DCDP400 Weight: 6.3 kg (13.9 lb.) Size: 46.5 x 35 x 25 cm (18.3 x 13.8 x 10")



-66-

# HARD CASE DEDOPAR AND DEDOCOOL



### KPAR Dedopar 400/575W HMI Kit

1	DPAR	Dedopar light head with reflector
1	DPAR-S	Direct/soft attachment
1	DSR1-8	Speed ring for soft boxes
		with 4 or 8 rods
1	DSBSM	Dedoflex silver dome, medium
1	DPARBD	Barn door
1	DPARD1	Spread lens, flood
1	DPARD2	Spread lens, spot
1	DPARD3	Spread lens, medium
1	DEB400D	Electronic Ballast 400/575W HMI
1	DPOW400D	Light head cable
1	DL400HR	HMI Lamp 400W clear
1	DCPAR	Hard case
Weig	(ht: 14.9 kg (32.9 lb.)	

Size: 58 x 42 x 29 cm (22.8 x 17 x 11.4")

### KPAR-1 Dedopar 400/575W HMI Kit

1	DPAR	Dedopar light head with reflector
1	DPARBD	Barn door
1	DPARD1	Spread lens, flood
1	DPARD2	Spread lens, spot
1	DPARD3	Spread lens, medium
1	DEB400D	Electronic Ballast 400/575W HMI
1	DPOW400D	Light head cable
1	DL400HR	HMI Lamp 400W clear
1	DCPAR	Hard case
Wei	ght: 14 kg (30.9 lb.)	

Size: 58 x 42 x 29 cm (22.8 x 17 x 11.4")







### COOLSET Dedocool Cool Light Kit

2	COOLH	Dedocool light head
1	COOLT3	Transformer with mains cable
2	DBD	Barn door
2	DST	Stand
4	COOLAMP	Lamp 24V 250W
1	DCHDCOOL	Hard case
Weig	ght: 17.4 kg (38.4 lb.)	
Size	: 57 x 43 x 26 cm (22	2.5 x 17 x 10")

#### COOLSET Deduction Cool Eight Ait

5	7	-	

# SUNDANCE

### Sundance Kits


Unique versatility for the demanding team on the move. Converts from daylight to tungsten operation:

- The DLH200D daylight focusing light head can be changed to tungsten balance by either installing a DTFC tungsten conversion filter or by changing to the DL200THR lamp
- The DLH200S daylight soft light can be quickly and easily changed to tungsten balance by installing the DL200THR lamp

The unique DL200THR ceramic 3200°K lamp, operates with the same DEB200 flicker free ballast as used with the daylight balanced lamp.

		kit code	K200-1	K200-3	S200-2	S200-2M	S200-3
code	description						
DLH200D	Light head		1	2	1	1	2
DBD	Barn door		1	2	1	1	2
DPLS	Light Shield Ring		1	2	1	1	2
DFH	Filter Holder						
DTCF	Tungsten Conv. Filter			2	1	1	2
DL200DHRB	Lamp day Black Tip		1	2	1	1	2
DLH200S	Light head			1	1	1	1
DSBSS	Silver Dome, Small			1	1		
ACGRIDS	Grid, Small						
DSBWS	White Dome, Small						
DSBSM	Silver Dome, Medium					1	1
ACGRIDM	Grid, Medium						
DSBWM	White Dome, Medium						
DL200DHR	Lamp day Clear			1	1	1	1
DL200THR	Lamp 3200° tungsten			1	1	1	1
DEB200D	Ballast / Cables		1	3	2	2	3
DEBSH&035	Holder&Clamp					_	
DST	Stand			3	2	2	3
DEBBAT	Ballast f. ext. BAT						
DEBBATAB	Ballast f. Anton Bauer						
DEBBATPAG	Ballast f. PAG BAT						
DCHD200-1	Hard case		1				
DCHD200-1 DCHD200-3	Hard case		-	1			
DSC1-200	Soft case				1		
DSC2-200	Soft case					1	1
D3C2-200	Soft case					1	'





# HARD CASE SUNDANCE

## K200-1 Sundance Kit HMI/Tungsten

1	DLH200D	Light head 200W HMI
1	DEB200D	Electronic Ballast 200W HMI
1	DPOW200D	Light head cable
1	DBD	Barn door
1	DPLS	Light shield ring
1	DL200DHRB	HMI lamp 200 W daylight blackened
1	DCHD200-1	Hard case

Weight: 6.1 kg (13.5 lb.)

Size: 46 x 33 x 22 cm (18 x 13 x 8.6")

### K200-3 Sundance Kit HMI/Tungsten

2	DLH200D	Light head 200W HMI
1	DLH200S	Soft light head 200W HMI
3	DEB200D	Electronic Ballast 200W HMI
3	DPOW200D	Light head cable
1	DSBSS	Silver dome small
2	DBD	Barn door
2	DPLS	Light shield ring
2	DTCF	Tungsten conversion filter
2	DL200DHRB	HMI lamp 200W daylight
		blackened
1	DL200THR	Ceramic tungsten Lamp 200W
1	DL200DHR	HMI lamp 200W daylight clear
3	DST	Stand
1	DCHD200-3	Hard case
Mai	abt. 19 2 kg (10 2 lb	)

Weight: 18.3 kg (40.3 lb.) Size: 58 x 43 x 29 cm (22.8 x 17 x 11.4")



-69-

# SOFT CASE SUNDANCE







### S200-2 Sundance Kit HMI/Tungsten

1	DLH200D	Light head 200W HMI
1	DLH200S	Soft light head 200 W HMI
2	DEB200D	Electronic ballast 200W HMI
1	DPOW200D	Light head cable
1	DSBSS	Silver dome small
1	DBD	Barn door
1	DPLS	Light shield ring
1	DTCF	Tungsten conversion filter
1	DL200DHRB	HMI lamp 200W daylight
		blackened
1	DL200THR	Ceramic tungsten lamp 200W
1	DL200DHR	HMI lamp 200W daylight clear
2	DST	Stand
1	DSC1-200	Soft case
Weig	ght: 10.0 kg (22.0 lb)	
Size	: 60 x 24 x 25.5 cm	(23.6 x 9.5 x 10")
S2(	00-2M Sundanc	e Kit HMI/Tungsten

1	DLH200D	Light head 200W HMI
1	DLH200S	Soft light head 200W HMI
2	DEB200D	Electronic ballast 200W HMI
2	DPOW200D	Light head cable
1	DSBSM	Silver dome, medium
1	DBD	Barn door
1	DPLS	Light shield ring
1	DTCF	Tungsten conversion filter
1	DL200DHRB	HMI lamp 200W daylight
		blackened
1	DL200THR	Ceramic tungsten lamp 200W
1	DL200DHR	HMI lamp 200W daylight clear
2	DST	Stand
1	DSC2-200	Soft case
Weight:	10.5 kg (23.2 lb.)	

Size: 75 x 27 x 29 cm (29.5 x 10.6 x 11.4")

### S200-3 Sundance Kit HMI/Tungsten

2	DLH200D	Light head 200W HMI
1	DLH200S	Soft light head 200W HMI
3	DEB200D	Electronic ballast 200W HMI
3	DPOW200D	Light head cable
1	DSBSM	Silver dome, medium
2	DBD	Barn door
2	DPLS	Light shield ring
2	DTCF	Tungsten conversion filter
2	DL200DHRB	HMI lamp 200W daylight
		blackened
1	DL200THR	Ceramic tungsten lamp 200W
1	DL200DHR	HMI lamp 200W daylight clear
3	DST	Stand
1	DSC2-200	Soft case
Weight:	13.9 kg (30.6 lb.)	

Size: 75 x 27 x 29 cm (29.5 x 10.6 x 11.4")

# HARD CASE TUNGSTEN CLASSIC

		kit code	012B	C217	K12M	K24B	K24S	K24M	KAC24B	KAC24S	KAC24M	KAIB	KAIS	KAIM	KA24B	KA24S	KA24M	KA24M	KA24-4B	KA24-4M
ode	description																			
DLH4	Light head	4	4 4	4	4	3	3	3				4	4	4	3	3	3	3	4	4
DLHM4-300	Light head w. Transf.			_					4	4	4				_					
DIMTA3	12V in line P. S.	-			_							4	4	4	-					
DT24-1	24V in line P. S.			+		 									3	3	3	3	4	4
DT12-4	12V 4 output		1	1	1															
DT24-3	24V 3 output			+		1	1	1							-					
DPOW3	Cable DLH4	4	4 6	6	6	3	6	6												
DXBAT4-3	Battery Cable		1	1	1															
DCAR3	Cigarette lighter adap	ter		1	1															
DBD	Barn door	4	4 4	4	4	3	3	3	4	4	4	4	4	4	3	3	3	3	4	4
OPLS	Light shield ring	$\top$		2	4		2	3		2	4				$\uparrow$	2	3	3	4	4
DCF	Daylight Conversion			1	4		3	3		4	4					3	3	3		
OSCK	Scrim Kit							1			1									
SCP	Scrim Pouch							1			1									
GRADF06	Graduated Glass Filte	er						1			1						1	1		
DFH	Filter holder		4	4	4		3	3		4	4		4	4		3	4	4	4	4
GMB	Gel, mixed blue			1									1	1						
DGMD	Gel, mixed diffusion			1	1		1	1		1	1		1	1		1	1	1		
DGW	Gel, warm tone				1			1			1			1			1	1		
)P1	Projection Attachmer	nt		T				1		1	1		1	1		1	1	1		1
OPGH	Gobo holder							1		1	1		1	1		1	1	1		1
PFS	Framing shutter blad	es						1		1	1		1	1		1	1	1		1
PIR	Iris	_						1		1	1		1	1	_	1	1	1		1
DST	Stand	4	4 4	4	4	3	3	3	4	4	4	4	4	4	3	3	3	3	4	4
OSTFX	Stand extension	$\neg$	-	1	2		1	2		1	2		1	2	+	1	2	2	1	1
DH2	Wallholder	-	1 2	2	2		2	2	1	2	2	1	2	2	1	2	2	2	1	1
CLAMP1	Clamp	-	1 2	2	2		1	2	1	2	2	1	1	2	1	2	2	2	1	2
DV6B	Suction Mount			1	1		1	1			1			1			1	1		
DL150	24V 150W Lamp					6	6	10	6	8	10				6	8	10	10	8	8
DL100	12V 100W Lamp	(	6 8	3	10							6	8	10						
L50	12V 50W Lamp		2	2	4															
DL20	12V 20W Lamp		4	2	4															
DLBOX	Plastic Box		1 2	2	3	1	2	3	1	3	3	1	2	3	1	2	2	2	2	2
OCHD	Hard case		1	1	1	1	1	1												
DCHDM4	Hard case								1	1	1									
OCHDKA1	Hard case											1	1	1	1	1	1	1		
DCHDKA1C	Hard case																		1	1

-71-

# HARD CASE TUNGSTEN CLASSIC

#### K12 100W 12V Halogen Kits

One DT12-4 master control unit operates four DLH4 light heads with 12V/100W lamps. Input voltage on the control unit can be adjusted from 100 to 255 VAC. Color temperature and intensity is switchable in three calibrated steps for each light head.

### K12B Basic 100W 12V Halogen Kit

4	DLH4	Light head Aspherics <sup>2</sup>			
1	DT12-4	Power supply 4 x 10-12V			
4	DPOW3	Light head cable			
1	DXBAT4-3	Battery cable			
4	DBD	Barn door			
4	DST	Stand			
1	DH2	Wallholder			
1	CLAMP1	Clamp			
6	DL100	Halogen lamp 12V 100W			
1	DLBOX	Plastic box			
1	DCHD	Transport hard case			
Weight: 20.2 kg (44.5 lb)					
Size: 57 x 43 x 26 cm (22.5 x 17 x 10.25")					

### K12S Standard 100W 12V Halogen Kit

4	DLH4	Light head Aspherics <sup>2</sup>		
1	DT12-4	Power supply 4 x 10-12V		
6	DPOW3	Light head cable		
1	DXBAT4-3	Battery cable		
1	DCAR3	Cigarette lighter adapter		
4	DBD	Barn door		
2	DPLS	Light shield ring		
4	DFH	Filter holder		
1	DGMD	Gel filter set - Mixed diffusion		
1	DGMB	Gel filter set - Mixed blue		
4	DST	Stand		
1	DSTFX	Flexible stand extension		
2	DH2	Wallholder		
2	CLAMP1	Clamp		
1	DV6B	Vacuum mount		
8	DL100	Halogen lamp 12V 100W		
2	DL50	Halogen lamp 12V 50W		
2	DL20	Halogen lamp 12V 20W		
2	DLBOX	Plastic box		
1	DCHD	Transport hard case		
Weight: 22.3 kg (49.1 lb)				
Size: 57 x 43 x 26 cm (22.5 x 17 x 10.25")				

#### K12M Master 100W 12V Halogen Kit

	4	DLH4	Light head Aspherics <sup>2</sup>	
	1	DT12-4	Power supply 4 x 10-12V	
	6	DPOW3	Light head cable	
	1	DXBAT4-3	Battery cable	
	1	DCAR3	Cigarette lighter adapter	
	4	DBD	Barn door	
	4	DPLS	Light shield ring	
	4	DDCF	Dichroic Daylight conversion filter	
	4	DFH	Filter holder	
	1	DGMD	Gel filter set - Mixed diffusion	
	1	DGW	Gel filter set - Warm tone	
	4	DST	Stand	
	2	DSTFX	Flexible stand extension	
	2	DH2	Wallholder	
	2	CLAMP1	Clamp	
	1	DV6B	Vacuum mount	
	10	DL100	Halogen lamp 12V 100W	
	4	DL50	Halogen lamp 12V 50W	
	4	DL20	Halogen lamp 12V 20W	
	3	DLBOX	Plastic box	
	1	DCHD	Transport hard case	
Weight: 22.6 kg (49.8 lb)				
Size: 57 x 43 x 26 cm (22.5 x 17 x 10.25")				



業

#### K24 150W 24V Halogen Kits

One DT24-3 master control unit operates three DLH4 light heads with 24V/150W lamps. Input voltage on the control unit can be adjusted from 100 to 255 VAC. Color temperature and intensity is switchable in three calibrated steps for each light head.

#### K24B Basic 150W 24V Halogen Kit

3	DLH4	Light head Aspherics <sup>2</sup>	
1	DT24-3	Power supply 3 x 17.4 - 24.5 V	
3	DPOW3	Light head cable	
3	DBD	Barn door	
3	DST	Stand	
6	DL150	Halogen lamp 24V 150W	
1	DLBOX	Plastic box	
1	DCHD	Transport hard case	
Weight: 17.3 kg (38.4 lb.)			
Size: 57 x 43 x 26 cm (22.5 x 17 x 10.25")			

#### K24S Standard 150W 24V Halogen Kit

3	DLH4	Light head Aspherics <sup>2</sup>
1	DT24-3	Power supply 3 x 17.4 - 24.5V
6	DPOW3	Light head cable
3	DBD	Barn door
2	DPLS	Light shield ring
3	DDCF	Dichroic daylight conversion filter
3	DFH	Filter holder
1	DGMD	Gel filter set - Mixed diffusion
3	DST	Stand
1	DSTFX	Flexible stand extension
2	DH2	Wallholder
1	CLAMP1	Clamp
1	DV6B	Vacuum mount
6	DL150	Halogen lamp 24V 150W
2	DLBOX	Plastic box
1	DCHD	Transport hard case
Wei	ght: 20.0 kg (44.0 lb.	)
Size	e: 57 x 43 x 26 cm (2	2.5 x 17 x 10.25")

#### K24M Master 150W 24V Halogen Kit

~	DUUA	Light based As when the 2
3	DLH4	Light head Aspherics <sup>2</sup>
1	DT24-3	Power supply 3 x 17.4 - 24.5V
6	DPOW3	Light head cable
3	DBD	Barn door
3	DPLS	Light shield ring
3	DDCF	Dichroic daylight conversion filter
1	DSCK	Scrim kit
1	DSCP	Scrim pouch
1	DGRAF06	Graduated glass filter
3	DFH	Filter holder
1	DGW	Gel filter set - Warm tone
1	DGMD	Gel filter set - Mixed diffusion
1	DP1	Projection attachment
1	DPGH	Gobo holder
1	DPFS	Framing shutter blades
1	DPIR	Iris
3	DST	Stand
2	DSTFX	Flexible stand extension
2	DH2	Wallholder
2	CLAMP1	Clamp
1	DV6B	Vacuum mount
10	DL150	Halogen lamp 24V 150W
3	DLBOX	Plastic box
1	DCHD	Transport hard case
Weig	ght: 21.0 kg (46.3 lb.	)

Size: 57 x 43 x 26 cm (22.5 x 17 x 10.25")



洣

#### KAC24 150W 24V Halogen Kits

Four DLHM4-300 light heads with integrated, dimmable, electronic transformers work with 24V/150W lamps. The DLHM4-300 light heads are available in four different mains voltage versions:

for 230VAC, add suffix "E"

- for 240VAC, add suffix "E+"
- for 117VAC, add suffix "U"
- for 100VAC, add suffix "J"

#### KAC24B Basic 150W 24V Halogen Kit

4	DLHM4-300	Light head Aspherics <sup>2</sup> with built-in
		dimmable power supply
4	DBD	Barn door
4	DST	Stand
1	DH2	Wallholder
1	CLAMP1	Clamp
6	DL150	Halogen lamp 24V 150W
1	DLBOX	Plastic box
1	DCHDM4	Transport hard case
We	ight: 14.7 kg (32.4	lb.)
Siz	e: 57 x 43 x 22 cm	(22.5 x 17 x 8.75")

#### KAC24S Standard 150W 24 V Halogen Kit

4	DLHM4-300	Light head Aspherics <sup>2</sup> with built-in
		dimmable power supply
4	DDD	Barn door
4	DBD	Barn door
2	DPLS	Light shield ring
4	DDCF	Dichroic daylight conversion filter
4	DFH	Filter holder
1	DGMD	Gel filter set - Mixed diffusion
1	DP1	Projection attachment
1	DPGH	Gobo holder
1	DPFS	Framing shutter blade
1	DPIR	Iris
4	DST	Stand
1	DSTFX	Flexible stand extension
2	DH2	Wallholder
2	CLAMP1	Clamp
8	DL150	Halogen lamp 24V 150W
3	DLBOX	Plastic box
1	DCHDM4	Transport hard case
Weig	ght: 15.8 kg (34.9 lb.)	)
Size	: 57 x 43 x 22 cm (2)	2.5 x 17 x 8.75")
	,	-

#### KAC24M Master 150W 24V Halogen Kit

4	DLHM4-300	Light head Aspherics <sup>2</sup> with built-in dimmable power supply
4	DBD	Barn door
4	DPLS	Light shield ring
4	DDCF	Dichroic daylight conversion filter
1	DSCK	Scrim kit
1	DSCP	Scrim pouch
1	DGRADF06	Graduated glass filter
4	DFH	Filter holder
1	DGMD	Gel filter set - Mixed diffusion
1	DGW	Gel filter set - Warm tone
1	DP1	Projection attachment
1	DPGH	Gobo holder
1	DPFS	Framing shutter blade
1	DPIR	Iris
4	DST	Stand
2	DSTFX	Flexible stand extension
2	DH2	Wallholder
2	CLAMP1	Clamp
1	DV6B	Vacuum mount
10	DL150	Halogen lamp 24V 150W
3	DLBOX	Plastic box
1	DCHDM4	Transport hard case
Weig	ght:	16.8 kg (37.0 lb.)
Size	:	57 x 43 x 22 cm (22.5 x 17 x 8.75")





⋇

#### KA1 100W 12V Halogen Kits 230/240VAC

Four DLH4 light heads work with dimmable, in line, electronic DIMTA3 power supplies and 12V/100W DL100 lamps. The DIMTA3 in line power supplies are available in 230V and 240V versions:

for the 230VAC version, add suffix "E" for the 240VAC version, add suffix "E+"

# KA1B Basic 100W Halogen Kit 230/240VAC

4	DLH4	Light head Aspherics <sup>2</sup>
4	DIMTA3	Dimmable electronic power supply
		12V 230VAC or 12V 240VAC
4	DBD	Barn door
4	DST	Stand
1	DH2	Wallholder
1	CLAMP1	Clamp
6	DL100	Halogen lamp 12V 100W
1	DLBOX	Plastic box
1	DCHDKA1	Transport hard case
We	ight: 10.8 kg (23.8 lb	.)
1 6 1 1	CLAMP1 DL100 DLBOX DCHDKA1	Clamp Halogen lamp 12V 100W Plastic box Transport hard case

Size: 57 x 43 x 22 cm (22.4 x x 16.9 x 8.7")

# KA1S Standard 100W Halogen Kit 230/240VAC

4	DLH4	Light head Aspherics <sup>2</sup>
4	DIMTA3	Dimmable electronic power supply
		12V 230VAC or 12V 240VAC
4	DBD	Barn door
4	DFH	Filter holder
1	DGMB	Gel filter set - Mixed blue
1	DGMD	Gel filter set - Mixed diffusion
1	DP1	Projection attachment
1	DPGH	Gobo holder
1	DPFS	Framing shutter blades
1	DPIR	Iris
4	DST	Stand
1	DSTFX	Flexible stand extension
2	DH2	Wallholder
1	CLAMP1	Clamp
8	DL100	Halogen lamp 12V 100W
2	DLBOX	Plastic box
1	DCHDKA1	Transport hard case
Wei	ght: 11.7 kg (25.7 lb	.)
Size	e: 57 x 43 x 22 cm (2	22.4 x x 16.9 x 8.7")

# KA1M Master 100W Halogen Kit 230/240VAC

4	DLH4	Light head Aspherics <sup>2</sup>
4	DIMTA3	Dimmable electronic power supply
		12V 230VAC or 12V 240VAC
4	DBD	Barn door
4	DFH	Filter holder
1	DGMB	Gel filter set - Mixed blue
1	DGMD	Gel filter set - Mixed diffusion
1	DGW	Gel filter set - Warm tone
1	DP1	Projection attachment
1	DPGH	Gobo holder
1	DPFS	Framing shutter blades
1	DPIR	Iris
4	DST	Stand
2	DSTFX	Flexible stand extension
2	DH2	Wallholder
2	CLAMP1	Clamp
1	DV6B	Vacuum mount
10	DL100	Halogen lamp 12V 100W
3	DLBOX	Plastic box
1	DCHDKA1	Transport hard case
Wei	ght: 12.5 kg (27.4 lb.	)
Size	e: 57 x 43 x 22 cm (2	2.4 x x 16.9 x 8.7")



⋇



#### KA24 150W 24V Halogen Kits

Three DLH4 light heads work with in line, dimmable DT24-1 power supplies to be used with 24V/150W DL150 lamps. The DT24-1 in line power supplies are available for three different mains voltages.

Europe - 230/240 VAC, add suffix "E" USA - 117 VAC, add suffix "U" Japan - 100 VAC, add suffix "J"

#### KA24B Basic 150W 24V Halogen Kit

3	DLH4	Light head Aspherics <sup>2</sup>
3	DT24-1	Dimmable electronic power
		supply 24V
3	DBD	Barn door
3	DST	Stand
1	DH2	Wallholder
1	CLAMP1	Clamp
6	DL150	Halogen lamp 24V 150W
1	DLBOX	Plastic box
1	DCHDKA1	Transport hard case
Wei	ght: 13.3 kg (29.3 lb.	)
Size: 57 x 43 x 22 cm (22 5 x 17 x 8 75")		

#### KA24S Standard 150W 24V Halogen Kit

З	DLH4	Light head Aspherics <sup>2</sup>
3	DT24-1	Dimmable electronic power
		supply 24V
3	DBD	Barn door
2	DPLS	Light shield ring
3	DDCF	Dichroic daylight conversion filter
3	DFH	Filter holder
1	DGMD	Gel filter set - Mixed diffusion
1	DP1	Projection attachment
1	DPGH	Gobo holder
1	DPFS	Framing shutter blades
1	DPIR	Iris
3	DST	Stand
1	DSTFX	Flexible stand extension
2	DH2	Wallholder
2	CLAMP1	Clamp
8	DL150	Halogen lamp 24V 150W
2	DLBOX	Plastic box
1	DCHDKA1	Transport hard case

Weight: 14.4 kg (31.7 lb.) Size: 57 x 43 x 22 cm (22.5 x 17 x 8.75")

#### KA24M Master 150W 24V Halogen Kit

3	DLH4	Light head Aspherics <sup>2</sup>
3	DT24-1	Dimmable electronic power
		supply 24V
3	DBD	Barn door
3	DPLS	Light shield ring
3	DDCF	Dichroic daylight conversion filter
1	DGRADF06	Graduated glass filter
4	DFH	Filter holder
1	DGMD	Gel filter set - Mixed diffusion
1	DGW	Gelt filter set - Warm tone
1	DP1	Projection attachment
1	DPGH	Gobo holder
1	DPFS	Framing shutter blades
1	DPIR	Iris
3	DST	Stand
2	DSTFX	Flexible stand extension
2	DH2	Wallholder
2	CLAMP1	Clamp
1	DV6B	Vacuum mount
10	DL150	Halogen lamp 24V 150W
2	DLBOX	Plastic box
1	DCHDKA1	Transport hard case
Weig	(ht: 14.5 kg (32.1 lb.)	
Size	: 57 x 43 x 22 cm (22	2.5 x 17 x 8.75")



-76-

業

#### KA24-4 Four Light 150W 24V Kits

These kits come with four DLH4 light heads and four in line, dimmable DT24-1 power supplies to be used with 24V/150W DL150 lamps. DT24-1 in line transformers are available for three different mains voltages: Europe - 230/240 VAC, add suffix "E" USA - 117 VAC, add suffix "U" Japan - 100 VAC, add suffix "J"

KA24-4B Basic Four Light 150W 24V Kit

### 4 DI U4 Light head Apphariae?

4	DLH4	Light head Aspherics <sup>2</sup>
4	DT24-1	Dimmable electronic power
		supply 24V
4	DBD	Barn door
4	DPLS	Light shield ring
4	DFH	Filter holder
4	DST	Stand
1	DSTFX	Flexible stand extension
1	DH2	Wallholder
1	CLAMP1	Clamp
8	DL150	Halogen lamp 24V 150W
2	DLBOX	Plastic box
1	DCHDKA1C	Transport hard case

Weight: 15.2 kg (33.4 lb.) Size: 57 x 43 x 22 cm (22.5 x 17 x 8.75")

#### KA24-4M Master Four Light 150W 24V Kit

4	DLH4	Light head Aspherics <sup>2</sup>
4	DT24-1	Dimmable electronic power
		supply 24V
4	DBD	Barn door
4	DPLS	Light shield ring
4	DFH	Filter holder
1	DP1	Projection attachment
1	DPGH	Gobo holder
1	DPFS	Framing shutter blades
1	DPIR	Iris
4	DST	Stand
1	DSTFX	Flexible stand extension
1	DH2	Wallholder
2	CLAMP1	Clamp
8	DL150	Halogen lamp 24V 150W
2	DLBOX	Plastic box
1	DCHDKA1C	Transport hard case

Weight: 15.7 kg (34.6 lb.) Size: 57 x 43 x 22 cm (22.5 x 17 x 8.75")





#### Dedolight SuperMax Kit

The SuperMax kit is ideal when shooting commercials, table top and product photography where special effects are to be created with projection attachments. A two case combination of the K12 master lighting kit and the KX accessory kit. A full array of projection attachment, lenses and numerous accessories are included.

#### Case 1: K12M Master 100W 12V Halogen Kit

4	DLH4	Light head Aspherics <sup>2</sup>
1	DT12-4	Power supply 4 x 10-12V
6	DPOW3	Light head cable
1	DXBAT4-3	Battery cable
1	DCAR3	Cigarette lighter adapter
4	DBD	Barn door
4	DPLS	Light shield ring
4	DDCF	Dichroic daylight conversion filter
4	DFH	Filter holder
1	DGMD	Gel filter set - Mixed diffusion
1	DGMW	Gel filter set - Warm tone
4	DST	Stand
2	DSTFX	Flexible stand extension
2	DH2	Wallholder
2	CLAMP1	Clamp
1	DV6B	Vacuum mount
10	DL100	Halogen lamp 12V 100W
4	DL50	Halogen lamp 12V 50W
4	DL20	Halogen lamp 12V 20W
3	DLBOX	Plastic box
1	DCHD	Transport hard case
Weig	ght: 24.6 kg (54 lb.)	
Size	: 57 x 43 x 26 cm (22	2.5 x 17 x 10.25")

#### Case 2: KX - Accessory Kit

1	DP1	Projection attachment
2	DP2	Single function projection
		attachment
1	DP3	Projection attachment for slides
1	DPL60M	Lens 60 mm
1	DPLZ120M	Zoom lens 70-120mm
1	DPLZ150M	Zoom lens 85-150mm
1	DPL185M	Lens 185 mm
1	DPX	Extension tube
1	DPFS	Framing shutter blades
1	DPIR	Iris
3	DPGH	Gobo holder
4	DFH	Filter holder
2	DGRADF06	Graduated glass filter 0,6
2	DGRADF09	Graduated glass filter 0,9
1	DGMB8	Gel filter set - Mixed blue
1	DGB8	Gel filter set - Blue
1	DGMD	Gel filter set - Mixed diffusion
1	DGW	Gel filter set - Warm tone
1	DGCOL8	Gel filter set - Color effect
1	DGND8	Gel filter set - Neutral density
4	DPEYESET	Eye attachment
3	DLBOX	Plastic box
4	DSCD	Full scrim, double
4	DSCF	Full scrim, single
4	DSC1/2	Half scrim
2	DSCG	Graduated scrim
3	DSCP	Scrim pouch
1	DCHDX	Transport hard case
Weig	;ht: 9.8 kg (21.6 lb.)	
Size	: 57 x 43 x 22 cm (22	2.5 x 17 x 8.75)





業

		name	SMON012	SMON024-1	SMON024-300	SMON024P	Compact-B	Compact-S	Compact-M	Travollor_B	Traveller-S	Traveller-M		The Hustler-B	The Hustler-S	The Hustler-M	The Explorer	The Interviewer-R	The Interviewer-M
		code	SM12	SM241	SM24-300	SM24P	S1B	S1S	S1M	COR	220	S2M		S3B	S3S	S3M	S4	CER CER	S5M
code	description													_					
DLH4	Light head		1	1			1	1	1		_		_				3		
DLHM4-300	Light head w. Transf.				1	1	1	1	1	2	_	_	_	3	3	3		3	
DLH1000S	Soft light						1	1	1		1 1	1	_	1	1	1		1	1
DSBSS	Silver dome, small						1	1	1					1	1				
ACGRIDS	Grid, small							+	1		+								-
DSBSM	Silver dome, medium							<u> </u>		-	1 1	1				1		1	1
ACGRIDM	Grid, medium										+	1				1			1
DFT30 & DLTFH	Diffuser / Holder		1								+	1			1	1	1		1
			4								+								
DIMTA3	12V in line P. S.		1				4	-			+	_					-		_
DT24-1	24V in line P. S.			1			1	1	1		_	_	_	_			3		_
DXBAT4-3	Battery Cable						1	1	1		_	_	_	_			1		_
DCAR3	Cigarette lighter adapter						1	1	1		1	1	-	_			1		_
DBD	Barn door		1	1	1	1	2	2	2	3	3 3	3 3	3	3	3	3	3	3	3
DPLS	Light shield ring								2		3	3 3	3		3	3		3	3
DDCF	Dic. daylight conversion								2			3	3			3	3	3	3
DSCK	Scrim Kit								1		-	1				1		1	2
DGRADF06	Graduated filter																		1
DFH	Filter holder		1	1	1	1	2	2	2	3	3 3	3 3	3	3	3	3	3	3	3
DGMB	Gel, mixed blue																		
DGMD	Gel, mixed diffusion						1	1	1		1   1	1		1	1	1	1	1	1
DGW	Gel, warm tone											1				1		1	1
DP1	Drojection attachment					1		1	1					_	1	1			1
DP1 DPGH	Projection attachment Gobo holder					1		1	1		+	1	_		1	1		1	
DPGH	Framing shutter blades		-			1		1	2		+		_		1	1		1	_
DPFS	Iris						$\vdash$	<u> </u>			+					1			1
										_	+			-					
DST	Stand						3	3	3	4	1 4	. 2	ŀ	4	4	4	3		4
DSTFX	Stand extension							1	1		1	2	2	1	2	2	1	1	2
DH2	Wallholder											1				1			1
CLAMP1	Clamp								2		1	2	2		1	2	2	1	2
DL150	24V 150W Lamp			2	2	2	4	6	6	6	3 6	6 6		6	6	6	6	6	6
DL100	12V 100W Lamp		2	-		2	2	2	2		_	_	_	0			0		
HX800/EHF750	230V/117V Lamp	I	-				2	1	2		_	-	_	1	1				-
HX800/FEL1000	230V/117V Lamp		-				<u> </u>	+-	-		· '	1	_	- '-	<u> </u>	2		1	3
DLBOX	Lamp Box							1	1		1	_	_	1	1	1	1	1	
DSCM	Soft case Mono		1	1	1	1													
DSC1	Soft case Small						1	1	1		+			1					-
DSC2	Soft case Medium									-	1 1	1			1	1	1		
DSCXLW	Soft case Large		-					-										1	1

⋇







#### SM12 Mono 100W 12 Volt Halogen Kit

1	DLH4	Light head Aspherics <sup>2</sup>
1	DIMTA3	Dimmable electronic power supply
		230 VAC power supply add suffix E
		240 VAC power supply add suffix E+
1	DBD	Barn door
1	DFH	Filter holder
2	DL100	Halogen lamp 12V 100W
1	DSCM	Soft case
Wei	ght: 2.0 kg (4.3 lb.)	


Size: 28 x 17 25 cm (11 x 6.7 x 10")

#### SM24-1 Mono 150W 24V Halogen Kit

1	DLH4	Light head Aspherics <sup>2</sup>
1	DT24-1	Dimmable electronic power
		supply 24V
		230/240 VAC version add suffix E
		117 VAC version add suffix U
		100 VAC version add suffix J
1	DBD	Barn door
1	DFH	Filter holder
2	DL150	Halogen lamp 24V 150W
1	DSCM	Soft case
Weig	ght: 2.1 kg (4.7 lb.)	
Size	: 28 x 17 25 cm (11	x 6.7 x 10")

### SM24-300 Mono 150W 24V Halogen Kit

1	DLHM4-300	Light head Aspherics <sup>2</sup> with built-in dimmable electronic power supply 24V 230 VAC version add suffix E
		240 VAC version add suffix E+
		117 VAC version add suffix U
		100 VAC version add suffix J
1	DBD	Barn door
1	DFH	Filter holder
2	DL150	Halogen lamp 24V 150W
1	DSCM	Soft case
We	ight: 2.1 kg (4.5 lb.)	
Siz	e: 28 x 17 25 cm (1	1 x 6.7 x 10")



### SM 24P Mono 150W 24V Halogen Klt

	1	DLHM4-300	Light head Aspherics <sup>2</sup> with built-in dimmable electronic power supply 24V 230 VAC version add suffix E 240 VAC version add suffix E+ 117 VAC version add suffix U 100 VAC version add suffix J
1	1	DBD	Barn door
	1	DFH	Filter holder
	2	DL150	Halogen lamp 24V 150W
	1	DP1	Projection attachment
	1	DPGH	Gobo holder
	1	DPFS	Framing shutter blades
	1	DSCM	Soft case
	Wei	ght: 2.6 kg (5.6 lb.)	
	Size	e: 28 x 17 25 cm (11	x 6.7 x 10")



#### The Compact

The smallest most compact three light kits which are ideal for the very small mobile video crew. Two dimmable focusing lights of which one may also be used with battery operation along with the DLH1000S soft light are included. These kits will cover your basic interview needs.

#### S1B Basic Compact Kit

DLH4	Light head Aspherics <sup>2</sup>
DLHM4-300	Light head Aspherics <sup>2</sup> with
	built-in dimmable electronic
	power supply 24V
DLH1000S	Halogen Soft light head 1000W
DSBSS	Silver dome, small
DT24-1	Dimmable electronic
	power supply 24 V
DXBAT4-3	Battery cable
DCAR3	Cigarette lighter adapter
DBD	Barn door
DFH	Filter holder
DGMD	Gel filter set - Mixed diffusion
DST	Stand
DL150	Halogen lamp 24V 150W
DL100	Halogen lamp 12V 100W
HX800	Lamp 230/240V 800W*
DSC1	Soft case, small
tion: 1 EHF	Lamp 120V 750W
ght: 10.1 kg (22.3 lb.	)
e: 60 x 24 x 25.5 cm	(23.6 x 9.5 x 10")
	DLHM4-300 DLHM4-300 DSBSS DT24-1 DXBAT4-3 DCAR3 DBD DFH DGMD DST DL150 DL150 DL100 HX800 DSC1 tion: 1 EHF ght: 10.1 kg (22.3 lb.

#### S1S Standard Compact Kit

1	DLH4	Light head Aspherics <sup>2</sup>
1	DLHM4-300	Light head Aspherics <sup>2</sup> with
		built-in dimmable electronic
		power supply 24
1	DLH1000S	Halogen Soft light head 1000W
1	DSBSS	Silver dome, small
1	DT24-1	Dimmable electronic
		power supply 24 V
1	DXBAT4-3	Battery cable
1	DCAR3	Cigarette lighter adapter
2	DBD	Barn door
2	DFH	Filter holder
1	DGMD	Gel filter set - Mixed diffusion
1	DP1	Projection attachment
1	DPGH	Gobo holder
1	DPFS	Framing shutter blades
3	DST	Stand
1	DSTFX	Flexible stand extension
6	DL150	Halogen lamp 24V 150W
2	DL100	Halogen lamp 12V 100W
1	HX800	Lamp 230/240V 800W*

 1
 DLBOX
 Plastic box

 1
 DSC1
 Soft case, small

 \*option:
 1
 EHF
 Lamp 120V 750W

 Weight:
 10.7 kg (23.6 lb.)
 Size:
 60 x 24 x 25.5 cm (23.6 x 9.5 x 10")

#### S1M Master Compact Kit

1 1	DLH4 DLHM4-300	Light head Aspherics <sup>2</sup> Light head Aspherics <sup>2</sup> with built-in dimmable electronic		
		power supply 24 V		
1	DLH1000S	Halogen Soft light head 1000W		
1	DSBSS	Silver dome, small		
1	ACGRIDS	Grid, small		
1	DT24-1	Dimmable electronic		
		power supply 24 V		
1	DXBAT4-3	Battery cable		
1	DCAR3	Cigarette lighter adapter		
2	DBD	Barn door		
2	DPLS	Light shield ring		
2	DDCF	Dichroic daylight conversion filter		
1	DSCK	Scrim kit		
1	DSCP	Scrim pouch		
2	DFH	Filter holder		
1	DGMD	Gel filter set - Mixed diffusion		
1	DP1	Projection attachment		
2	DPGH	Gobo holder		
1	DPFS	Framing shutter blades		
3	DST	Stand		
1	DSTFX	Flexible stand extension		
2	CLAMP1	Clamp		
6	DL150	Halogen lamp 24V 150W		
2	DL100	Halogen lamp 12V 100W		
2	HX800	Lamp 230/240V 800W*		
1	DLBOX	Plastic box		
1	DSC1	Soft case, small		
*option: 2 EHF Lamp 120V 750W				
Weight: 11.2 kg (24.7 lb.)				
Size: 60 x 24 x 25.5 cm (23.6 x 9.5 x 10")				



⋇

#### The Traveler

These four light Traveler kits allow an elaborate interview and documentary style of lighting. Three dimmable focusing lights of which one may also be used with battery operation along with the DLH1000S soft light are included.

#### S2B Basic Traveler Kit

1	DLH4	Light head Aspherics <sup>2</sup>
2	DLHM4-300	Light head Aspherics <sup>2</sup> with built-in
		dimmable power supply 24V
1	DLH1000S	Halogen Soft light head 1000W
1	DSBSM	Silver dome, medium
1	DT24-1	Dimmable electronic
		power supply 24V
1	DXBAT4-3	Battery cable
1	DCAR3	Cigarette lighter adapter
3	DBD	Barn door
3	DFH	Filter holder
1	DGMD	Gel filter set - mixed diffusion
4	DST	Stand
6	DL150	Halogen lamp 24V 150W
2	DL100	Halogen lamp 12V 100W
1	HX800	Lamp 230/240V 800W*
1	DSC2	Soft case, large
*op	otion: 1 FEL	Lamp 120V 1000W
Wei	ght: 13.0 kg (28.6	lb.)
Size	e: 75 x 27 x 29 cm	(29.5 x 10.6 x 11.4")

#### S2S Standard Traveler Kit

1 DLH4 DLHM4-300 2

DLH1000S

DSBSM

DT24-1

DCAR3

DBD

DPLS

DFH

DST

DGMD

DSTFX

DL150

DL100

HX800

CLAMP1

DXBAT4-3

1

1 1

1

1

3

3

3

1

4

1

1

6

2

1

Light head Aspherics<sup>2</sup> with built-in dimmable power supply 24V Soft light head 1000W Silver dome, medium Dimmable electronic power supply 24V Battery cable Cigarette lighter adapter Barn door Light shield ring Filter holder Gel filter set - Mixed diffusion Stand Flexible stand extension Clamp Halogen lamp 24V 150W Halogen lamp 12V 100W Lamp 230/240V 800W\*


Light head Aspherics<sup>2</sup>

1 DLBOX Plastic box 1 DSC2 Soft case, large \*option: 1 FEL Lamp 120V 1000W Weight: 13.3 kg (29.3 lb.) Size: 75 x 27 x 29 cm (29.5 x 10.6 x 11.4")

#### S2M Master Traveler Kit

n

1	DLH4	Light head Aspherics <sup>2</sup>
2	DLHM4-300	Light head Aspherics <sup>2</sup> with built-in dimmable power supply 24V
1	DLH1000S	Soft light head 1000W
1	DSBSM	Silver dome, medium
1	ACGRIDM	Grid, medium
1	DFT30	Diffusor translucent
1	DLTFH	<b>Compact Dedoflex holder</b>
1	DT24-1	Dimmable electronic
		power supply 24V
1	DXBAT4-3	Battery cable
1	DCAR3	Cigarette lighter adapter
3	DBD	Barn door
3	DPLS	Light shield ring
3	DDCF	Dichroic daylight conversion filter
1	DSCK	Scrim kit
1	DSCP	Scrim pouch
3	DFH	Filter holder
1	DGMD	Gel filter set - Mixed diffusion
1	DGW	Gel filter set - Warm tone
1	DP1	<b>Projection attachment</b>
2	DPGH	Gobo holder
1	DPFS	Framing shutter blades
4	DST	Stand
2	DSTFX	Flexible stand extension
1	DH2	Wallholder
2	CLAMP1	Clamp
6	DL150	Halogen lamp 24V 150W
2	DL100	Halogen lamp 12V 100W
2	HX800	Lamp 230/240V 800W*
1	DLBOX	Plastic box
1	DSC2	Soft case, large
*0	otion: 2 FEL	Lamp 120V 1000W
	ight: 14.5 kg (32.0	
Siz	e: 75 x 27 x 29 cm	(29.5 x 10.6 x 11.4")





-83-

#### The Hustler

These four light kits are designed for crews requiring extremely quick set up, but no need for battery operation and are strictly mains powered. Standard and master kits also include a diffuser and holder allowing one of the focusing light heads to be used as an additional soft source.

#### S3B Basic Hustler Kit

3	DLHM4-300	Light head Aspherics <sup>2</sup> with built-in electronic power supply 24V
1	DLH1000S	Soft light head 1000W
1	DSBSS	Silver dome small
3	DBD	Barn door
3	DFH	Filter holder
1	DGMD	Gel filter set - Mixed diffusion
4	DST	Stand
1	DSTFX	Flexible stand extension
6	DL150	Halogen lamp 24V 150W
1	HX800	Lamp 230/240V 800W*
1	DLBOX	Plastic box
1	DSC1	Soft case, small
*op	tion: 1 FEL	Lamp 120V 1000W
Weight: 12.0 kg (26.5 lb.)		
Size	e: 60 x 24 x 25.5 cm	(23.6 x 9.5 x 10")

#### S3S Standard Hustler Kit

3	DLHM4-300	Light head Aspherics <sup>2</sup> with built-in electronic power supply 24V
1	DLH1000S	Soft light head 1000W
1	DSBSS	Silver dome, small
1	D5033	,
_		Diffusor, translucent
1	DLTFH	Compact Dedoflex holder
3	DBD	Barn door
3	DPLS	Light shield ring
3	DFH	Filter holder
1	DGMD	Gel filter set - Mixed diffusion
1	DP1	Projection attachment
1	DPGH	Gobo holder
1	DPFS	Framing shutter blades
4	DST	Stand
2	DSTFX	Flexible stand extension
1	CLAMP1	Clamp
6	DL150	Halogen lamp 24V 150W
1	HX800	Lamp 230/240V 800W*
1	DLBOX	Plastic box
1	DSC2	Soft case, large
*op	otion: 1 FEL	Lamp 120V 1000W
Wei	ight: 12.9 kg (28	3.4 lb.)
Size	e: 75 x 27 x 29	cm (29.5 x 10.6 x 11.4")

#### S3M Master Hustler Kit

3	DLHM4-300	Light head Aspherics <sup>2</sup> with built-in
		electronic power supply 24V
1	DLH1000S	Soft light head 1000W
1	DSBSM	Silver dome medium
1	AGRIDM	Grid medium
1	DFT30	Diffusor, translucent
1	DLTFH	Compact Dedoflex holder
3	DBD	Barn door
3	DPLS	Light shield ring
3	DDCF	Dichroic daylight conversion filter
1	DSCK	Scrim kit
1	DSCP	Scrim pouch
3	DFH	Filter holder
1	DGMD	Gel filter set - Mixed diffusion
1	DGW	Gel filter set - Warm tone
1	DP1	Projection attachment
1	DPGH	Gobo holder
1	DPFS	Framing shutter blades
1	DPIR	Iris
4	DST	Stand
2	DSTFX	Flexible stand extension
1	DH2	Wallholder
2	CLAMP1	Clamp
6	DL150	Halogen lamp 24V 150W
2	HX800	Lamp 230/240V 800W*
1	DLBOX	Plastic box
1	DSC2	Soft case, large
*opt	ion: 2 FEL	Lamp 120V 1000W
Weig	ht: 14.2 kg (31.3 lb.)	
Size	: 75 x 27 x 29 cm (29	9.5 x 10.6 x 11.4")





#### The Explorer

This four light kit is ideal for teams requiring mains operation and also the ability to run all three focusing heads from battery (additional adapter cables required). With 'option 1', the soft light may also be operated from mains or battery. See Powering Options section for BIGPACK batteries and DLSPLIT splitter box (Page 42).

Option 1 (Add suffix '1' to model number)

Substitute DLH1000S soft light with DLH1X150S soft light (includes DT24-1 dimmable power supply)

#### S4 Basic Explorer Kit:

L			
	3	DLH4	Light head Aspherics <sup>2</sup>
	3	DT24-1	Dimmable electronic
			power supply 24V
	1	DFT30	Diffuser translucent
	1	DLTFH	Compact Dedoflex holder
	1	DXBAT4-3	Battery cable
	1	DCAR3	Cigarette lighter adapter
	3	DBD	Barn door
	3	DDCF	Dichroic daylight conversion filter
	3	DFH	Filter holder
	1	DGMD	Gel filter set - Mixed diffusion
	3	DST	Stand
	1	DSTFX	Flexible stand extension
	2	CLAMP1	Clamp
	6	DL150	Halogen lamp 24V 150W
	1	DLBOX	Plastic box
	1	DSC2	Soft case, large
	Weig	ght: 9.4 kg (20.7 lb.)	
	Size	: 75 x 27 x 29 cm (2)	9.5 x 10.6 x 11.4")



⋇

#### The Interviewer

These kits were specifically designed for interview applications. Packed in a slightly larger case with wheels for ease and mobility, they contain three mains powered focusing light heads, one soft light, and space for additional equipment. Master kit also includes a diffuser and holder allowing one of the focusing light heads to be used as an additional soft source.

#### S5B Basic Interviewer Kit

3	DLHM4-300	Light head Aspherics <sup>2</sup> with built-in electronic power supply 24V	
1	DLH1000S	Halogen Soft light head 1000W	
1	DSBSM	Silver dome, medium	
3	DBD	Barn door	
3	DPLS	Light shield ring	
3	DDCF	Dichroic daylight conversion filter	
1	DSCK	Scrim kit	
1	DSCP	Scrim pouch	
3	DFH	Filter holder	
1	DGMD	Gel filter set - Mixed diffusion	
1	DGW	Gel filter set - Warm tone	
1	DP1	Projection attachment	
1	DPGH	Gobo holder	
1	DPFS	Framing shutter blades	
4	DST	Stand	
1	DSTFX	Flexible stand extension	
1	CLAMP1	Clamp	
6	DL150	Halogen lamp 24V 150W	
1	HX800	Lamp 230/240V 800W*	
1	DLBOX	Plastic box	
1	DSCXLW	Soft case, extra large with wheels	
*op	tion: 1 FEL	Lamp 120V 1000W	
Weight: 15.4 kg (34.0 lb.)			
Size	Size: 90 x 27 x 36 cm (35.4 x 10.6 x 13.4")		

#### S5M Master Interviewer Kit

3	DLHM4-300	Light head aspherics <sup>2</sup> with built-in electronic power supply 24V
1	DLH1000S	Halogen Soft light head 1000W
1	DSBSM	Silver dome, medium
1	AGRIDM	Grid, medium
1	DFT30	Diffuser, translucent
1	DLTFH	Compact Dedoflex holder
3	DBD	Barn door
3	DPLS	Light shield ring
3	DDCF	Dichroic daylight conversion filter
2	DSCK	Scrim kit
2	DSCP	Scrim pouch
1	DGRADF06	Graduated glass filter
3	DFH	Filter holder
1	DGMD	Gel filter set - Mixed diffusion
1	DGW	Gel filter set - Warm tone
1	DP1	Projection attachment

3	DPGH	Gobo holder
1	DPFS	Framing shutter blades
1	DPIR	Iris
4	DST	Stand
2	DSTFX	Flexible stand extension
1	DH2	Wallholder
2	CLAMP1	Clamp
6	DL150	Halogen lamp 24V 150W
3	HX800	Lamp 230/240V 800W*
1	DLBOX	Plastic box
1	DSCXLW	Soft case, extra large with wheels
*0	otion: 3 FEL	Lamp 120V 1000W

Weight: 16.1 kg (35.4 lb.) Size: 90 x 27 x 36 cm (35.4 x 10.6 x 13.4")



-86-

米

## BATTERY BELT KITS



#### KOB54 On-board Battery Kit

1	DLOBA <sup>2</sup>	On-board light head
1	DLHAND	Handle
1	DLBAT54	Battery belt NiCd
1	DLOBA <sup>2</sup> -XLR	Cable 4-pin XLR
4	DL100	Halogen lamp 12V 100W
2	DL50	Halogen lamp 12V 50W
2	DL20	Halogen lamp 12V 20W
1	DCBAT	Transport case
Weig	ght: 6 kg (13.2 lb.)	
Size	: 46 x 34 x 15 cm (18	8.1 x 13.4 x 5.9")

#### KOB84 On-Board Battery Kit

1	DLOBA <sup>2</sup>	On-board light head
1	DLHAND	Handle
1	DLBAT84-1	Battery belt NiCd
1	DLOBA <sup>2</sup> -XLR	Cable 4-pin XLR
4	DL100	Halogen lamp 12V 100W
2	DL50	Halogen lamp 12V 50W
2	DL20	Halogen lamp 12V 20W
1	DCBAT	Transport case
Weight: 6 kg (13.2 lb.)		

Size: 46 x 34 x 15 cm (18.1 x 13.4 x 5.9")

#### **Options for KOB54 and KOB84**

Option 2:	Same as KOB54/KOB84 but with DLBAT84-2
	NiMh belt
Option 13:	Same as KOB54/KOB84 but with DLBAT84-13
	NiMh belt
Option E:	All belts available with built-in electronic
	discharge guard
Option ED:	All belts available with built-in electronic
	discharge guard and dimmer

#### **KBAT5** Battery Kit

1	DLH4	Light head
1	DBD	Barn door
1	DFH	Filter holder
1	DGB	Gel filter set - Blue
1	DLUMT	Universal mount
1	DLCLAMP	Camera clamp
1	DLHAND	Handle
1	DLBAT54	Battery belt NiCd
1	DXBAT4-3	Battery cable
4	DL100	Halogen lamp 12V 100W
2	DL50	Halogen lamp 12V 50W
2	DL20	Halogen lamp 12V 20W
1	DCBAT	Transport case
Weig	ght: 6 kg (13.2 lb.)	

Size: 46 x 34 x 15 cm (18.1 x 13.4 x 5.9")

#### KBAT8 Battery Kit

1	DLH4	Light head
1	DBD	Barn door
1	DFH	Filter holder
1	DGB	Gel filter set - Blue
1	DLUMT	Universal mount
1	DLCLAMP	Camera clamp
1	DLHAND	Handle
1	DLBAT84-1	Battery belt NiCd
1	DXBAT4-3	Battery cable
4	DL100	Halogen lamp 12V 100W
2	DL50	Halogen lamp 12V 50W
2	DL20	Halogen lamp 12V 20W
1	DCBAT	Transport case
Weig	ght: 6 kg (13.2 lb.)	

Size: 46 x 34 x 15 cm (18.1 x 13.4 x 5.9")

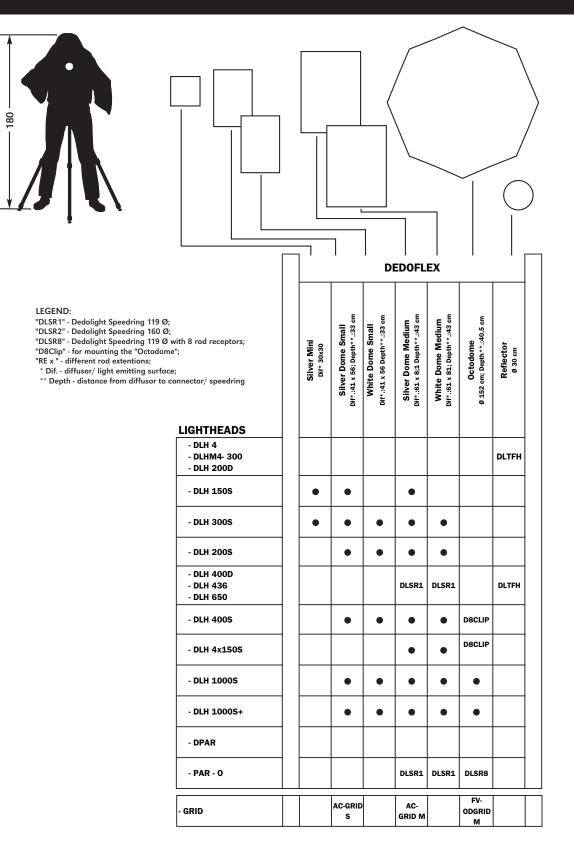
#### **Options for KBAT5 and KBAT8**

Option 2:	Same as KBAT8 but with DLBAT84-2 NiMh
Option 13:	Same as KBAT8 but with KBAT84-13 NiMh
Option E:	All belts available with electronic discharge
	guard
Option ED:	All belts available with electronic discharge
	guard and built-in dimmer

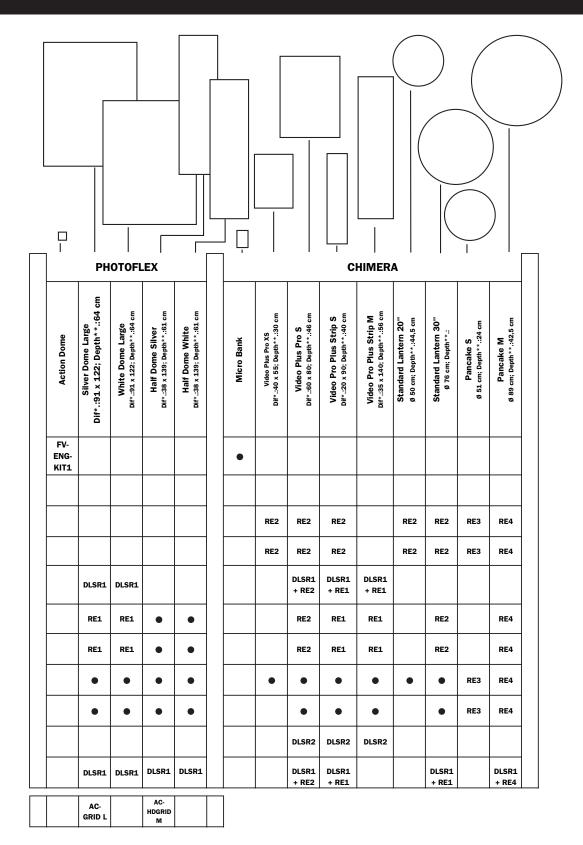




### SOFT BOX OPTIONS



### SOFT BOX OPTIONS



### PHOTOMETRICS

When comparing photometric data of different manufacturers, it should be noted that practically all other lights have a bell shaped light distribution curve (hot spots in the center), while Dedolight lighting fixtures show an equal intensity over the entire lit area.

Photometric data usually defines intensity at the center of the beam. Other comparable light sources of higher wattages may appear to have a higher output in flood position, yet the Dedolights edge to edge output will actually be more.



In spot position, the Dedolight will easily exceed the center intensity of other lights that have drastically higher wattage ratings.

### Series 400 - light heads: DLH400D, DLH650, DLH436

			Meter	1	2	3	5	10	15	20
		Distance	Feet	3'	6'	9'	15'	30'	45'	60'
			1000	U	Ū	Ŭ	10	00	10	00
				L	amp: 400W (DI	_H400D) at 575V	V Boost 5500k	<		
		Lit Diservatore	Meter	0.93	1.8	2.8	4.7	9.3	14	18.6
	po .	Lit Diameter	Feet	3'	5.9'	9.2'	13.8'	27.8'	41.7'	61'
	Flood 50°	Flood	Lux	18900	4725	2100	756	189	84	-
	_	FIOOU	Foot Candle	1557	439	195	70	18	8	-
Δ		Lit Diameter	Meter	0.23	0.46	0.68	1.1	2.3	3.4	4.6
400D	Med <sup>13°</sup>	Lit Diameter	Feet	0.75'	1.5'	2.2'	3.6'	7.5'	11'	15'
4	Me <sup>13°</sup>	Medium	Lux	118000	29502	13112	4720	1180	525	295
		medium	Foot Candle	10966	2742	1219	439	110	49	27
		Lit Diameter	Meter	0.1	0.17	0.26	0.44	0.87	1.3	1.7
	Spot 4.5°	Lit Diameter	Feet	0.3'	0,56'	0.9'	1.4'	2.9'	4.3'	5.6'
	Spo 4.5°	Const	Lux	371700	92925	41300	14868	3717	1652	929
		Spot	Foot Candle	34545	8636	3838	1382	346	154	86
					Lamp: 650W	(DLH650) at 23	30V 3200K			
650		Lit Diameter	Meter	1.1	2.1	3.2	5.3	10.6	16	21
	000 56°		Feet	3.6'	6.9'	10.5'	17'	34'	52'	68'
	Flood 56°	Intensity	Lux	8200	2430	1080	380	95		-
		intenerty	Foot Candle	762	226	100	35	8.8		-
		Lit Diameter	Meter	0.25	0.5	0.75	1.2	2.5	3.7	5
	Med <sup>14°</sup>	En Diameter	Feet	0.8'	1.6'	2.5'	3.9'	8.2'	12'	16.4'
	Σ⊣	Intensity	Lux	21650	5800	2650	950	238	106	59
		,	Foot Candle	2012	539	246	88	22	9.8	5.5
		Lit Diameter	Meter	0.15	0.27	0.42	0.7	1.4	2	2.8
	Spot		Feet	0.5'	0.9'	1.4'	2.3'	4.6'	6.5'	9.2'
	S S	Intensity	Lux	96000	25320	13700	4932	1233	548	300
		Intensity	Foot Candle	8921	2353	1273	458	115	51	28
						V (DLH436) at 3				
	σ	Lit Diameter	Meter	1.1	2.1	3.2	5.3	10.6	16	21
	Flood 56°	-	Feet	3.6'	6.9'	10.5'	17'	34'	52'	68'
	Ē,	Intensity	Lux	8524	2172	1010	353	88	-	-
			Foot Candle	792	202	94	32.8	8.2	-	-
9		Lit Diameter	Meter	0.32	0.63	0.95	1.6	3.2	4.7	6.3
436	Med <sup>18°</sup>		Feet	1'	2'	3.1'	5.2'	10.4'	15.4'	20.5'
	≥ ⊓	Intensity	Lux	40680	10170	4520	1300	356	150	
			Foot Candle	3781	945	420	121	33	13	-
	÷	Lit Diameter	Meter	0.1	0.2	0.3	0.5	1	1.5	2
	.00.		Feet	0.3'	0.66'	1'	1.6'	3.3'	5'	6.6'
	Spot 5.5°		Lux	93430	23350	16000	5660	1440	640	360
	0)	Intensity	Foot Candle	8683	2170	1486	526	134	59	33

### Series 400: Dedopar

Three different spread lenses can be used to widen the beam angle.

	Distance	Meter Feet		1 3'	2 6'	3 9'	5 15'	10 30'	15 45'	20 60'
Ω.					Lamp: -	400W 5500K				
EDOPAF	clear	Intoncity	Lux	171000	42750	19000	6840	1710	760	428
	clear	Intensity	Foot Candle	15885	3971	1765	635	159	71	40
	spread lens	o 1. Intensity	Lux	168300	42075	18700	6732	1683	748	421
ā	spread left:	s _ intensity	Foot Candle	15633	3908	1737	625	156	69	39

### Series 400 - Imager / Projection Attachment

Distance         net.			Meter	1	2	3	5	7	10				
Diameter round inch         m         74         145         220         365         515         730           Size square inch         m         50x 50         100x 100         154x 154         255x 255         360x 360         510x 510           DLH400D- boost 575         inch         19"x 19"         39"x 33"         60"x 60"         100"x 100"         140"x 100"         200"x 200"           DLH650 - 2300         iux         8190         2050         910         325         165         822           JDLH436-38V         iux         8190         2050         910         325         1165         82           JDLH436-38V         iux         8190         2050         910         325         1165         82           JDLH436-38V         iux         8190         2050         910         325         1165         82           JDLH436-38V         iux         5580         1700         620         225         114         160"           Size square         m         26 x 26         56 x 56         87 x 87         140 x 140         200 x 200         285 x 285           JDLH436-38V         inch         10"x 10"         22"x 22"         34"x 34"         55"x 55"		Distance											
Diameter round inch         30°         57°         87°         144°         202°         287°           Size square inch         cm         50 x 50         100 x 100         154 x 154         255 x 255         360 x 360         510 x 510           DLH400D         lux         12240         39° x 39°         60° x 60°         100° x 100°         140° x 140°         200° x 200°           DLH40DD         lux         12240         3060         1360         490         250         124           DLH40DD         lux         12240         3060         1360         490         250         124           DLH650-         lux         8190         2050         910         325         165         82           230V         footcandle         761         190         85         30         15         7.6           DLH436.36V         lux         5580         1700         620         225         114         56           Size square         cm         26 x 26         56 x 56         87 x 87         140 x 140         200 x 200         285 x 285           Size square         inch         10° x 10°         22° x 22°         34" x 34"         55" x 55"         78" x 78"         <			Teet	5	0	5	10	21	30				
PI         inch         30°         57°         87°         144°         202°         287°           Size square inch         19° x 19°         39° x 39°         60° x 60°         100° x 100°         140° x 140°         200° x 200°           DLH400D.         1ux         12240         3060         1360         490         250         124           boost 575         footcandle         1138         284         126         46         23         11.3           DLH650.         tux         8190         2050         910         325         165         82           230V         footcandle         761         190         85         30         15         7.6           DLH436.36V         tux         5580         1700         620         225         114         56           Size square         footcandle         761         190         85         30         15         7.6           DLH436.36V         tux         5580         1700         620         225         114         56           Size square         cm         26 x 26         56 x 56         87 x 87         140 x 140         200 x 200         285 x 285           DLH400D		Diameter round	cm	74	145	220	365	515	730				
Figure 5         Size square inch         10" x 19"         39" x 39"         60" x 60"         100" x 100"         140" x 140"         200" x 200"           DLH400D.         lux         12240         3060         1360         490         250         124           boost 575         footcandle         1138         284         126         46         23         11.3           DLH650         lux         8190         2050         910         325         165         82           230V         footcandle         761         190         85         30         15         7.6           DLH436.36V         lux         5580         1700         620         225         114         56           0ctandle         519         158         58         21         10.6         5.2           0LH436.36V         lux         5580         1700         620         225         114         56           52         gegg         mch         15"         31"         49"         78"         114"         160"           10ch         15"         31"         49"         78"         140" x140         200 x 200         285 x 285           52         s		Diameter round		30"	57"	87"	144"	202"	287"				
E         Incl         13         X13         33         X03	1.6	Size square	cm	50 x 50	100 x 100	154 x 154	255 x 255	360 x 360	510 x 510				
DLH436-36V         lux         5580         1700         620         225         114         56           footcandle         519         158         58         21         10.6         5.2           Diameter round         cm         38         80         125         200         290         410           size square         cm         26 x 26         56 x 56         87 x 87         140 x 140         200 x 200         285 x 285           inch         10" x 10"         22" x 22"         34" x 34"         55" x 55"         78" x 78"         110" x 110"           DLH400D-         lux         31500         8000         3500         1260         640         315           bost 575         footcandle         2928         744         325         117         60         29           DLH650-         lux         28000         6000         2500         900         480         240           230V         footcandle         2602         558         232         84         45         22           DLH436-36V         lux         18000         4500         2000         720         365         180           forctandle         1673         4		Size square	inch	19'' x 19''	39'' x 39''	60'' x 60''	100'' x 100''	140'' x 140''	200'' x 200''				
DLH436-36V         lux         5580         1700         620         225         114         56           footcandle         519         158         58         21         10.6         5.2           Diameter round         cm         38         80         125         200         290         410           size square         cm         26 x 26         56 x 56         87 x 87         140 x 140         200 x 200         285 x 285           inch         10" x 10"         22" x 22"         34" x 34"         55" x 55"         78" x 78"         110" x 110"           DLH400D-         lux         31500         8000         3500         1260         640         315           bost 575         footcandle         2928         744         325         117         60         29           DLH650-         lux         28000         6000         2500         900         480         240           230V         footcandle         2602         558         232         84         45         22           DLH436-36V         lux         18000         4500         2000         720         365         180           forctandle         1673         4	_	DLH400D-	lux	12240	3060	1360	490	250	124				
DLH436-36V         lux         5580         1700         620         225         114         56           footcandle         519         158         58         21         10.6         5.2           Diameter round         cm         38         80         125         200         290         410           size square         cm         26 x 26         56 x 56         87 x 87         140 x 140         200 x 200         285 x 285           inch         10" x 10"         22" x 22"         34" x 34"         55" x 55"         78" x 78"         110" x 110"           DLH400D-         lux         31500         8000         3500         1260         640         315           DLH650 -         lux         28000         6000         2500         900         480         240           230V         footcandle         2602         558         232         84         45         22           DLH436-36V         lux         18000         4500         2000         720         365         180           footcandle         1673         418         186         67         112 x 112         156 x 156         233 x 233           inch         12"	ЦЦ	boost 575	footcandle	1138	284	126	46	23	11.3				
DLH436-36V         lux         5580         1700         620         225         114         56           footcandle         519         158         58         21         10.6         5.2           Diameter round         cm         38         80         125         200         290         410           size square         cm         26 x 26         56 x 56         87 x 87         140 x 140         200 x 200         285 x 285           inch         10" x 10"         22" x 22"         34" x 34"         55" x 55"         78" x 78"         110" x 110"           DLH400D-         lux         31500         8000         3500         1260         640         315           bost 575         footcandle         2928         744         325         117         60         29           DLH650-         lux         28000         6000         2500         900         480         240           230V         footcandle         2602         558         232         84         45         22           DLH436-36V         lux         18000         4500         2000         720         365         180           forctandle         1673         4	õ	DLH650 -	lux	8190	2050	910	325	165	82				
DLH436-36V         footcandle         519         158         58         21         10.6         5.2           Image: Size square Size	10	230V	footcandle	761	190	85	30	15	7.6				
Fortuandle         519         158         58         21         10.6         5.2           Image: Properties of the state		DU1400.00V	lux	5580	1700	620	225	114	56				
Provide         inch         15"         31"         49"         78"         114"         160"           Size square         cm         26 x 26         56 x 56         87 x 87         140 x 140         200 x 200         285 x 285           DLH400D         lux         31500         8000         3500         1260         640         315           DLH400D         lux         31500         8000         3500         1260         640         315           DLH650 -         lux         28000         6000         2500         900         480         240           230V         footcandle         2602         558         232         84         45         22           230V         footcandle         1673         418         186         67         34         16.7           DLH436-36V         lux         18000         4500         2000         720         365         180           Tootcandle         1673         418         186         67         34         16.7           DLH436-36V         lux         18000         4500         2000         720         365         180           Size square         cm         31		DLH436-36V	footcandle	519	158	58	21	10.6	5.2				
Provide         inch         15"         31"         49"         78"         114"         160"           Size square         cm         26 x 26         56 x 56         87 x 87         140 x 140         200 x 200         285 x 285           DLH400D         lux         31500         8000         3500         1260         640         315           DLH400D         lux         31500         8000         3500         1260         640         315           DLH650 -         lux         28000         6000         2500         900         480         240           230V         footcandle         2602         558         232         84         45         22           230V         footcandle         1673         418         186         67         34         16.7           DLH436-36V         lux         18000         4500         2000         720         365         180           Tootcandle         1673         418         186         67         34         16.7           DLH436-36V         lux         18000         4500         2000         720         365         180           Size square         cm         31													
Inch         15"         31"         49"         78"         114"         160"           Size square         cm         26 x 26         56 x 56         87 x 87         140 x 140         200 x 200         285 x 285           inch         10" x 10"         22" x 22"         34" x 34"         55" x 55"         78" x 78"         110" x 110"           DLH400D         lux         31500         8000         3500         1260         640         315           boost 575         footcandle         2928         744         325         117         60         29           DLH650-         lux         28000         6000         2500         900         480         240           230V         footcandle         2602         558         232         84         45         22           DLH436-36V         lux         18000         4500         2000         720         365         180           footcandle         1673         418         186         67         34         16.7           ster square         cm         31         63         95         158         222         317           ster square         cm         31         63		Diamotor round	cm	38	80	125	200	290	410				
Size square         off         10 x 10"         22" x 22"         34" x 34"         55" x 55"         78" x 78"         110" x 110"           DLH400D- boost 575         lux         31500         8000         3500         1260         640         315           DLH400D- boost 575         footcandle         2928         744         325         117         60         29           DLH650 - 230V         lux         28000         6000         2500         900         480         240           230V         footcandle         2602         558         232         84         45         22           DLH436-36V         lux         18000         4500         2000         720         365         180           DLH436-36V         lux         18000         4500         2000         720         365         180           Toot andle         1673         418         186         67         34         16.7           DLH436-36V         lux         18000         4500         2000         720         365         180           Size square         cm         31         63         95         158         222         317           Size square		Diameter round		15''	31''	49''	78''	114''	160''				
Inch         10" x 10"         22" x 22"         34" x 34"         55" x 55"         78" x 78"         110" x 110"           DLH400D- boost 575         lux         31500         8000         3500         1260         640         315           DLH60D- boost 575         footcandle         2928         744         325         117         60         29           DLH650- 230V         lux         28000         6000         2500         900         480         240           230V         footcandle         2602         558         232         84         45         22           DLH436-36V         lux         18000         4500         2000         720         365         180           footcandle         1673         418         186         67         34         16.7           Cf		Sizo coupro	cm	26 x 26	56 x 56	87 x 87	140 x 140	200 x 200	285 x 285				
DLH436-36V         lux         18000         4500         2000         720         365         180           footcandle         1673         418         186         67         34         16.7           Cite         Diameter round         cm         31         63         95         158         222         317           Size square         cm         21         25"         37"         62"         87"         125"           Size square         cm         22 x 22         44 x 44         67 x 67         112 x 112         156 x 156         233 x 233           DLH400D-         lux         63000         15750         7000         2520         1286         630           DLH400D-         lux         63000         15750         7000         2520         1286         630           DLH650 -         lux         40500         10125         4500         1620         826         405           230V         footcandle         3763         941         418         151         77         38           DLH436-36V         lux         38250         9563         4250         1530         781         383		Size square	inch	10" x 10"	22'' x 22''	34'' x 34''	55'' x 55''	78'' x 78''	110'' x 110''				
DLH436-36V         lux         18000         4500         2000         720         365         180           footcandle         1673         418         186         67         34         16.7           Cite         Diameter round         cm         31         63         95         158         222         317           Size square         cm         21         25"         37"         62"         87"         125"           Size square         cm         22 x 22         44 x 44         67 x 67         112 x 112         156 x 156         233 x 233           DLH400D-         lux         63000         15750         7000         2520         1286         630           DLH400D-         lux         63000         15750         7000         2520         1286         630           DLH650 -         lux         40500         10125         4500         1620         826         405           230V         footcandle         3763         941         418         151         77         38           DLH436-36V         lux         38250         9563         4250         1530         781         383	_	DLH400D-	lux	31500	8000	3500	1260	640	315				
DLH436-36V         lux         18000         4500         2000         720         365         180           footcandle         1673         418         186         67         34         16.7           Cite         Diameter round         cm         31         63         95         158         222         317           Size square         cm         21         25"         37"         62"         87"         125"           Size square         cm         22 x 22         44 x 44         67 x 67         112 x 112         156 x 156         233 x 233           DLH400D-         lux         63000         15750         7000         2520         1286         630           DLH400D-         lux         63000         15750         7000         2520         1286         630           DLH650 -         lux         40500         10125         4500         1620         826         405           230V         footcandle         3763         941         418         151         77         38           DLH436-36V         lux         38250         9563         4250         1530         781         383	цц	boost 575	footcandle	2928	744	325	117	60	29				
DLH436-36V         lux         18000         4500         2000         720         365         180           footcandle         1673         418         186         67         34         16.7           Cite         Diameter round         cm         31         63         95         158         222         317           Size square         cm         21         25"         37"         62"         87"         125"           Size square         cm         22 x 22         44 x 44         67 x 67         112 x 112         156 x 156         233 x 233           DLH400D-         lux         63000         15750         7000         2520         1286         630           DLH400D-         lux         63000         15750         7000         2520         1286         630           DLH650 -         lux         40500         10125         4500         1620         826         405           230V         footcandle         3763         941         418         151         77         38           DLH436-36V         lux         38250         9563         4250         1530         781         383	35r	DLH650 -	lux	28000	6000	2500	900	480	240				
DLH436-36V         footcandle         1673         418         186         67         34         16.7           footcandle         1673         418         186         67         34         16.7           Image: Second Colspan="6">Image: Second Colspan="6" Image: Second Colspan="6" Image: Second Colspan="6" Image: Second	18	230V	footcandle	2602	558	232	84	45	22				
Footcandle         1673         418         186         67         34         16.7           footcandle         1673         418         186         67         34         16.7           International Colspan="4">International Colspan="4"           International Colspan="4"         International Colspan="4"         International Colspan="4"           International Colspan="4"         International Colspan="4" <td <="" colspan="4" td="" td<=""><td></td><td></td><td>lux</td><td>18000</td><td>4500</td><td>2000</td><td>720</td><td>365</td><td>180</td></td>	<td></td> <td></td> <td>lux</td> <td>18000</td> <td>4500</td> <td>2000</td> <td>720</td> <td>365</td> <td>180</td>						lux	18000	4500	2000	720	365	180
Diameter round inch         12"         25"         37"         62"         87"         125"           Size square inch         22 x 22         44 x 44         67 x 67         112 x 112         156 x 156         233 x 233           DLH400D- boost 575         inch         9" x 9"         17" x 17"         26" x 26"         44" x 44"         61" x 61"         88" x 88"           DLH400D- boost 575         lux         63000         15750         7000         2520         1286         630           DLH650 - 230V         footcandle         5855         1464         650         234         120         59           DLH650 - 230V         footcandle         3763         941         418         151         777         38           DLH436-36V         lux         38250         9563         4250         1530         781         383		DEH430-30V	footcandle	1673	418	186	67	34	16.7				
Diameter round inch         12"         25"         37"         62"         87"         125"           Size square inch         22 x 22         44 x 44         67 x 67         112 x 112         156 x 156         233 x 233           DLH400D- boost 575         inch         9" x 9"         17" x 17"         26" x 26"         44" x 44"         61" x 61"         88" x 88"           DLH400D- boost 575         lux         63000         15750         7000         2520         1286         630           DLH650 - 230V         footcandle         5855         1464         650         234         120         59           DLH650 - 230V         footcandle         3763         941         418         151         777         38           DLH436-36V         lux         38250         9563         4250         1530         781         383													
Inch         12"         25"         37"         62"         87"         125"           Size square         cm         22 x 22         44 x 44         67 x 67         112 x 112         156 x 156         233 x 233           DLH400D-         lux         63000         15750         7000         2520         1286         630           DLH60D-         lux         63000         15750         7000         2520         1286         630           DLH650-         lux         40500         10125         4500         1620         826         405           230V         footcandle         3763         941         418         151         77         38           DLH436-36V         lux         38250         9563         4250         1530         781         383		Diameter round	cm	31	63	95	158	222	317				
DLH400D.         lux         63000         15750         7000         2520         1286         630           boost 575         footcandle         5855         1464         650         234         120         59           DLH650 -         lux         40500         10125         4500         1620         826         405           230V         footcandle         3763         941         418         151         77         38           DLH436-36V         lux         38250         9563         4250         1530         781         383		Diameter round		12''	25''	37''	62''	87''	125''				
DLH400D.         lux         63000         15750         7000         2520         1286         630           boost 575         footcandle         5855         1464         650         234         120         59           DLH650 -         lux         40500         10125         4500         1620         826         405           230V         footcandle         3763         941         418         151         77         38           DLH436-36V         lux         38250         9563         4250         1530         781         383	3	Size couare	cm	22 x 22	44 x 44	67 x 67	112 x 112	156 x 156	233 x 233				
LLH436-36V lux 38250 9563 4250 1530 781 383	f 2	Size square	inch	9'' x 9''	17'' x 17''	26'' x 26''	44'' x 44''	61'' x 61''	88'' x 88''				
LLH436-36V lux 38250 9563 4250 1530 781 383	C	DLH400D-	lux	63000	15750	7000	2520	1286	630				
LLH436-36V lux 38250 9563 4250 1530 781 383	μL	boost 575	footcandle	5855	1464	650	234	120	59				
LLH436-36V lux 38250 9563 4250 1530 781 383	õ	DLH650 -	lux	40500	10125	4500	1620	826	405				
DLH436-36V	53	230V	footcandle	3763	941	418	151	77	38				
			lux	38250	9563	4250	1530	781	383				
		DLH430-30V	footcandle	3555	889	395	142	73	36				

-91-

# PHOTOMETRICS

### Classic Series - light heads: DLH200D, DLH4100W, DLH4150W, DLOBA2

		Distance	Meter	1	2	3	5	10	15	20
		Distance	Feet	3'	6'	9'	15'	30'	45'	60'
			Mada	0.0			00K		42	40
	σ	Lit Diameter	Meter	0.9	1.8	2.7	4.5	9	13	18
	Flood 48°	-	Feet	3'	6'	8.9'	15'	30'	43'	60'
	Ш.	Intensity	Lux	8505	2126	945	340	86	-	-
~			Foot Candle	790	198	88	32	9	-	-
OD	σ	Lit Diameter	Meter	0.5	0.96	1.4	2.4	4.8	7.2	9.6
200D	Med 27°		Feet	1.6' 36000	3.2'	4.6'	8'	16'	24'	32'
	2	Intensity	Lux Foot Candle		9000	4000	1440	360	160	90
				3346	836	372	134	33	15	8,4
	ţ	Lit Diameter	Meter	0.1	0.16	0.24	0.4	0.8	1.2	1.6
	Spot 4.5°		Feet	0.3'	0.53'	0.8'	1.3'	2.6'	4'	5.3'
	S ,	Intensity	Lux	121500	30375	13500	4860	1215	540	304
			Foot Candle	11292	2823	1255	452	113	50	28
					Lamp: 24V 150V	V (DL-150) at	24.4V 3400K			
	-	Lit Di	Meter	0.9	1.8	2.7	4.5	9	13	18
	Flood 48°	Lit Diameter	Feet	3'	6'	8.9'	15'	30'	43'	60'
	0 <sup>8</sup>		Lux	4000	1000	445	160	-		_
$\geq$	<u> </u>	Intensity	Foot Candle	372	93	41	14.9			-
			Meter	0.5	0.96	1.4	2.4	4.8	7.2	9.6
	D,	Lit Diameter	Feet	1.6'	3.2'	4.6'	8'	16'	24'	32'
	Med		Lux	19800	4950	2200	790	198	88	-
	_	Intensity	Foot Candle	1840	460	204	73	18.4	8.2	-
			Meter	0.1	0.16	0.24	0.4	0.8	1.2	1.6
	s: ot	Lit Diameter	Feet	0.3'	0.53'	0.8'	1.3'	2.6'	4'	5.3'
	Spot 4.5°		Lux	81900	20475	9100	3276	819	364	205
	•••	Intensity	Foot Candle	7611	1903	846	304	76	34	19
					le contra de la					
					Lamp: 12V 100V		12.4V 3400K			
	σ	Lit Diameter	Meter	0.9	1.8	2.7	4.5	9	13	18
	Flood 48°		Feet	3'	6'	8.9'	15'	30'	43'	60'
>	Ē,	Intensity	Lux	2160	540	240	86	21	-	-
8			Foot Candle	200	50	22	8	2	-	-
10	-	Lit Diameter	Meter	0.5	0.96	1.4	2.4	4.8	7.2	9.6
4	Med		Feet	1.6'	3.2'	4.6'	8'	16'	24'	32'
DLH4 100W	≥ ``	Intensity	Lux	12960	3240	1440	518	130	-	-
Δ			Foot Candle	1204	301	134	48	12	-	-
	÷	Lit Diameter	Meter	0.1	0.16	0.24	0.4	0.8	1.2	1.6
	Spot 4.5°		Feet	0.3'	0.53'	0.8'	1.3'	2.6'	4'	5.3'
	N 4	Intensity	Lux	49500	12375	5500	1980	495	220	124
			Foot Candle	4600	1150	511	184	46	20.4	11.5
					Lamp: 12V 50V	V (DL-50) at 1	2.4V 3400K			
	-		Meter	1.4	2.8	4.2	7	14	21	28
	Flood 70°	Lit Diameter	Feet	4.6'	9.2'	13.8'	23'	46'	68.9'	91.8
A <sup>2</sup>	10(		Lux	927	232	103	37	-		
OB	LL.	Intensity	Foot Candle	86	22	10	3			-
DLOBA <sup>2</sup>			Meter	0.1	0.2	0.3	0.5	1	1.6	2.1
	ot	Lit Diameter	Feet	0.3'	0.7'	1'	1.7'	3.4'	5.2'	6.9'
	Spot 6°		Lux	9207	2302	1023	368	92	41	23
		Intensity								

-92-

85mm f2.8 60mm f2.8	Distance Diameter round Size square DLH4 - 100W (3400K 12.4V) DLH4 - 150W (3400K 24.4V) DLH200D (5400K) Diameter round Size square DLH4 - 100W (3400K 12.4V)	inch cm inch lux footcandle lux footcandle lux footcandle ux footcandle cm inch cm inch lux	0.5 1.5' 40 16'' 25 × 25 10'' × 10'' 7295 678 8646 803 17280 1606 30 12'' 17 × 17 6.7'' × 6.7'' 9806	1 3' 80 32'' 50 x 50 20'' x 20'' 1575 146 2830 263 4320 402 60 24'' 35 x 35 13'' x 13''	2 6' 160 64'' 100 x 100 40'' x 40'' 360 33 628 58 1080 100 120 47'' 70 x 70	3 9' 240 95'' 150 x 150 60'' x 60'' 155 14.4 270 25 480 45 480 45 180 72'' 105 x 105	4 12' 320 128'' 200 × 200 80'' × 80'' 90 8.4 150 14 270 25 240 26'' 240	5 15' 250 × 250 100'' × 100'' 53 5 96 9 173 16 300 120''	7 21' 560 224'' 350 x 350 140'' x 140 - - - - - 88 88 8.2 420 168''
5 85mm f2.8 60mm f2.8	Diameter round Size square DLH4 - 100W (3400K 12.4V) DLH4 - 150W (3400K 24.4V) DLH-200D (5400K) Diameter round Size square DLH4 - 100W	cm inch cm lux footcandle lux footcandle lux footcandle cm inch cm inch lux	40 16" 25 x 25 10" x 10" 7295 678 8646 803 17280 1606 30 12" 17 x 17 6.7" x 6.7"	80 32'' 50 x 50 20'' x 20'' 1575 146 2830 263 4320 402 402 60 24'' 35 x 35	160 64" 100 x 100 40" x 40" 360 33 628 58 1080 100 100 120 47" 70 x 70	240 95" 150 x 150 60" x 60" 155 14.4 270 25 480 45 480 45 180 72"	320 128" 200 x 200 80" x 80" 90 8.4 150 14 270 25 25 240 96"	400 160" 250 x 250 100" x 100" 53 5 5 96 9 9 173 16 16 300 120"	560 224" 350 x 350 140" x 140 - - - 88 88 8.2 420
5 85mm f2.8 60mm f2.8	Size square DLH4 - 100W (3400K 12.4V) DLH4 - 150W (3400K 24.4V) DLH200D (5400K) Diameter round Size square DLH4 - 100W	inch cm inch lux footcandle lux footcandle lux footcandle cm inch cm inch lux	16" 25 x 25 10" x 10" 7295 678 8646 803 17280 1606 30 12" 17 x 17 6.7" x 6.7"	32" 50 x 50 20" x 20" 1575 146 2830 263 4320 402 402 60 24" 35 x 35	64" 100 x 100 40" x 40" 360 33 628 58 1080 100 100 120 47" 70 x 70	95" 150 x 150 60" x 60" 155 14.4 270 25 480 45 180 72"	128" 200 x 200 80" x 80" 90 8.4 150 14 270 25 240 96"	160" 250 x 250 100" x 100" 53 5 96 9 9 173 16 16 300 120"	224'' 350 x 350 140'' x 140 - - - - 88 8.2 420
5 85mm f2.8 60mm f2.8	Size square DLH4 - 100W (3400K 12.4V) DLH4 - 150W (3400K 24.4V) DLH200D (5400K) Diameter round Size square DLH4 - 100W	inch cm inch lux footcandle lux footcandle lux footcandle ux footcandle cm inch cm inch lux	25 x 25 10" x 10" 7295 678 8646 803 17280 1606 30 12" 17 x 17 6.7" x 6.7"	50 x 50 20" x 20" 1575 146 2830 263 4320 402 402 60 24" 35 x 35	100 x 100 40" x 40" 360 33 628 58 1080 100 100 120 47" 70 x 70	150 x 150 60" x 60" 155 14.4 270 25 480 45 45 180 72"	200 x 200 80" x 80" 90 8.4 150 14 270 25 240 96"	250 x 250 100" x 100" 53 5 96 9 9 173 16 300 120"	350 x 350 140'' x 140 - - - - 88 8.2 420
2 85mm f 2.8	DLH4 - 100W (3400K 12.4V) DLH4 - 150W (3400K 24.4V) DLH-200D (5400K) Diameter round Size square DLH4 - 100W	inch lux footcandle lux footcandle lux footcandle cm inch cm inch lux	10" x 10" 7295 678 8646 803 17280 1606 30 12" 17 x 17 6.7" x 6.7"	20" x 20" 1575 146 2830 263 4320 402 60 24" 35 x 35	40" x 40" 360 33 628 58 1080 100 120 47" 70 x 70	60" x 60" 155 14.4 270 25 480 45 45 180 72"	80" x 80" 90 8.4 150 14 270 25 240 96"	100" x 100" 53 5 96 9 173 16 	140'' x 140 - - - 88 8.2 420
2 85mm f 2.8	DLH4 - 100W (3400K 12.4V) DLH4 - 150W (3400K 24.4V) DLH-200D (5400K) Diameter round Size square DLH4 - 100W	lux footcandle lux footcandle lux footcandle cm inch cm inch lux	7295 678 8646 803 17280 1606 30 12'' 17 x 17 6.7'' x 6.7''	1575 146 2830 263 4320 402 60 24'' 35 x 35	360 33 628 58 1080 100 120 47" 70 x 70	155 14.4 270 25 480 45 180 72''	90 8.4 150 14 270 25 240 96''	53 5 96 9 173 16 300 120''	- - - 88 8.2 420
2 85mm f 2.8	(3400K 12.4V) DLH4 - 150W (3400K 24.4V) DLH-200D (5400K) Diameter round Size square DLH4 - 100W	footcandle lux footcandle lux footcandle cm inch inch lux	678 8646 803 17280 1606 30 12'' 17 x 17 6.7'' x 6.7''	146 2830 263 4320 402 60 24'' 35 x 35	33 628 58 1080 100 120 47" 70 x 70	14.4 270 25 480 45 	8.4 150 14 270 25 240 96''	5 96 9 173 16 	- - 88 8.2 420
2 85mm f 2.8	DLH4 - 150W (3400K 24.4V) DLH-200D (5400K) Diameter round Size square DLH4 - 100W	lux footcandle lux footcandle cm inch inch lux	8646 803 17280 1606 30 12'' 17 x 17 6.7'' x 6.7''	2830 263 4320 402 60 24'' 35 x 35	628 58 1080 100 120 47'' 70 x 70	270 25 480 45 180 72''	150 14 270 25 240 96''	96 9 173 16 300 120''	- - 88 8.2 420
2 85mm f 2.8	(3400K 24.4V) DLH-200D (5400K) Diameter round Size square DLH4 - 100W	footcandle lux footcandle cm inch cm inch lux	803 17280 1606 30 12'' 17 x 17 6.7'' x 6.7''	263 4320 402 60 24'' 35 x 35	58 1080 100 120 47'' 70 x 70	25 480 45 180 72''	14 270 25 240 96''	9 173 16 300 120''	- 88 8.2 420
2 85mm f 2.8	DLH-200D (5400K) Diameter round Size square DLH4 - 100W	lux footcandle cm inch cm inch lux	17280 1606 30 12'' 17 x 17 6.7'' x 6.7''	4320 402 60 24'' 35 x 35	1080 100 120 47'' 70 x 70	480 45 180 72''	270 25 240 96''	173 16 300 120''	8.2
5 85mm f 2.8	(5400K) Diameter round Size square DLH4 - 100W	footcandle cm inch cm inch lux	1606 30 12'' 17 x 17 6.7'' x 6.7''	402 60 24'' 35 x 35	100 120 47'' 70 x 70	45 180 72''	25 240 96''	16 300 120''	8.2
5 85mm f2.8 	Diameter round Size square DLH4 - 100W	cm inch cm inch lux	30 12'' 17 x 17 6.7'' x 6.7''	60 24'' 35 x 35	120 47'' 70 x 70	180 72''	240 96''	300 120''	420
5 85mm f2.8 	Size square DLH4 - 100W	inch cm inch lux	12'' 17 x 17 6.7'' x 6.7''	24'' 35 x 35	47'' 70 x 70	72''	96''	120''	
5 85mm f2.8 	Size square DLH4 - 100W	inch cm inch lux	12'' 17 x 17 6.7'' x 6.7''	24'' 35 x 35	47'' 70 x 70	72''	96''	120''	
85mm f 2.	DLH4 - 100W	cm inch lux	17 x 17 6.7'' x 6.7''	35 x 35	70 x 70				168.
85mm f 2.	DLH4 - 100W	inch lux	6.7'' x 6.7''			105 x 105			
85mm f		lux		13'' x 13''			140 x 140	175 x 175	245 x 24
 Dia			90806		27'' x 27''	40'' x 40''	54'' x 54''	67'' x 67''	90'' x 90
 Dia	(3400K 12.4V)			3245	638	292	164	99	50
 Dia		footcandle	911	301	59	27	15	9.2	4.6
Dia LO	DLH4 - 150W	lux	14575	4867	1089	450	258	157	79
Dia LO	(3400K 24.4V)	footcandle	1355	452	101	42	24	14.6	7.3
<u> </u>	DLH-200D	lux	41400	10350	2588	1150	647	414	211
<u> </u>	(5400K)	footcandle	3848	962	241	107	60	39	20
<u> </u>		cm	10	20	40	60	80	100	140
	Diameter round	inch	4''	8''	16''	24''	32''	40''	56''
	0	cm	7 x 7	14 x 14	28 x 28	42 x 42	56 x 56	70 x 70	98 x 98
	Size square	inch	2.8'' x 2.8''	5.6'' x 5.6''	11'' x 11''	17'' x 17''	22'' x 22''	28'' x 28''	39'' x 39
185mm f	DLH4 - 100W	lux	40456	15584	3476	1430	777	472	260
าน	(3400K 12.4V)	footcandle	3760	1448	323	133	72	44	24
851	DLH4 - 150W	lux	61739	29147	6163	2456	1428	807	417
<del>,</del>	(3400K 24.4V)	footcandle	5738	2708	573	228	133	75	39
	DLH-200D	lux	198000	49500	12375	5500	3094	1980	1010
		footcandle	18401	4600	1150	511	288	184	94
	(5400K)			1	2	3	4	5	7
	(5400K)	Meter	0.5		4	5	4	5	21'

Conversion factor for classic se	eries - light heads, page 34
----------------------------------	------------------------------

DLH-200D used with a 3200K bulb	= 0.95
DLH4-150W switched/dimmed to 3200K	= 0.82
DLH4-100W 3400K switched/dimmed to 3200K	= 0.66
DLH4 used with 50W/3400K bulb DLH4 used with 50W/3400K bulb at 3200K	= 0.70 = 0.56
DLH4 USEU WITH SOW/ 3400K DUID at 3200K	- 0.56

Conversion factor for classic series with projection attachment, page  $48\,$ 

DLH4 100W 3400K switched/dimmed to 3200K DLH4 100W 3400K with a 2000h lamp	= 0.65 = 0.85
DLH4-150W 3400K switched/dimmed to 3200K	= 0.80
DLH-200D used with a 3200K lamp	= 0.75

# PHOTOMETRICS

### Classic Series - Projection Attachment Zoom: 70-120mm, 85-150mm

		Matan	0.5		0	2			7
	Distance	Meter	0.5	1	2	3	4	5	7
		Feet	1.5'	3'	6'	9'	12'	15'	21'
		cm	32.5	65	130	195	260	325	455
	Diameter round	l inch	13''	26''	52''	78''	104''	130''	182''
.5		cm	23 x 23	46 x 46	92 x 92	138 x 138	184 x 184	230 x 230	322 x 322
<u>ب</u>	Size square	inch	9'' x 9''	18'' x18''	36'' x 36''	54'' x 54''	72'' x 72''	90'' x 90''	126'' x126''
70-120mm f 3.5 (at <sup>70mm)</sup>	DLH4 - 100W (3400K 12.4V) DLH4 - 150W	lux	9875	3292	780	364	198	130	62
Dm t 70		footcandle	918	306	73	34	18	12	5.8
12( a		lux	17820	4455	1114	496	279	178	90
Ó	(3400K 24.4V)	footcandle	1656	414	104	46	26	17	8.4
14	DLH-200D	lux	25740	6435	1609	715	402	257	131
	(5400K)	footcandle	2392	617	150	67	37	24	12
	Diameter round	cm	19.5	39	78	117	156	195	273
10		inch	7.7''	15''	30''	45''	60''	75''	105''
70-120mm f 3.5 (at 120mm)	Size square	cm	14 x 14	28 x 28	55 x 55	83 x 83	110 x 110	138 x 138	193 x 193
j f	oquaro	inch	5.5'' x 5.5''	11'' x 11''	22'' x 22''	33'' x 33''	44'' x 44''	55'' x 55''	66'' x 66''
20mm 1 (at 120mm)	DLH4 - 100W	lux	26166	6542	1920	718	476	260	125
11 11 11 11 11 11 11 11 11 11 11 11 11	(3400K 12.4V)	footcandle	2432	607	178	67	44	24	38149
12	DLH4 - 150W	lux	46440	11610	2904	1290	726	464	237
70	(3400K 24.4V)	footcandle	4316	1079	270	120	67	43	22
	DLH-200D	lux	69120	17280	4320	1920	1080	691	353
	(5400K)	footcandle	6424	1606	402	178	100	64	33
		cm	30	60	120	180	240	300	420
	Diameter round	inch	12''	24''	47''	71''	94''	118''	165''
<u>.</u> ۲		cm	21 x 21	42 x 42	85 x 85	127 x 127	170 x 170	212 x 212	297 x 297
f 3	Size square								
		inch	8.3'' x 8.3''	17'' x17''	33'' x 33''	50'' x 50''	67'' x 67''	83'' x 83''	117'' x117''
E (in	DI H4 100W	inch Iux	8.3'' x 8.3'' 11160	17'' x17'' 2790	33'' x 33'' 698	50'' x 50'' 310	67'' x 67'' 174	83'' x 83'' 112	117'' x117'' 57
0mm : 85mm)	DLH4 - 100W (3400K 12.4V)	lux	11160	2790	698	310	174	112	57
150mm (at 85mm)	(3400K 12.4V)								
8 <b>5-150mm</b> (at 85mm)		lux footcandle	11160 1037	2790 259	698 65	310 29	174 16	112 10	57 38051
85-150mm f 3.5 (at 85mm)	(3400K 12.4V) DLH4 - 150W (3400K 24.4V)	lux footcandle lux	11160 1037 16668	2790 259 4167	698 65 1042	310 29 463	174 16 260	112 10 167	57 38051 85
85-150mm (at 85mm)	(3400K 12.4V) DLH4 - 150W	lux footcandle lux footcandle	11160 1037 16668 1549	2790 259 4167 387	698 65 1042 98	310 29 463 43	174 16 260 24	112 10 167 16	57 38051 85 8
85-150mm (at 85mm)	(3400K 12.4V) DLH4 - 150W (3400K 24.4V) DLH-200D	lux footcandle lux footcandle lux	11160 1037 16668 1549 36000	2790 259 4167 387 9000	698 65 1042 98 2250	310 29 463 43 1000	174 16 260 24 563	112 10 167 16 360	57 38051 85 8 184
85-150mm (at 85mm)	(3400K 12.4V) DLH4 - 150W (3400K 24.4V) DLH-200D (5400K)	lux footcandle lux footcandle lux footcandle	11160 1037 16668 1549 36000	2790 259 4167 387 9000	698 65 1042 98 2250	310 29 463 43 1000	174 16 260 24 563	112 10 167 16 360	57 38051 85 8 184
	(3400K 12.4V) DLH4 - 150W (3400K 24.4V) DLH-200D	lux footcandle lux footcandle lux footcandle	11160 1037 16668 1549 36000 3346	2790 259 4167 387 9000 836	698 65 1042 98 2250 209	310 29 463 43 1000 93	174 16 260 24 563 52	112 10 167 16 360 34	57 38051 85 8 184 17
	(3400K 12.4V) DLH4 - 150W (3400K 24.4V) DLH-200D (5400K) Diameter round	lux footcandle lux footcandle lux footcandle cm	11160 1037 16668 1549 36000 3346 17.5	2790 259 4167 387 9000 836 35	698 65 1042 98 2250 209 70 28'' 50 x 50	310 29 463 43 1000 93 105	174 16 260 24 563 52 140	112 10 167 360 34 175 69" 124 x 124	57 38051 85 8 184 17 245
	(3400K 12.4V) DLH4 - 150W (3400K 24.4V) DLH-200D (5400K)	lux footcandle lux footcandle lux footcandle cm inch	11160 1037 16668 1549 36000 3346 17.5 7"	2790 259 4167 387 9000 836 35 14''	698 65 1042 98 2250 209 70 28''	310 29 463 43 1000 93 105 41"	174 16 260 24 563 52 140 55''	112 10 167 16 360 34 175 69''	57 38051 85 8 184 17 245 97''
	(3400K 12.4V) DLH4 - 150W (3400K 24.4V) DLH-200D (5400K) Diameter round Size square DLH4 - 100W	lux footcandle lux footcandle lux footcandle cm inch cm	11160 1037 16668 1549 36000 3346 17.5 7" 12.3 x 12.3	2790 259 4167 387 9000 836 35 14'' 25 × 25	698 65 1042 98 2250 209 70 28'' 50 x 50	310 29 463 43 1000 93 105 41" 74 x 74	174 16 260 24 563 52 140 55" 99 x 99	112 10 167 360 34 175 69" 124 x 124	57 38051 85 8 184 17 245 97'' 173 x 173
	(3400K 12.4V) DLH4 - 150W (3400K 24.4V) DLH-200D (5400K) Diameter round Size square	lux footcandle lux footcandle lux footcandle cm inch cm inch	11160 1037 16668 1549 36000 3346 17.5 7" 12.3 x 12.3 4.8" x 4.8"	2790 259 4167 387 9000 836 35 14" 25 x 25 9.8" x 9.8"	698 65 1042 98 2250 209 70 28'' 50 x 50 20'' x 20'' 1697 158	310 29 463 43 1000 93 105 41" 74 x 74 29" x 29"	174 16 260 24 563 52 52 140 55'' 99 x 99 39'' x 39''	112 10 167 16 360 34 175 69" 124 x 124 49" x 49"	57 38051 85 8 184 17 245 97'' 173 x 173 68'' x 68''
	(3400K 12.4V) DLH4 - 150W (3400K 24.4V) DLH-200D (5400K) Diameter round Size square DLH4 - 100W (3400K 12.4V) DLH4 - 150W	lux footcandle lux footcandle lux footcandle cm inch cm inch lux	11160 1037 16668 1549 36000 3346 17.5 7" 12.3 x 12.3 4.8" x 4.8" 27144	2790 259 4167 387 9000 836 35 14" 25 x 25 9.8" x 9.8" 6786	698 65 1042 98 2250 209 70 28'' 50 x 50 20'' x 20'' 1697	310 29 463 43 1000 93 93 105 41" 74 x 74 29" x 29" 754	174 16 260 24 563 52 140 55'' 99 x 99 39'' x 39'' 424	112 10 167 16 360 34 175 69" 124 x 124 49" x 49" 271	57 38051 85 8 184 17 245 97'' 173 x 173 68'' x 68'' 138
3.5	(3400K 12.4V) DLH4 - 150W (3400K 24.4V) DLH-200D (5400K) Diameter round Size square DLH4 - 100W (3400K 12.4V)	lux footcandle lux footcandle lux footcandle cm inch cm inch lux footcandle	11160 1037 16668 1549 36000 3346 17.5 7" 12.3 x 12.3 4.8" x 4.8" 27144 2523	2790 259 4167 387 9000 836 35 14" 25 x 25 9.8" x 9.8" 6786 631	698 65 1042 98 2250 209 70 28'' 50 x 50 20'' x 20'' 1697 158	310 29 463 43 1000 93 105 41" 74 x 74 29" x 29" 754 70	174 16 260 24 563 52 140 55" 99 x 99 39" x 39" 424 39	112 10 167 16 360 34 175 69" 124 x 124 49" x 49" 271 25	57 38051 85 8 184 17 245 97'' 173 × 173 68'' × 68'' 138 13
	(3400K 12.4V) DLH4 - 150W (3400K 24.4V) DLH-200D (5400K) Diameter round Size square DLH4 - 100W (3400K 12.4V) DLH4 - 150W (3400K 24.4V) DLH4 - 00D	lux footcandle lux footcandle lux footcandle cm inch cm inch lux footcandle lux	11160 1037 16668 1549 36000 3346 17.5 7" 12.3 × 12.3 4.8" × 4.8" 27144 2523 47880	2790 259 4167 387 9000 836 35 14" 25 x 25 9.8" x 9.8" 6786 631 11970	698 65 1042 98 2250 209 70 28" 50 x 50 20" x 20" 1697 158 2993	310 29 463 43 1000 93 	174 16 260 24 563 52 140 55" 99 x 99 39" x 39" 424 39 748	112 10 167 16 360 34 175 69" 124 x 124 49" x 49" 271 25 479	57 38051 85 8 184 17 245 97'' 173 x 173 68'' x 68'' 138 13 13 244
	(3400K 12.4V) DLH4 - 150W (3400K 24.4V) DLH-200D (5400K) Diameter round Size square DLH4 - 100W (3400K 12.4V) DLH4 - 150W (3400K 24.4V)	lux footcandle lux footcandle lux footcandle cm inch cm inch lux footcandle lux footcandle	11160 1037 16668 1549 36000 3346 17.5 7" 12.3 x 12.3 4.8" x 4.8" 27144 2523 47880 4450	2790 259 4167 387 9000 836 35 14" 25 x 25 9.8" x 9.8" 6786 631 11970 1113	698 65 1042 98 2250 209 70 28'' 50 x 50 20'' x 20'' 1697 158 2993 278	310 29 463 43 1000 93 105 41" 74 x 74 29" x 29" 754 70 1330 124	174 16 260 24 563 52 140 55" 99 x 99 39" x 39" 424 39 748 70	112 10 167 360 34 175 69'' 124 x 124 49'' x 49'' 271 25 479 45	57 38051 85 8 184 17 245 97'' 173 x 173 68'' x 68'' 138 13 244 23
	(3400K 12.4V) DLH4 - 150W (3400K 24.4V) DLH-200D (5400K) Diameter round Size square DLH4 - 100W (3400K 12.4V) DLH4 - 150W (3400K 24.4V) DLH4 - 00D	Iux footcandle Iux footcandle Iux footcandle cm inch cm inch Iux footcandle Iux footcandle Iux footcandle	11160 1037 16668 1549 36000 3346 17.5 7" 12.3 x 12.3 4.8" x 4.8" 27144 2523 4.8" x 4.8" 27144 2523 47880 4450 99000 9201	2790 259 4167 387 9000 836 35 14" 25 x 25 9.8" x 9.8" 6786 631 11970 1113 24750 2300	698 65 1042 98 2250 209 70 28" 50 x 50 20" x 20" 1697 158 2993 278 6188 575	310 29 463 43 1000 93 105 41" 74 x 74 29" x 29" 754 70 1330 124 2750 256	174 16 260 24 563 52 140 55" 99 x 99 39" x 39" 424 39 748 70 1547 144	112 10 167 16 360 34 175 69'' 124 x 124 49'' x 49'' 271 25 479 45 990 92	57 38051 85 8 184 17 245 97'' 173 x 173 68'' x 68'' 138 13 244 23 505 47
	(3400K 12.4V) DLH4 - 150W (3400K 24.4V) DLH-200D (5400K) Diameter round Size square DLH4 - 100W (3400K 12.4V) DLH4 - 150W (3400K 24.4V) DLH4 - 00D	lux footcandle lux footcandle lux footcandle cm inch cm inch lux footcandle lux footcandle lux	11160 1037 16668 1549 36000 3346 17.5 7" 12.3 x 12.3 4.8" x 4.8" 27144 2523 47880 4450 99000	2790 259 4167 387 9000 836 35 14" 25 x 25 9.8" x 9.8" 6786 631 11970 1113 24750	698 65 1042 98 2250 209 70 28'' 50 x 50 20'' x 20'' 1697 158 2993 278 6188	310 29 463 43 1000 93 105 41" 74 x 74 29" x 29" 754 70 1330 124 2750	174 16 260 24 563 52 140 55" 99 x 99 39" x 39" 424 39 748 70 1547	112 10 167 360 34 175 69'' 124 x 124 49'' x 49'' 271 25 479 45 990	57 38051 85 8 184 17 245 97'' 173 x 173 68'' x 68'' 138 13 244 23 505

-94-

### Light head: Dedocool

The special qualities of extreme intensity and low heat are mainly effective at short distances.

	Lamp: 24V 250W							
	Distance	Meter	0.2	0.3	0.4	0.5		
	Distance	Feet	3'	6'	9'	15'		
dedocool	Lit Diameter	Meter	0.06	0.07	0.09	0.12		
ede		Feet	2.36'	2.76'	3.54'	4.72'		
σ	Intensity	Lux	2,390,000	1,130,000	580,000	370,000		
		Foot Candle	222,031	104,997	53,882	34,737		
	Temp	°C (°F)	59 (138)	42 (108)	35 (95)	31 (88)		

Softlights:

# DLH150S, DLH300S, DLH4X150S, DLH1000S/SPLUS, DLH200S, DLH400S

	Distance	Meter	3
	Distance	Feet	9'
SC	Lamp:	150W at 24.4V	
20	silver small	Lux	78
		Foot Candle	12.5
DLH 150S	silver med	Lux	81
		Foot Candle	7.5
SC	Lamp:	300W at 230V	3200 K
8	silver small	Lux	70
с С	ontor ontail	Foot Candle	11,2
DLH 300S	silver med	Lux	73
D	Silver meu	Foot Candle	6,7
	Lamp: 24	4V 150W at 24.4	4V 3250K
SC	silver small	Lux	310
20	Silver Sillan	Foot Candle	29
T T	silver med	Lux	290
4	silver meu	Foot Candle	27
OLH 4X150S	silver large	Lux	255
DI	silver large	Foot Candle	23
	Lamp:	1000W 230V	3200K
	- 11	Lux	330
+	silver small	Foot Candle	31
	- 11	Lux	384
ő	silver med	Foot Candle	36
8	- lle se de sete	Lux	446
Б,	silver large	Foot Candle	41
JLH 1000S/S+	e ete de m-	Lux	495
Ы	octodome	Foot Candle	46

		Meter	3
	Distance	Feet	9'
S	L	amp: 200W 550	OK
2005	silver small	Lux	245
Ñ	Silver Siliali	Foot Candle	23
DLH	silver med	Lux	191
		Foot Candle	18
	Lamp:	400W at 575W	5500K
	silver med	Lux	645
S	Silver med	Foot Candle	60
8	silver large	Lux	724
4	onton lango	Foot Candle	67
	-		
OLH 400S	octodome	Lux	810

Conversion factor:

 DLH-200S used with a 3200K lamp
 = 0.95

 DLH-400S run at 400W
 = 0.65

-95-

# DEDOLIGHT PRODUCT CODE INDEX

ACGRIDM	21	DL35-14	44	DPEYESET	52	K12M	72
ACGRIDS	21	DL50	44	DPFS	49	K12S	72
AD6010	54	DL50-14	44	DPG	50	K200-1	69
AD6013	54	DL90-14	44	DPGC	50	K200-3	69
AD6030	54	DLBAT54	41	DPGG	49	K24B	73
AD6060	54	DLBAT84-1	41	DPGH	49	K24M	73
AD6080	54	DLBAT84-13	41	DPGSET	50	K24S	73
AD8030	54	DLBAT84-2	41	DPGSET400	50	K3X400DB	64
ADAPTER	54	DLCLAMP	53	DPIR	49	K3X400DS	64
BASE H	54	DLH1000S	20	DPL185M	48	K3X650B	63
BASE L	54	DLH1000SPLUS	21	DPL60M	48	K3X650S	63
BIGPACK1	42	DLH1X150	35	DPL85M	48	K400DB	62
BIGPACK2	42	DLH1X300	37	DPLS	45	K400DS	62
CLAMP1	53	DLH200D	31	DPLZ120M	48	K436	63
CLAMPC COOLH	54 55	DLH200S DLH4	31 34	DPLZ150M DPOW3	48 39	KA1B	75 75
COOLSET	55 67	DLH4 DLH400D	34 18	DPOWS DPOW4X	39 37	KA1M KA1S	75
COOLISET COOLT3	55	DLH400D DLH400S	19	DPSH	49	KA24-4B	77
DBD	45	DLH436	25	DPX	48	KA24-4D	77
DBD2	45	DLH4X150S	36	DSBOCT	19	KA24B	76
DBD400	26	DLH650	24	DSBSM	21	KA24M	76
DBD8	45	DLH650PO	24	DSBSS	21	KA24S	76
DCAR3	39	DLHAND	54	DSBSXS	21	KAC24B	74
DCBAT	56	DLHM4-300	34	DSBWM	21	KAC24M	74
DCDP400	58	DLOBA2	43	DSBWS	21	KAC24S	74
DCF	47	DLS400	26	DSC1	58	KBAT5	87
DCHD	56	DLSA	53	DSC1/2	45	KBAT8	87
DCHD200-1	57	DLSPLIT	42	DSC1-200	59	KDP400KFS	66
DCHD200-3	57	DLSR1	88	DSC2	58	KDP400KU	66
DCHD3X4	57	DLSR2	88	DSC2-200	59	KOB54	87
DCHD3X6	57	DLSR8	88	DSC400	59	KOB84	87
DCHD400	57	DLSWI1000	26	DSCD	45	KPAR	67
DCHDKA1	56	DLSWI300	32	DSCD1/2-400	26	KPAR-1	67
DCHDM4	56	DLTFH	47	DSCF	45	KX	78
DCHDX	56	DLUMT	53	DSCFD400	26	MA0125	54
DCPAR	58	DP1 DP10	49 49	DSCFS400	26	NOGA MAXI	54 54
DDCF DDCF400	47 26	DP10 DP2	49 51	DSCG DSCG400	45 26	NOGA MINI NOGA STD.	54 54
DEB200BAT	32	DP20	51	DSCG400P	26	RE1	89
DEB200BATAB	32	DP3	51	DSCGP	45	RE2	89
DEB200BATPAG	32	DP30	51	DSCK	45	RE3	89
DEB200D	32	DP400100	29	DSCK400	26	RE4	89
DEB400D	18	DP400185	29	DSCLIP	88	S1B	82
DEB400H	26	DP400230	29	DSCM	59	S1M	82
DEDOPAR	22	DP4002GR	29	DSCOCT	59	S1S	82
DEXTCHG	42	DP4002GR+	29	DSCP	45	S200-2	70
DFCOL2	47	DP400CON	28	DSCP400	26	S200-2M	70
DFGW30	47	DP400EYE	29	DSCS1/2-400	26	S200-3	70
DFH	45	DP400FH	29	DSCXLW	58	S2B	83
DFH400 DFSW30	26 47	DP400FS DP400FSF	29 29	DSOCTD	65 65	S2M S2S	83 83
DFSW30 DFT30	47	DP400FSF DP400G	29 29	DSOCTDT DSOCTT	65 65	S2S S3B	83 84
DGB	47	DP400G DP400GC	29 29	DST	53	S3M	84
DGCOL	46	DP400GG	29	DST400	26	S3S	84
DGMB	46	DP400GGH	29	DST400S	26	S4	84
DGMD	46	DP400GH	29	DSTFX	53	S400D	62
DGND	46	DP400IR	29	DSTX	53	S5B	86
DGRADF03	45	DP400KFS	28	DT12-4	38	S5M	86
DGRADF06	45	DP400KU	28	DT12DC	43	SM12	80
DGRADF09	45	DP400LFS	28	DT24-1	40	SM24-1	80
DGRADF400	26	DP400LH	29	DT24-3	39	SM24-300	80
DGW	46	DP400SH	29	DT36-1	25	SM24P	81
DH2	53	DP400SHA	29	DT4X150	36	STUD L	54
DHF	49	DP400U	28	DTCF	47	STUD S	54
DIMTA3	40	DPAR	23	DTCF400	26	STUD T	54
DL100	44	DPAR-O	23	DTSH	54	STUD V	54
DL100-24	44	DPARBD	23	DV6B	53	SUPERMAX	78
DL150	44	DPARD1/2/3	23	DWS	53		
DL20 DL20-14	44 44	DPAR-S DPEYEP	23 52	DXBAT4-3 K12B	39 72		
0120-14	44		52	NIZU	12		

-96-

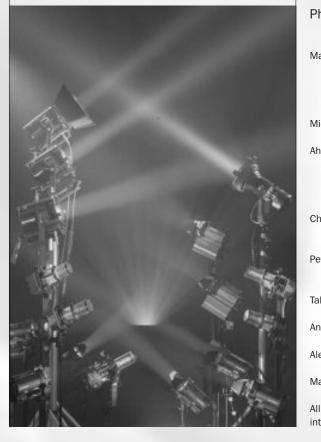
### CREDITS

We thank all of the creative professionals who push Dedolight technology to the limit every day on locations around the world. Without their support and encouragement we wouldn't be here today.

We accept their challenges in designing and producing the finest precision lighting instruments in the world.

Dedolight

....dedicated to the art of lighting.



#### Photo credits

Marek Czarnecki	Front page title Page 9, left column Page 17 Page 27 top
Michel Escourbiac	Page 8, bottom right
Ahmed Ertug	Page 9, right column Spiritual Journey: Sacred Art from the Museé Guimet www.ertug-kocabiyik.com
Chris Parks	Peter Park's portrait, page 8 www.imagequestmarine.com
Peter Parks	Page 10, right column bottom www.imagequestmarine.com
Taly Noy	Page 10, left column
Angel Penchev	Page 10, top right column
Alex Bercovitch	Page 27, bottom
Marco Erdmann	Page 29

All other photographs by Davor Marinkovic and the team of interns at Dedo Weigert Film GmbH

-97-

# DEDICATED TO THE ART OF LIGHTING

### PRECISION

Dedo Weigert Film GmbH Phone: +49 (0)89 356 16 01 Fax: +49 (0)89 356 60 86 Karl-Weinmair-Straße 10 80807 Munich www.dedoweigertfilm.de info@dedoweigertfilm.de



DEDOTEC USA, INC. Phone: 1 (973) 857 8118 Fax: 1 (973) 857 3756 216 Little Falls Road Cedar Grove, NJ 07009 www.dedolight.com E-mail: info@dedolight.com

LIGHTING INSTRUMENTS

